

COMPANY INFORMATION

Board of Directors

B.K. Parekh

(Chairman)

S.K. Parekh

(Vice Chairman)

M.B. Parekh

(Managing Director)

N.K. Parekh

(Joint Managing Director)

H.K. Parekh

R.M. Gandhi

N.J. Jhaveri

Bansi S. Mehta

Ranjan Kapur

Yash Mahajan

A.B. Parekh

(Whole-Time Director)

Santosh Kumar

(Whole-Time Director)

S.T. Dave

(Whole-Time Director)

Sr. Vice President & Secretary

P.C. Patel

Solicitors & Advocates

Wadia Ghandy & Co.

Auditors

Haribhakti & Co.

Bankers

Indian Overseas Bank Corporation Bank HDFC Bank

Corporate Office

Ramkrishna Mandir Road Off Mathuradas Vasanji Road Andheri (E), Mumbai 400 059

Registered Office

7th Floor, Regent Chambers Jamnalal Bajaj Marg 208, Nariman Point Mumbai 400 021

Registrar & Transfer Agent

Tata Share Registry Limited Army & Navy Building 148, Mahatma Gandhi Road Fort, Mumbai 400 001

CONTENTS

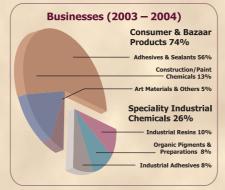
Management Dis	cussion
and Analysis	
Financial Charts	
5 Years' Financial	l Performance
Economic Value	Added (EVA)
Directors' Report	t
Auditors' Report	10
Balance Sheet	18
Profit & Loss Acc	count 19
Schedules	20
Cash Flow Stater	ment 32
Statement Pursua	ant
Corporate Gover	rnance Report40
Auditors' Certific	cate on Corporate
	43
Information for S	Shareholders 4
Consolidated Fin	ancial Statements 4
Fevicol Company	y Ltd.
-Subsidiary's Acc	count 54



idilite has achieved 14.1% growth in gross sales and 3.5% growth in net profit for the year 2003-04. A significant increase in raw material prices affected the margins for most part of the year.

Segment-wise Performance

Branded consumer and bazaar products contributed 74% to the total sales of the Company and the sales value of these products grew by 16.2% during the year. Adhesives and



sealants, which contributed 56% to the total sales of the Company, grew by over 16.8% during the year under review.

Speciality industrial chemicals contributed 26% to the total sales of the Company and grew by 11.5% during the year.

New Products

Several new products were launched under the "Fevicol" and "Dr. Fixit" brands during the year under review.

A new range of adhesives and sealants for "Do-it-Yourself" (DIY) use for the export market was launched during the year.

The "Fevicryl Hobby Ideas" range continued to grow with the introduction of new products like "Silk Colours" and "Mould and Paint Kits".

Advertising

The company continues to win recognition for its advertising, created by Ogilvy & Mather. At the prestigious ABBY 2004 Awards, Fevicol won the Special Gold for the Best Continuing Campaign. The Fevicol "Pretender" TV Commercial won an ABBY Silver in the Homes/Decor/Leisure category.







Brand Ranking

The Company's brand building efforts have continued to yield good results, with "Fevicol" being placed amongst the most



The Economic Times: 17th December 2003


trusted brands in the country. In the survey report for the "Most Trusted Brands" that was published in Brand Equity section of The Economic Times dated 17th December 2003, the "Fevicol" brand was rated 27th in the country, ahead of several well-known brands.

International Business

The Company's exports grew by 22.7% from Rs. 3476 lac to Rs. 4267 lac for the period under review.

Several initiatives have been taken in the last few years to increase the exports consumer and bazaar products. products New have been introduced especially for exports and entry has been made into new markets.

As a result of these initiatives, exports



of consumer & bazaar products grew by 108% to Rs. 1389 lac



Some of the DIY products developed specifically for exports

Sales Promotion

Our magazines, books and CDs on art and craft are universally popular with craftsmen and household consumers.
Under the "Fevicryl Hobby Ideas" brand, several new publications – "The Art of Making Designer Candles", "Fevicryl Book of



Designs" and "New Feviart Wedding Special" – were launched to promote Fevicryl hobby products.

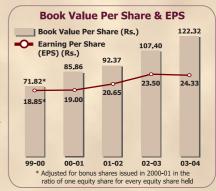
The Fevicol Furniture Book was first printed 14 years ago. In this period, its appeal has grown steadily, and the 19th volume in the series was printed during the year under review.

Building Blocks, a new quarterly magazine from our Construction Chemicals Division, targeted at architects, interior designers and contractors, was launched during the year under review.



Shareholder Value

The Net Worth of the Company has grown from Rs. 18128 lac in 1999-2000 to Rs. 30873 lac at the end of 2003-2004, giving a CAGR of 14.2%.



Based on the criterion

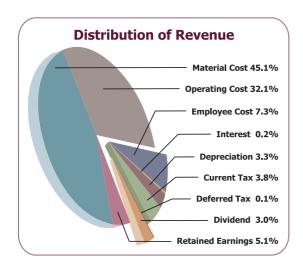
of market capitalisation, the Company was ranked 169th amongst India's top 500 listed companies, including those in the private and public sectors (ET 500, published by The Economic Times in May, 2004).

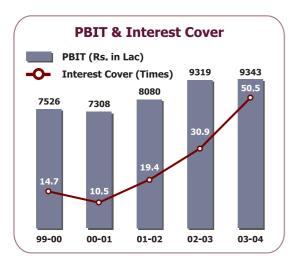
Other Matters

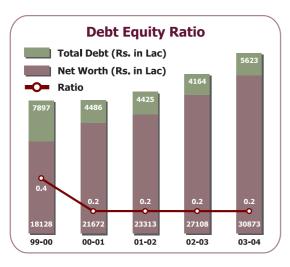
The following matters are elaborated in the Directors' Report:

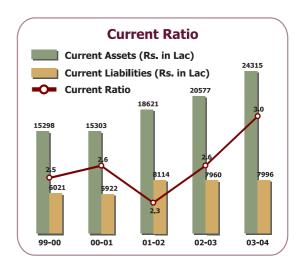
- Financial Performance
- Industry Structure and Development
- Outlook on Opportunities, Threats, Risks and Concerns
- Risk and Internal Adequacy
- Human Resources

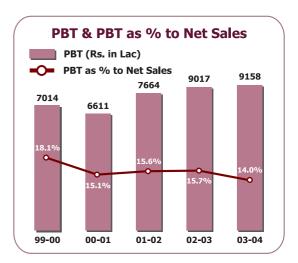


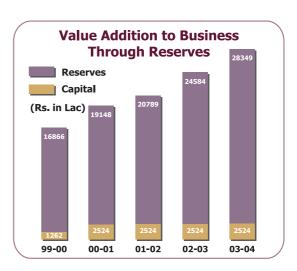














Rupees in Lac

						Rupees in Lac
Highlights	1999-00	2000-01	2001-02	2002-03	2003-04	CAGR %
Operating Results						
Sales and Other Income	47063	52690	57718	66784	76474	12.90
Manufacturing and Other Expenses	38375 [®]	43731	47741	55212	64581\$	13.90
Operating Profit	8688	8959	9977	11572	11893	8.17
Interest	512	697	416	302	185	-22.47
Depreciation	1162	1651	1897	2253	2550	21.71
Profit before Tax	7014	6611	7664	9017	9158	6.90
Current Tax	2257	1815	1650	2950	2940	6.83
Deferred Tax	-	-	802	136	78	-
Profit after Tax	4757	4796	5212#	5931	6140	6.59
Dividend on Equity Shares	1134*	1252*	1767	2136*	2278*	19.05
Retained Earning	3623	3544	3445	3795	3862	1.61
Financial Position						
Capital	1262	2524	2524	2524	2524	18.92
Reserves (Less Revaluation Reserve & Misc. Expenditure)	16866	19148	20789	24584	28349	13.86
Net Worth	18128	21672	23313	27108	30873	14.24
Borrowings	7897	4486	4425	4164	5623	-8.14
Deferred Tax Liability (Net)	-	-	2795	2931	3009	-
Funds Employed	26025	26158	30533	34203	39505	11.00
Fixed Assets (Excluding Revalued Assets & Depreciation thereon)						
Gross Block	20222	22549	27719	31324	35408	15.03
Depreciation	5767	7366	9203	11217	13722	24.20
Net Block	14455	15183	18516	20107	21686	10.67
Investments	2293	1594	1510	1479	1500	-10.07
Net Current Assets	9277	9381	10507	12617	16319	15.17
Total Assets	26025	26158	30533	34203	39505	11.00

[@] Includes VRS Payment of Rs. 132 lac \$ Includes VRS Payment of Rs. 24 lac

[#] Excluding prior year Tax provision written back Rs. 189 lac * Includes Tax on Dividend



Rupees in Lac

					Kupees in Luc
Highlights	1999-00	2000-01	2001-02	2002-03	2003-04
Funds Flow					
Sources					
Internal Generation	5919	6447	8100	8320	8768
Increase in Capital and Reserve (Net) on Amalgamation	1226	-	-	-	-
Increase in Loans	2514	-	-	-	1459
Decrease in Investment	-	699	69	30	-
Total	9659	7146	8169	8350	10227
Applications					
Repayment of Loans	-	3411	85	185	-
Capital Expenditure (Net)	5682 [®]	2379	5230 ^{\$}	3844#	4130
Investments	412	-	-	-	21
Dividend	1135	1252	1767	2136	2278
Increase in Working Capital	2430	104	1087	2185	3701
Increase in Miscellaneous Expenditure	-	-	-	-	97
Total	9659	7146	8169	8350	10227
Ratios					
Return on Average Net Worth % (RONW) (PAT divided by Average Net Worth)	30.1	24.1	23.2	23.5	21.2
Return on Average Capital Employed % (ROCE) (PBIT divided by Average Funds Employed*)	33.5	28.0	30.0	31.6	27.6
Long Term Debt / Cash Flow	0.4	0.1	0.1	0.3	0.2
Gross Gearing % (Debt as a percentage of Debt plus Equity)	30.3	17.1	16.0	13.3	15.4
Current Ratio (Current Assets divided by Current Liabilities)	2.5	2.6	2.3	2.6	3.0
Assets Turnover (times) (Gross Sales divided by Total Assets)	1.8	2.0	1.9	1.9	1.9

[@] Includes Cost of Brands Acquired Rs. 3656 lac

^{\$} Includes Cost of Brand Acquired Rs. 873 lac

[#] Includes Cost of Brands Acquired Rs. 908 lac

^{*} Excluding Deferred Tax Liability (Net)



Computation of EVA

EVA = Net operating profit after tax (NOPAT) – Weighted average cost of capital employed.

NOPAT = Net profit after tax + post tax interest cost at actuals.

Weighted average cost of capital employed = (Cost of equity x average shareholder funds) + (cost of debt x average debt).

Cost of equity = Risk free return equivalent to yield on long term Government of India (GOI) securities (taken @ 5.2%) + market risk premium (assumed @ 7.5%) x beta variant for the Company (taken at 0.8) where the beta is a relative measure of risk associated with the Company's shares as against the stock market as a whole.

Cost of debt = Effective interest applicable to Pidilite based on an appropriate mix of short, medium and long term debt, net of taxes (taken at 3% above the risk free return on long dated securities issued by the Government of India).

Economic Value Added Analysis						
Item	1999-00	2000-01	2001-02	2002-03	2003-04	
Cost of Capital						
1. Risk Free Return on Long Dated GOI Securities	11.0%	10.3%	9.0%	6.3%	5.2%	
2. Cost of Equity	18.5%	17.3%	15.8%	12.3%	11.2%	
3. Cost of Debt (Post Tax)	8.0%	7.4%	7.1%	5.9%	5.3%	
4. Effective Weighted Average Cost of Capital	15.4%	15.0%	14.4%	11.4%	10.3%	
Economic Value Added (Rupees in Lac)						
5. Average Debt	6640	6192	4456	4295	4894	
6. Average Equity (Shareholder Funds)	15808	19900	22492	25210	28990	
7. Average Capital Employed (Debt + Equity)	22448	26092	26948	29505	33884	
8. Profit After Tax (as per P&L account)	4757	4796	5212	5931	6140	
9. Interest (as per P&L account, net of Income Tax)	315	421	268	191	118	
10. Net Operating Profit After Tax (NOPAT)	5072	5217	5480	6122	6258	
11. Weighted Average Cost of Capital (4 x 7)	3457	3914	3881	3364	3490	
12. Economic Value Added (10 - 11)	1615	1303	1599	2758	2768	
13. EVA as a % of Average Capital Employed (12,7)	7.19%	4.99%	5.93%	9.35%	8.17%	

Notes:

- 1. Deferred Tax Reserve of earlier years have been reclassified as Deferred Tax Liability (Net).
- 2. Figures for the year 2002-03 have been regrouped wherever necessary.
- 3. Effects have been given in Financial Charts, 5 years' Financial Perfromance, Funds Flow, Ratios and EVA for Note Nos. 1 & 2 above.



To The Members

Your Directors have pleasure in presenting their Thirty Fifth Annual Report together with Audited Statements of Accounts for the year ended 31st March, 2004.

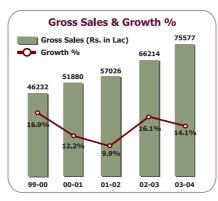
Financial Results

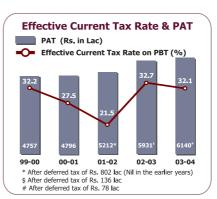
	(R 2003-04	Rupees in Lac) 2002-03
Gross turnover	75577	66214
Turnover, net of excise	65383	57430
Profit before tax	9158	9017
Current year's Tax	2940	2950
Profit after Current year's Tax	6218	6067
Deferred Tax	78	136
Profit after Current and deferred tax	6140	5931
Profit brought forward	2181	1786
Profit available for appropriation	8321	7717
Appropriations:		
Proposed Dividend on Equity Shares	2019	1893
Tax on Dividend	259	243
Transfer to General Reserve	3400	3400
Total	5678	5536
Balance carried to Balance Sheet	2643	2181
	8321	7717

Financial Performance

The gross turnover for the year increased by 14.1% as compared to last year.

The Operating Profit for the year (before VRS payment of Rs. 24 lac) at Rs. 11917 lac grew by 3% and Net Profit at Rs. 6140 lac grew by 3.5% as compared to last year. There was pressure on margins due to





increase in cost of raw materials over the previous year.

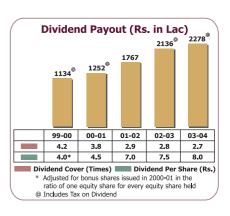
Income Tax for the current year is slightly lower at Rs.2940 lac as against Rs.2950 lac in the previous year.

Interest outgo for the current year has decreased by over Rs.117 lac.

The Credit Rating Information Services of India Ltd. (CRISIL) has re-affirmed the "P1+" rating to the Commercial Paper Programme of the Company for Rs.55 crore.

Dividend

The Directors recommend the payment of a dividend of Rs.8.00 (previous year Rs.7.50) per Equity Share amounting to Rs.20,19,20,000



(previous year - Rs.18,93,00,000) out of the current year's profit on 2,52,40,000 Equity Shares. The dividend for the current year will be free of tax in the hands of Shareholders. The dividend payout amount has grown at a CAGR of 19.1% during the last 5

years.

Capital Expenditure

The Company incurred capital expenditure of about Rs. 4162 lac during the year on modernisation/expansion of manufacturing facilities and offices, purchase of computers, etc.



During the year, the Company acquired factory land, buildings, plant & machinery, etc. for manufacture of Adhesives/Resins from M/s. Kalva Marketing and Services Ltd., an associate, at Taloja, Dist. Raigad at an aggregate cost of about Rs. 507 lac.

New Units in Himachal Pradesh

The Company is setting up new units in Himachal Pradesh for manufacture of Polyvinyl Acetate based Adhesives, Synthetic Rubber based Adhesives, Cyanoacrylate Adhesives and Lime Binders at an estimated project cost of Rs. 55 crore, which will be mostly funded from internal accruals. The production from these units is expected to cater to the growing demand for the products of the Company. The implementation will be in various phases spanning a period of about 3 years.

Current Year Outlook

Barring unforeseen circumstances, the Company expects to perform well during the current year.

Subsidiary

Fevicol Company Ltd. is a 100% subsidiary of the Company and its Annual Report and Accounts are attached herewith. A statement pursuant to Section 212 of the Companies Act, 1956 relating to Company's Subsidiary is attached hereto.

Consolidated Accounts

In accordance with the requirements of Accounting Standards, AS 21 read with AS 23 issued by the Institute of Chartered Accountants of India, the consolidated Accounts of the Company & its subsidiary are annexed to this Annual Report.

Directors

The Board has proposed to re-appoint Shri Santosh Kumar as a

Whole-Time Director of the Company for a further period of 1 year with effect from 1st September, 2004.

In accordance with the Articles of Association of the Company, Shri Bansi S. Mehta, Shri Ranjan Kapur, Shri Yash Mahajan and Shri H.K. Parekh, Directors of the Company, retire by rotation and being eligible, offer themselves for re-appointment.

Directors' Responsibility Statement

Your Directors confirm:

- (i) that in the preparation of the annual accounts, the applicable accounting standards have been followed;
- (ii) that the Directors have selected such accounting policies and applied them consistently and made judgements and estimates that are reasonable and prudent so as to give a true and fair view of the state of affairs of the Company at the end of the financial year ended 31st March, 2004 and of the profit of the Company for that year;
- (iii) that the Directors have taken proper and sufficient care for the maintenance of adequate accounting records in accordance with the provisions of the Companies Act, 1956 for safeguarding the assets of the Company and for preventing and detecting fraud and other irregularities; and
- (iv) that the Directors have prepared the annual accounts on a going concern basis.

Corporate Governance

Reports on Corporate Governance and Management Discussion and Analysis in accordance with the Clause 49 of the Listing Agreements with Stock Exchanges along with a certificate from the Auditors of the Company are given separately in this Annual Report.



Auditors

Members are requested to re-appoint M/s. Haribhakti & Co., Chartered Accountants as Auditors of the Company and also for its branches/depots/C&F depots for the current year and to fix their remuneration.

Cost Auditor

The Company has received the approval of the Central Government for appointment of M/s. V.J. Talati & Co. as Cost Auditor to conduct cost audit for the financial year 2004-2005.

Conservation of Energy, Technology Absorption, etc

The particulars under Section 217(1)(e) of the Companies Act, 1956 read with the Companies (Disclosure of Particulars in the Report of the Board of Directors) Rules, 1988 are attached to this Report as Annexure I.

Industry Structure and Development

There is no significant change in the industry structure compared to last year.

The Company operates in 2 major business segments viz. branded consumer and bazaar products and industrial speciality chemicals. In the branded consumer and bazaar products segment, the Company's products include Adhesives, Sealants, Art Materials, and Construction and Paint Chemicals. These products are used by carpenters, painters, plumbers, mechanics, households, students, offices, etc.

In the industrial speciality chemicals business, the Company's products include Industrial Adhesives, Synthetic Resins, Organic Pigments, Pigment Preparations, Surfactants, etc. which are consumed by various industries like packaging, textile, paint, printing ink, paper, leather, etc.

In each of these business lines, there are a few medium to large size companies with national presence and a large number of small size companies that are active regionally. In most product segments, the share of imports is less than 10% of domestic volumes.

Outlook on Opportunities, Threats, Risks and Concerns

Overall outlook remains unchanged compared to last year.

As stated in last year's report, the Company continues to focus on introduction of new products, building brands and putting a higher emphasis on overseas markets to enhance business opportunities.

The Company faces the normal threats, risks and concerns which are associated with competition from local and overseas manufacturers and slow growth rates in some areas of the businesses in which the Company operates.

Risk and Internal Adequacy

The Company has adequate internal control procedures commensurate with its size and nature of business.

The Company has appointed Internal Auditors who audit the adequacy and effectiveness of internal controls laid down by the management and suggest improvements.

The Audit Committee of the Board of Directors periodically reviews the audit plans, internal audit reports, adequacy of internal controls and risk management.

Human Resources

The Company continues to place significant importance on its human resources and enjoys cordial relations at all levels.

Various initiatives for employee involvement, like Total Quality Management and Small Group Activities continued.



During the year several efficiency improvement initiatives were undertaken, such as Total Productive Maintenance at the Company's factories at Vapi/Mahad, New Product Development System and a unique Action Tracking System to track Key Initiatives and Customer Feedback.

The total number of employees as on 31st March, 2004 was 2245.

A statement of particulars pursuant to Section 217(2A) of the Companies Act, 1956 read with the Companies (Particulars of Employees) Rules, 1975, forms part of this report as Annexure II. As per the provisions of Section 219(1)(b)(iv) of the Companies Act, 1956, the Report together with Accounts is being sent to the Shareholders of the Company, excluding the statement of particulars of employees under Section 217(2A) of the Act. Members desiring to have a copy of the same may write to the Company Secretary at the Registered Office of the Company and they will be provided with the same upon such a request.

Appreciation

The Directors place on record their appreciation of the efficient services rendered by the employees of the Company at all levels.

FOR AND ON BEHALF OF THE BOARD

B.K. PAREKH

Mumbai CHAIRMAN

Date: 15th June, 2004



ANNEXURE I TO THE REPORT OF THE DIRECTORS

Statement containing particulars pursuant to the Companies (Disclosure of particulars in the Report of the Board of Directors) Rules, 1988 forming part of the report of the Directors.

A] CONSERVATION OF ENERGY

- a) Energy Conservation Measures taken
 - 1. Optimisation of process parameters and redefining the process flow/sequence.
 - 2. Incorporation of efficient process and utility equipment.
 - 3. Extended usage of instrumentation in utilities.
 - 4. Use of alternative fuel.
- Additional Investments and Proposals, if any, being implemented for reduction of Consumption of Energy Continuing energy conservation measures on above lines.
- c) Impact of measures of (a) and (b) above for reduction of energy consumption and consequent impact on the cost of production of goods 1.00 lacs kWh of electricity and 25 kl of fuel oil are expected to be saved annually by above measures.
- d) Total energy consumption and energy consumption per unit of production $\mbox{\sc As per Form A}$

FORM A

DISCLOSURE OF PARTICULARS WITH RESPECT TO CONSERVATION OF ENERGY

A. Power and Fuel consumption

		Year ended 31.3.2004	Year ended 31.3.2003
1. Electricity			
a) Units Purchased	′000 kWh	96,86	94,72
Total Amount	Rs. '000	4,68,68	4,64,66
Rate/Unit (Average)	Rs.	4.84	4.91
b) Own Generation			
Through diesel Generator			
Units	′000 kWh	2,00	2,12
Units per litre of diesel oil	kWh	2.41	2.46
Cost/Unit	Rs./kWh	9.17	8.40
2. Coal		N.A.	N.A.
3. Furnace Oil			
Quantity	kl	30,78	28,72
Total Amount	Rs. '000	3,61,54	3,06,59
Average Rate	Rs. '000/kl	11.75	10.67
4. Other/Internal Generation			
Units – Wind mill	′000 kWh	6,82	6,90
Total Amount	Rs. '000	30,97	26,98
Rate/Unit (Average)	Rs.	4.54	3.91

N.B.

71.92 lac kWh (73.96 lac kWh) units generated amounting to Rs. 170.23 lac (Rs. 174.07 lac) at Satara and Sangli wind mill projects are shown as "Other Income" in the Current Year.

B. Consumption per unit of production

It is not feasible to furnish information in respect of consumption per unit of production.



B] TECHNOLOGY ABSORPTION

e) Efforts made in technology absorption

As per Form B

FORM B

DISCLOSURE OF PARTICULARS WITH RESPECT TO TECHNOLOGY ABSORPTION

RESEARCH & DEVELOPMENT (R&D)

1. Specific areas in which R&D is carried out by the Company

R&D programmes are carried out towards development of new products, improvement of the existing products and processes falling under the category of Synthetic Resins, Adhesives, Sealants, Pigments and Pigment Dispersions, Intermediates, Surfactants, Art Materials, Coatings, Fabric Care Products, Construction Chemicals, Maintenance Chemicals, Emulsion Polymerization etc.

2. Benefits derived as a result of the above R&D

Increase in sales due to product improvements and introduction of new products, reduction in cost due to process improvements.

3. Future Plan of Action

Future R&D efforts will continue along similar lines as at present including process safety enhancement.

4. Expenditure on R&D

	Year ended 31.3.2004 (Rs. in lac)	Year ended 31.3.2003 (Rs. in lac)
i) Capital	11.75	10.11
ii) Recurring	3,40.54	2,66.97
Total	3,52.29	2,77.08
iii) Total R&D Expenditure as a percentage of total turnover	0.46	0.42

5. Technology Absorption, Adaptation and Innovation

- i) Technologies, Processes developed by our R&D Department are being continuously absorbed and adopted on a commercial scale.
- ii) Benefits derived as a result of the above efforts:
 Improvement in products and processes and introduction of new products.
- iii) Information regarding Technology imported during the last $5\,\mathrm{years}$:

a) Technology imported : NIL

b) Year of importc) Has technology been fully absorbedd: Not Applicablee) Not Applicable

d) If not fully absorbed, areas where

this has not taken place, reasons : Not Applicable

thereof and future plans of action



C] FOREIGN EXCHANGE EARNING & OUTGO

f) Activities relating to exports, initiatives taken to increase exports, development of new export markets for products and services and export plans.

Export earnings during 2003-2004 have shown an increase of Rs. 377 lac over 2002-2003.

We have participated in international exhibitions in U.S.A, Germany and Dubai to enhance export of our products.

g) Total foreign exchange used and earned

	Year ended 31.3.2004 (Rs. in lac)	Year ended 31.3.2003 (Rs. in lac)
Foreign exchange earned	40,88	37,11
Foreign exchange used *	99,25	69,54

^{*} Out of the above, exchange used for import of materials which are either not manufactured in India and/or not easily available in India amounted to Rs. 85,08 lac for the year ended 31.3.2004 (Previous year Rs. 59,36 lac).



AUDITORS' REPORT

To,

The Members of PIDILITE INDUSTRIES LIMITED

We have audited the attached Balance Sheet of **Pidilite Industries Limited** as at 31st March, 2004 and the Profit and Loss Account and also Cash Flow statement for the year ended on that date annexed thereto. These financial statements are the responsibility of the Company's management. Our responsibility is to express an opinion on these financial statements based on our audit.

We conducted our audit in accordance with auditing standards generally accepted in India. Those standards require that we plan and perform the audit to obtain reasonable assurance about whether the financial statements are free of material misstatements. An audit includes examining, on a test basis, evidence supporting the amounts and disclosures in the financial statements. An audit also includes assessing the accounting principles used and significant estimates made by the Management, as well as evaluating the overall financial statement presentation. We believe that our audit provides a reasonable basis for our opinion.

- I Our report as required by the Companies (Auditor's Report) Order, 2003 and based on appropriate tests of available books and records and the information and explanations given to us by the Management, is set out in the Annexure.
- II Further to our comments in the Annexure referred to above, we report that:
 - We have obtained all the information and explanations, which to the best of our knowledge and belief were necessary for the purpose of our audit;
 - b) In our opinion, proper books of account, as required by Law, have been kept by the Company so far as appears from our examination of those books;
 - c) The Balance Sheet, Profit and Loss Account and cash flow statement dealt with by this report are in agreement with the books of account;
 - d) In our opinion, the Balance Sheet and Profit and Loss Account dealt with by this report comply with the Accounting Standards referred to in sub-section (3C) of section 211 of the Companies Act, 1956;
 - e) On the basis of written representations received from the directors and taken on record by the Board of Directors, we report that none of the directors is, prima facie, disqualified as on 31st March, 2004 from being appointed as a director in terms of clause (g) of sub-section (1) of section 274 of the Companies Act, 1956;
 - f) In our opinion and to the best of our information and according to the explanations given to us, the said accounts, read together with notes thereon, give the information required by the Companies Act, 1956, in the manner so required and give a true and fair view in conformity with the accounting principles generally accepted in India:
 - i. in the case of the Balance Sheet, of the state of affairs of the Company as at 31st March, 2004
 - ii. in the case of the Profit and Loss Account, of the profit for the year ended on that date and
 - iii. in the case of cash flow statement, of the cash flows for the year ended on that date.

For HARIBHAKTI & CO
Chartered Accountants
CHETAN DESAI
Partner
Membership No. 17000

Mumbai Date: 22nd May

Date: 22nd May, 2004

ANNEXURE TO AUDITORS' REPORT

(REFERRED TO IN PARAGRAPH (1) THEREOF)

Fixed Assets:

- 1. The Company has maintained proper records showing full particulars including quantitative details and situation of fixed assets.
- 2. We are informed that certain assets have been physically verified by the Management at reasonable intervals, which in our opinion, is reasonable having regard to the size of the Company and nature of its assets. We are informed that no material discrepancies were noticed on such verification.
- 3. During the year, the Company has not disposed off a major part of the plant and machinery.

Inventory:

- 4. We are informed that the stocks of finished goods, traded goods, raw materials, packing materials and stores & spares have been physically verified during the year by the Management. In our opinion, the frequency of verification is reasonable.
- The procedures for physical verification of inventories followed by management are reasonable and adequate in relation to the size of the Company and the nature of its business.
- 6. On the basis of our examination of the records of the Company, we are of the opinion that the Company is maintaining proper records of inventory. The discrepancies noticed on verification between the physical stock and book records were not material.

Related party transactions:

- 7. The Company has not taken loans or advances in the nature of loans from companies, firms or other parties listed in the register maintained under Section 301 of the Companies Act, 1956. The Company has given interest free loan of Rs.64.10 lacs to a company listed under Section 301 of the Companies Act, 1956.
- 8. The other terms and conditions of loan given by the Company are, prima facie, not prejudicial to the interest of the Company. There is no stipulation with respect to repayment of principal amount.



- 9. In our opinion and according to the information and explanations given to us, the transactions for purchase and sale of goods, materials and services made in pursuance of contracts or arrangements that need to be entered in the register maintained under section 301 of the Companies Act, 1956 have been so entered.
- 10. The above transactions are made at prices which are reasonable having regard to the prevailing market prices at the relevant time.
- 11. The Company has given guarantee for loan taken by a company under section 301 of the Companies Act, 1956 from bank and the terms and conditions of which are, prima facie, not prejudicial to the interest of the Company.
- 12. The Company has not made any preferential allotment of shares to the parties and companies covered in the register maintained under section 301 of the Companies Act, 1956 during the year.

Internal Controls:

- 13. In our opinion and according to the information and explanations given to us, there are adequate internal control procedures commensurate with the size of the Company and the nature of its business for the purchase of stores, raw materials including components, plant and machinery, equipment and other assets and for sale of goods. During the course of audit, no major weakness has been noticed in the internal controls.
- 14. The function of internal audit, as explained, is being carried out by outside professionals, which in our opinion, is commensurate with size of the Company and nature of its business.

Deposits:

15. The Company has not accepted any deposits from the public, to which the provisions of section 58A and section 58AA of the Companies Act, 1956 and the rules framed thereunder apply.

Taxation:

- 16. The Company has been generally regular in depositing undisputed statutory dues including Provident Fund, ESIC dues, Investor Education and Protection Fund, Income Tax, Sales Tax, Wealth Tax, Excise Duty and other statutory dues applicable to it.
- 17. According to the information and explanations given to us, there were no dues of Income Tax, Customs Duty, Wealth Tax, Excise Duty and Sales Tax that have not been deposited on account of any dispute except the following:

	Name of the statute	(Rs in lacs)	Forum where dispute is pending
(i)	Sales Tax Act		
	Maharashtra	119.83	Deputy Commisioner Of Sales Tax
	Andhra Pradesh	2.59	Deputy Commissioner of Sales Tax
	Assam	5.68	Deputy Commissioner of Sales Tax
	West Bengal	16.59	Deputy Commissioner of Sales Tax
	Orissa	0.97	Deputy Commisioner Of Sales Tax
	Bihar	2.48	Deputy Commisioner Of Sales Tax
	Uttarpradesh	1.04	Deputy Commissioner Of UP Sales Tax
	Uttarpradesh	2.00	Sales Tax Tribunal
(ii)	Excise Duty	90.29	CEGAT

Miscellaneous:

- 18. We are informed that the Central Government has prescribed the maintenance of cost records by the Company under section 209(1)(d) of the Companies Act, 1956 in regard to production of Synthetic Resins. We are of the opinion that, prima facie, the prescribed accounts and records have been made and maintained. However, we have not made detailed examination of the records with a view to determine whether they are accurate and complete.
- 19. The Company has neither accumulated losses as at 31st March, 2004 nor it has incurred any cash losses during the financial year covered by our audit and the immediately preceding financial year.
- 20. Based on our audit procedures and on the information and explanations given by the Management, we are of the opinion that the Company has not defaulted in repayment of dues to a financial institution, bank or debenture holders.
- 21. Based on our examination of documents and records, we are of the opinion that the Company has not granted loans and advances on the basis of security by way of pledge of shares, debentures and other securities.
- 22. The Company has not dealt or traded in shares, securities, debentures, or other investments during the year.
- 23. Based on our examination of the Balance Sheet of the Company as at March 31st 2004 on an overall basis and as per the information and explanations given to us, we find that the funds raised on short term basis were not utilized for long term purpose. However, funds amounting to Rs.3245.03 lacs raised on long term basis were utilized for short term purpose.
- 24. During the period covered by our audit report, the Company has not issued any debentures for which security needs to be created.
- 25. During the year, the Company has not taken any term loans, and hence, question of its application for the purpose for which it was obtained, does not arise.
- 26. The Company has not raised any money by public issue during the year.
- 27. Based upon the audit procedures performed and information and explanations given by the Management, we report that no fraud on or by the Company has been noticed or reported during the course of our audit.

For HARIBHAKTI & CO
Chartered Accountants
CHETAN DESAI
Partner
Membership No. 17000

Mumbai

Date: 22nd May, 2004



BALANCE SHEET AS AT 31ST MARCH, 2004

	Schedule		As at 31 st March, 2004	As at 31st March, 2003
I. SOURCES OF FUNDS				
1. Shareholders' Funds				
a. Capital	1	25,24.00		25,24.00
b. Reserves and Surplus	2	2,84,45.73		2,45,83.87
			3,09,69.73	2,71,07.87
2. Loan Funds				
a. Secured Loans	3	19,63.50		15,07.31
b. Unsecured Loans	4	36,59.54		26,56.73
			56,23.04	41,64.04
3. Deferred Tax Liability (Net)			30,08.93	29,31.24
TOTAL			3,96,01.70	3,42,03.15
II. APPLICATION OF FUNDS				
1. Fixed Assets	5			
a. Gross Block		3,40,31.02		3,05,95.65
b. Less: Depreciation		1,37,16.49		1,12,12.49
c. Less: Lease Adjustment		5.61		4.16
d. Net Block		2,03,08.92		1,93,79.00
e. Capital work in progress		13,77.26		7,27.55
			2,16,86.18	2,01,06.55
2. Investments (Net)	6		14,99.59	14,79.09
3. Current Assets, Loans and Advances	7			
a. Inventories		1,04,78.65		86,02.63
b. Sundry Debtors		97,19.53		82,03.65
c. Cash and Bank Balances		744.43		710.60
d. Other Current Assets		189.50		163.54
e. Loans and Advances		31,82.90		28,97.33
		2,43,15.01		2,05,77.75
Less: Current Liabilities and Provisions	8			
a. Liabilities		54,63.19		55,91.31
b. Provisions		25,33.09		23,68.93
		79,96.28		79,60.24
Net Current Assets			1,63,18.73	1,26,17.51
4. Miscellaneous Expenditure (To the extent not written off o VRS compensation - Refer Note 1 (viii) of schedule 12	r adjusted)		97.20	_
-			-	2 42 02 15
TOTAL			3,96,01.70	3,42,03.15
Notes forming part of the Accounts	12	-	OD AND ON PERCA	E OF THE POARS
AS PER OUR REPORT OF EVEN DATE		F	OR AND ON BEHAI	
For HARIBHAKTI & CO.				B.K. PAREKE
Chartered Accountants				Chairmar
CHETAN DESAI Partner				S.K. PAREKE Vice Chairman
Aumbai	P.C. PATEL			M.B. PAREKI
	Sr. Vice President & Se	cretary		Managing Director



PROFIT AND LOSS ACCOUNT FOR THE YEAR ENDED 31 $^{\rm ST}$ MARCH, 2004

(Rs. in Lacs)

	Schedule			Previous Year
INCOME				
Sales		7,55,77.30		6,62,13.54
Less: Excise Duty		1,01,94.67		87,83.82
Net Sales			6,53,82.63	5,74,29.72
Other Income	9		8,96.76	5,69.65
			6,62,79.39	5,79,99.37
EXPENDITURE				
Materials	10	3,44,63.91		2,94,40.99
Other Expenses	11	2,01,07.80		1,72,88.87
Depreciation		25,50.22		22,53.01
			5,71,21.93	4,89,82.87
Profit before Taxation			91,57.46	90,16.50
Provision for Current Taxation			29,40.00	29,50.00
Deferred Taxation			77.69	1,35.74
Profit for the year			61,39.77	59,30.76
Balance brought forward from previous year			21,81.40	17,86.18
Profit available for appropriation			83,21.17	77,16.94
Proposed Dividend			20,19.20	18,93.00
Corporate Tax on Dividend			2,58.71	2,42.54
			22,77.91	21,35.54
Transfer to General Reserve			34,00.00	34,00.00
Balance carried to Balance Sheet			26,43.26	21,81.40
Earnings Per Share (Refer Note 13 of Schedule 12)			24.33	23.50
Basic and Diluted (Rs.)			24.33	23.30
Notes forming part of the Accounts	12			

AS PER OUR REPORT OF EVEN DATE

FOR AND ON BEHALF OF THE BOARD

For HARIBHAKTI & CO. Chartered Accountants CHETAN DESAI Partner

Date: 22nd May, 2004

Mumbai

P.C. PATEL

Sr. Vice President & Secretary

B.K. PAREKH
Chairman
S.K. PAREKH
Vice Chairman
M.B. PAREKH
Managing Director



SCHEDULE NUMBERS 1 TO 12 ANNEXED TO AND FORMING PART OF THE BALANCE SHEET AS AT 31ST MARCH, 2004 AND PROFIT AND LOSS ACCOUNT FOR THE YEAR ENDED 31ST MARCH, 2004

(Rs. in Lacs)

		As at 31st March, 2004	As at 31st March, 2003
SCHEDULE 1 SHARE CAPITAL Authorised			
2,75,00,000 Equity Shares of Rs. 10 each 25,00,000 Unclassified Shares of Rs. 10 each		27,50.00 2,50.00	27,50.00 2,50.00
	TOTAL	30,00.00	30,00.00
Issued, Subscribed and Paid up 2,52,39,400 Equity Shares of Rs. 10 each, fully paid-up (Notes 1 and 2)		25,23.94	25,23.94
Bonus Shares Issue Suspense Account (Note 3)		0.06	0.06
	TOTAL	25,24.00	25,24.00

NOTES:

Out of the above

- 1. 7,47,588 Equity Shares of Rs.10 each have been issued for consideration other than cash pursuant to various schemes of amalgamation during earlier years.
- 2. 2,26,42,034 Equity Shares of Rs.10 each have been allotted as fully paid-up Bonus Shares by way of capitalisation of General Reserve, Share Premium Account and Capital Redemption Reserve.
- 3. Bonus Shares Issue Suspense Account pertains to issue of 600 fully paid-up Bonus Shares pending settlement of dispute for title of Shares.

SCHEDULE 2

SCHEDULE 2		
RESERVES AND SURPLUS		
Capital Reserve		
Balance as per last Balance Sheet	33.70	33.70
Cash Subsidy Reserve		
Balance as per last Balance Sheet	74.74	74.74
Special Reserve		
Balance as per last Balance Sheet	11.89	11.89
General Reserve		
Balance as per last Balance Sheet 2,22,82.14		1,88,82.14
Add: Transferred from Profit and Loss Account 34,00.00		34,00.00
	2,56,82.14	2,22,82.14
Profit and Loss Account	26,43.26	21,81.40
TOTAL	2,84,45.73	2,45,83.87



/TD		•	,
(Rs.	113		300

		(N3. III Eucs)
	As at 31st March, 2004	As at 31st March, 2003
SCHEDULE 3		
SECURED LOANS		
Working Capital loans from Banks	19,63.50	15,07.31
(including Working Capital Demand Loan)		
TOTAL	19,63.50	15,07.31
Working Capital Loans from Banks are secured by hypothecation of stock of Raw Materials, Fini Packing Material, Stock in Process and Book Debts. Further, these loans are collaterally secured on the entire plant and machinery of the Company and land and building of the Company's uni	by way of second charge	
SCHEDULE 4		
UNSECURED LOANS		
Interest free Sales Tax loan from Government of Gujarat	14.49	19.20
Interest free Sales Tax loan from Government of Maharashtra	16,45.05	12,05.03
Commercial Paper	20,00.00	-
Foreign Currency Loan from Banks	-	14,32.50
TOTAL	36,59.54	26,56.73

Amount due within one year Rs. 20,04.71 Lacs (Rs. 14,37.21 Lacs)

Pidilite

SCHEDULE 5

FIXED ASSETS

										(Rs. in Lac	s)
		GROSS	BLOCK			DEPRE	ECIATION			NET BI	LOCK
PARTICULARS	As at	Additions/	Deduc-	As at	As at	Provided	Deductions/	As at	Lease	As at	As a
	1.4.2003	Adjust-	tions/	31.3.2004	1.4.2003	during	Adjust-	31.3.2004	Adjust-	31.3.2004	31.3.200
		ments	Adjust-			the year	ments		ment		
			ments						Account		
Goodwill	4,23.76	0.25	_	4,24.01	1,71.29	84.78	_	2,56.07	_	1,67.94	2,52.4
Freehold Land	6,17.48	_	_	6,17.48	_	_	_	_	_	6,17.48	6,17.4
Leasehold Land	2,81.11	95.30	_	3,76.41	14.30	2.59	_	16.89	_	3,59.52	2,66.8
Buildings	48,85.07	7,19.37	_	56,04.44	9,25.46	1,52.81	_	10,78.27	_	45,26.17	39,59.6
Plant and Machinery	1,73,04.90	23,57.08	10.22	1,96,51.76	80,80.00	16,61.52	(2.36)	97,39.16	_	99,12.60	92,24.9
Trademark	47,56.99	0.25	_	47,57.24	11,31.08	4,75.72	_	16,06.80	_	31,50.44	36,25.9
Copyrights	99.52	_	_	99.52	22.34	9.95	_	32.29	_	67.23	77.1
Furniture & Fixtures	11,44.67	1,64.59	1.04	13,08.22	3,81.91	76.66	(0.21)	4,58.36	_	8,49.86	7,62.7
Vehicles	6,84.86	1,63.26	40.37	8,07.75	2,42.87	64.01	(24.16)	2,82.72	-	5,25.03	4,41.9
Capital Expenditure on											
Scientific Research:											
– Buildings	14.84	_	_	14.84	7.02	0.48	_	7.50	_	7.34	7.8
- Plant and Machinery	2,80.62	11.75	_	2,92.37	1,73.49	15.69	_	1,89.18	_	1,03.19	1,07.1
– Furniture and Fixtures	30.65	_	-	30.65	7.92	1.94	_	9.86	-	20.79	22.7
Assets given on Lease											
Plant and Machinery	56.98	_	24.85	32.13	43.94	3.33	(19.49)	27.78	(3.12)	1.23	11.7
Vehicles	14.20	_	-	14.20	10.87	0.74	_	11.61	(2.49)	0.10	0.5
Total	3,05,95.65	35,11.85	76.48	3,40,31.02	1,12,12.49	25,50.22	(46.22)	1,37,16.49	(5.61)	2,03,08.92	1,93,79.0
Previous Year	2,72,94.27	36,15.39	3,14.01	3,05,95.65	91,91.48	22,53.01	(2,32.00)	1,12,12.49	(4.16)		
Capital work in progress	including cap	oital advances								13,77.26	7,27.5
TOTAL										2,16,86.18	2,01,06.5



(Rs. in Lacs) As at Asat 31st March, 2004 31st March, 2003 **SCHEDULE 6** LONG TERM INVESTMENTS (AT COST) I. In Government Securities (Unquoted) 6 and 7 Years National Savings Certificates 1.61 1.63 (Deposited with Government Departments, Bombay Municipal Corporation, Reliance Energy Ltd.) II. In Equity Shares (Fully paid) a) Quoted Trade: 74,51,540 Equity Shares of Rs. 10 each of Vinyl Chemicals (India) Ltd. 11,78.34 11,78.34 3,594 (4,600) Equity Shares of Rs. 10 each of Hindustan Adhesives Ltd. 0.88 1.13 14,400 (16,400) Equity Shares of Rs. 10 each of Hindustan Organic Chemicals Ltd. 7.20 8.20 4,188 Equity Shares of Rs. 10 each of Indian Petrochemicals Corporation Ltd. 7.74 7.74 2,000 Equity Shares of Rs. 10 each of Jindal Vijaynagar Steel Ltd. (Rs. 5 paid per share) 0.10 0.10 1,21,300 Equity Shares of Rs. 10 each of Pal Peugeot Ltd. 12.13 12.13 2,22,542 (1,69,942) Equity Shares of Rs. 10 each of Indian Overseas Bank Ltd. 29.62 17.00 61,900 (62,700) Equity Shares of Rs. 10 each of Menon Pistons Ltd. 43.74 44.30 TOTAL - II (a) 12,79.75 12,68.94 [Market Value Rs. 789.95 Lacs (420.49 Lacs)] b) Unquoted (Fully paid) • In wholly-owned Subsidiary Company 50,000 Equity Shares of Rs. 10 each of Fevicol Company Ltd. 5.00 5.00 • 40 Equity Shares of Rs. 50 each of Regent Chambers 0.02 0.02 Premises Co-op. Society Ltd. 25 Equity Shares of Rs. 10 each of New Usha Nagar 0.01 0.01 Co-op. Housing Society Ltd. 2,00,200 Equity Shares of Rs. 10 each of Enjayes Spices 52.86 52.86 & Chemicals Oil Ltd. 628 Equity Shares of Rs. 100 each of Jawahar Co-op. Industrial Estate Ltd. 0.62 0.62 2,275 Equity Shares of Rs. 1 each of Himalaya House Company Ltd. 0.02 0.02 TOTAL - II (b) 58.53 58.53 III. In Units of Mutual Fund (Unquoted) 400 Units of Rs. 70,000 each of Infinity Venture India Fund 2,60.00 2,60.00 (Rs. 65,000 per unit paid-up) TOTAL - III 2,60.00 2,60.00 TOTAL : I + II (a) + II (b) + III15,99.89 15,89.10 Less: Diminution in value of Investments 1,00.30 1,10.01 **TOTAL** 14,99.59 14,79.09



SCHEDULE 6 (Contd....)

Investments purchased and sold during the year other than shown above:		(Units)	
	Purchased	Sold	
Units of Prudential ICICI Mutual Fund Liquid Plan Dividend Option	55,28,533.474	55,28,533.474	
Units of Birla Cash Plus Dividend Option	2,78,89,287.758	2,78,89,287.758	
Units of DSP Merryl Lynch Mutual Fund Liquidity Fund (Growth Option)	26,83,649.422	26,83,649.422	
Units of DSP Merryl Lynch Mutual Fund Liquidity Fund (Dividend Option)	1,37,24,905.670	1,37,24,905.670	
Units of Templeton Mutual Fund	55,567.663	55,567.663	
Units of Reliance Mutual Fund Dividend Option	63,05,422.001	63,05,422.001	
Units of Grindlays Cash Fund Dividend Option	53.98.970.707	53.98.970.707	



72.36 38,85.39 3,54.87	As at 31st March, 2004	As at 31st March, 2003 75.34 34,23.89 3,08.45
38,85.39		
38,85.39		34,23.89
38,85.39		34,23.89
38,85.39		34,23.89
38,85.39		34,23.89
3,54.87		2 00 45
		3,00.43
47,13.35		36,55.76
7,33.37		5,01.58
7,19.31		6,37.61
	1,04,78.65	86,02.63
2,06.87		2,37.71
-		31.73
95,12.66		79,65.94
97,19.53		82,35.38
-		31.73
	97,19.53	82,03.65
		2 =1 00
2,98.24		2,51.00
2.11		4.63
4,42.85		4,53.74
0.93		0.93
0.55		0.50
0.30		0.30
	7,44.43	7,10.60
0.68		0.17
1,88.82		1,63.37
	1,89.50	1,63.54
10 76 36		11,44.74
•		10,80.22
•		2,99.20
		2,35.91
3,05.87		1,37.26
	31,82.90	28,97.33
	2,43,15.01	2,05,77.75
	1,88.82 10,76.36 12,60.13 2,74.00 2,66.54	0.68 1,88.82 1,89.50 10,76.36 12,60.13 2,74.00 2,66.54 3,05.87



(Rs. in Lacs) As at As at 31st March, 2003 31st March, 2004 **SCHEDULE 8 CURRENT LIABILITIES AND PROVISIONS** A) Current Liabilities 1,35.29 1,70.11 Acceptances Sundry Creditors (Refer Note 2 of Schedule 12) Small Scale Industrial Undertakings 0.53 1.18 Others 36,70.14 40,40.61 36,70.67 40,41.79 Dealers' Deposits 9,85.55 8,67.18 Investor Education and Protection Fund shall be credited by the following to the extent required as and when necessary: Unclaimed Dividends 33.09 30.68 Other Liabilities 6,03.77 5,16.37 54,63.19 55,91.31 B) Provisions For Leave encashment 2,55.18 2,27.12 For Non Performing/Substandard assets 6.27 Dividends: Proposed Dividend 20,19.20 18,93.00 Corporate Tax on Dividend 2,58.71 2,42.54 22,77.91 21,35.54 **TOTAL** 79,96.28 79,60.24 **SCHEDULE 9 OTHER INCOME** Interest received (Gross) 74.69 11.61 [Tax deducted at source Rs. 5.89 Lacs (Rs. 1.79 Lacs)] Dividend received Other than long term Investments 10.67 24.64 **Export Incentives** 1,93.75 1,14.70 Profit on sale of Investments (Net) 6.70 5.69 Miscellaneous 5,96.98 4,26.98 **TOTAL** 8,96.76 5,69.65



			Previous year
SCHEDULE 10			
MATERIALS			
a. Raw Materials consumed			
Opening Stock	34,23.89		29,86.03
Add: Purchases	2,63,54.69		2,17,90.33
	2,97,78.58		2,47,76.36
Less: Closing Stock	38,85.39		34,23.89
		2,58,93.19	2,13,52.47
b. (Increase)/Decrease in Stocks			
Closing Stock			
Goods in Process	3,54.87		3,08.45
Finished Goods	47,13.35		36,55.76
	50,68.22		39,64.21
Less:			
Opening Stock			
Goods in Process	3,08.45		2,97.94
Finished Goods	36,55.76		34,57.72
	39,64.21		37,55.66
		(11,04.01)	(2,08.55)
c. Packing Materials consumed		74,71.35	60,28.65
d. Cost of Traded Goods			
Opening Stock	5,01.58		6,14.61
Add: Purchases	24,35.17		21,55.39
	29,36.75		27,70.00
Less: Closing Stock	7,33.37		5,01.58
		22,03.38	22,68.42
TOTAL		3,44,63.91	2,94,40.99





			Previous year
SCHEDULE 11			
OTHER EXPENSES			
Stores and Spares consumed		3,63.12	2,86.73
Clearing, Forwarding, Octroi Duty, etc.		21,94.90	17,55.34
Central Excise Duty		1,83.33	58.75
Power and Fuel		8,12.85	7,81.81
Water Charges		90.86	89.97
Employees' Emoluments: [Refer Notes 1 (vi), (vii), (viii), 6 and 7 of Schedule 12]			
Salaries, Wages, Bonus, Allowances etc.	44,66.00		36,91.51
Contribution to Provident and Other Funds	4,41.16		3,59.00
Welfare Expenses	6,91.02		6,43.64
		55,98.18	46,94.15
Rent		2,52.63	1,78.61
Rates and Taxes		48.40	38.22
Insurance		2,43.55	1,98.45
Licence fees		4.33	4.98
Repairs:			
Buildings	97.14		88.78
Machinery	1,96.11		2,04.39
Others	1,01.65		81.91
		3,94.90	3,75.08
Directors' Fees		1.38	1.00
Advertisement and Publicity		36,26.89	32,58.54
Legal and Professional fees		6,86.30	4,29.25
Communication Expenses		3,37.45	3,22.76
Printing and Stationery		1,23.02	1,17.37
Travelling & Conveyance Expenses		15,02.70	11,98.81
Bad Debts / Provision for Doubtful Debts		37.79	94.11
Processing and Packing Charges		17,53.37	14,93.21
Bank charges		1,86.53	1,80.66
Commission & Brokerage		1,32.56	77.59
Miscellaneous expenses		12,55.87	12,24.24
Scientific Research and Development Expenditure		24.05	16.46
[Refer Note 1(iv) of Schedule 12]			
Remuneration to Auditors			
Audit Fees	10.80		10.08
For Other Services	9.97		7.75
		20.77	17.83
Donations		31.02	43.55
Diminution in Value of Investments [Refer Note 1(v) of Schedule 12]		1.20	18.89
Loss on Fixed Assets Sold/Discarded (Net)		15.20	30.61
Interest		1,84.65	3,01.90
TOTAL		2,01,07.80	1,72,88.87



SCHEDULE 12

NOTES ON ACCOUNTS

1. SIGNIFICANT ACCOUNTING POLICIES

i) System of accounting

The Company follows accrual system of accounting. Claims which are not of material nature/refunds of Insurance, Octroi Duty, Customs duty, etc, are accounted for when no significant uncertainties are attached to their eventual receipt.

- ii) Fixed Assets and Depreciation
 - a) Tangible assets are stated at cost.
 - b) The Company provides depreciation as under:
 - 1) For assets acquired upto 30.6.1987, on Straight Line Method (SLM) basis, except certain assets for which written down value (WDV) basis is adopted at rates equivalent to the rates specified in Income Tax Act, 1961.
 - 2) For assets acquired after 30.6.1987 & before 31.3.1993, on SLM basis at rates specified in Schedule XIV of the Companies Act, 1956.
 - 3) For assets acquired after 31.3.1993, on SLM basis as per new rates prescribed under Schedule XIV vide notification No. GSR 756 (E) dated 16.12.1993 issued by the Department of Company Affairs.
 - 4) The Company provides pro-rata depreciation for additions made during the year except for assets less than Rs. 5,000, for which depreciation has been provided at hundred percent.
 - 5) The Goodwill acquired by the Company is depreciated over a period of 5 years on SLM basis.
 - 6) The Trademarks and Copyrights acquired by the Company are depreciated over a period of 10 years on SLM basis.
- iii) Method of Valuation of Inventories

Raw and Packing Materials are valued at lower of cost or net realisable value where cost is arrived at on weighted average basis. Goods in process, Finished Goods and Traded Goods are valued at cost or net realisable value, whichever is lower and Consumable Stores and Spares are valued at cost or net realisable value as estimated by the Management, whichever is lower.

- iv) Scientific Research and Development Expenditure
 - a) Capital expenditure is shown separately in Fixed Assets.
 - b) Revenue expenses including depreciation except expenditure specifically shown, are charged to respective heads of accounts.
- v) Investments

Investments are stated at cost. Diminution of permanent nature in value of Investments (other than long term strategic investment) is provided for.

vi) Gratuity

Payment for present liability of future payment of Gratuity is being made to approved Gratuity Fund which fully covers the same under cash accumulation policy of the Life Insurance Corporation of India and the same is charged to Profit and Loss Account for the year.

- vii) Leave Encashment Entitlement
 - Liability in respect of leave encashment entitlement in accordance with the policies of the Company is provided for, based on valuations by an independent actuary.
- viii) Deferred Revenue Expenditure
 - Voluntary Retirement Scheme (VRS) compensation is amortised over a period of five years.
- ix) Foreign Currency Transactions are recorded at the exchange rates prevailing on the date of the transaction. Foreign currency assets and liabilities are restated at rates ruling at the year end. Exchange differences relating to fixed assets are adjusted in the cost of the asset. Any other exchange differences are dealt with in the Profit and Loss Account.
- x) The Company is entitled to sell sales tax deferment benefits under Maharashtra Energy Development Agency (Windmill Projects) Package Scheme of incentives under the Bombay Sales Tax Act, 1959. Shortfall in the realisation of sale of such benefits to third parties are charged fully in the year of sale.
- 2. The names of small scale industries to whom the Company owes an amount which is outstanding for more than 30 days at the Balance Sheet date are M/s Contech Instruments Limited and M/s Pravin Engineers. The above information and that given in Schedule 8 "Liabilities" regarding small scale industrial undertakings has been determined to the extent such parties have been identified on the basis of information available with the Company.



			(RS. III Lacs)
		As at 31st March, 2004	As at 31st March, 2003
Contingent liabilities not provided for			
i) Guarantees given by Banks in favour of Government and others		3,74.05	2,49.47
ii) Guarantees given by Company		22,12.00	_
iii) Partly paid Shares and Units		20.10	1,40.10
iv) Disputed liabilities in respect of Income Tax, Sales Tax and Central		10,98.35	2,75.18
Excise & Customs (under appeal)			
4. Estimated amount of contracts, net of advances, remaining			
to be executed on capital account and not provided for		3,34.34	2,64.59
5. The net amount of exchange differences (credited) / debited to Profit & Loss Account		(43.12)	(14.41)
6. Remuneration to Directors:			
(Includes benefits which are debited to respective expenses)			
a. Remuneration		1,75.15	1,46.39
b. Commission		2,01.17	1,98.29
c. Provident Fund Contribution		20.03	16.71
d. Other Perquisites		30.74	29.79
7. Computation of Net Profit for Commission Payable to Directors			
in accordance with Section 198 of the Companies Act, 1956.			
Profit as per Profit and Loss Account before			
Provision for taxation and commission to directors		93,58.63	92,14.79
Add: Directors' remuneration	1,75.15		1,46.39
Contribution to Provident Fund	20.03		16.71
Other Perquisites	30.74		29.79
		2,25.92	1,92.89
		95,84.55	94,07.68
Less: Profit on sale of investment		8.96	6.16
Net Profit for the year for the purpose of Directors' Commission		95,75.59	94,01.52
Commission payable to Directors			
a) Managing Director, Joint Managing Director			
and a Wholetime Director		1,87.17	1,84.29
b) Others		14.00	14.00
		2,01.17	1,98.29



8. Additional information pursuant to the provisions of paragraphs 3, 4C and 4D of part II of Schedule VI to the Companies Act, 1956

Details of licensed capacity, installed capacity, production and sales of the goods manufactured

 $i.\,DETAILS\,OF\,THE\,GOODS\,MANUFACTURED/SALES/STOCKS$

(Rs. in Lacs)

Class of Goods ^A	Licensed Capacity	Installed Capacity	Opening Stock	Opening Stock	Production Meant for	Sales ^B	Sales ^B	Closing Stock (Qty.)	Closing Stock
		Approx.	(Qty.)	(Rs.)	Sale (Qty.)	(Qty.)	Qty.) (Rs.)		(Rs.)
Dyestuffs									
MT	3,624	2,364	1,585	11,23.96	9,611 ^c	9,702	81,28.95	1,494	13,46.30
	(3,624)	(2,364)	(141)	(5,41.80)	(9,616)	(8,172)	(71,88.04)	(1,585)	(11,14.07)
KL			390	473.40	2,133 ^D	2,097	48,09.18	426	5,19.82
			(463)	(7,34.47)	(1,776)	(1,845)	(44,01.37)	(393.96)	(4,83.29)
Chemicals									
MT	102,835	76,810	3,191	15,42.22	64,988 ^E	63,693	4,33,11.55	4,486	19,68.59
	(1,02,835)	(76,810)	(3,458)	(16,18.87)	(53,920)	(54,186)	(3,79,01.76)	(3,191.42)	(15,42.22)
KL	19,260	15,660	799	5,05.66	13,930 ^F	13,571	1,15,73.43	1,158	7,40.89
	(19,260)	(15,660)	(878)	(5,62.58)	(11,389)	(11,468)	(98,49.34)	(799.46)	(5,05.66)
Others Nos. Lac			22.21	1,08.78	2,92.91	2,85.44	14,09.81	29.68	1,37.75
			(-)	(-)	(1,90.75)	(1,68.54)	(9,22.62)	(22.21)	(1,08.78)
Traded Goods				5,59.71			63,07.70		7,33.37
			_	(6,14.61)		_	(54,92.25)		(5,59.71)
				43,13.73			7,55,40.62		54,46.72
			_	(40,72.33)		-	(6,57,55.38)		(43,13.73)

Notes:

- A Class of Goods is based on main classification given in the Industries (Development and Regulation) Act, 1951.
- B Excluding Resale of Raw Materials / Packing Materials Rs. 36.68 Lacs (Rs. 4,58.16 Lacs).
- C Includes 7,875 Tonnes (8,421 Tonnes) produced in the factory of third party.
- D Includes 2,133 KL (1,776 KL) produced in the factory of third party.
- E Includes 39,173 Tonnes (28,225 Tonnes) produced in the factory of third party.
- F Includes 825 KL (1,255 KL) produced in the factory of third party. Figures in bracket indicate previous year's figures.

ii(a) Value of Imported and Indigenous Raw Materials consumed and percentage thereof

	2003-04	2002-03	2003-04	2002-03
	Rs. in Lacs	Rs. in Lacs	%	%
Imported	1,07,82.34	76,85.54	41.70	36.78
Indigenous	1,50,74.17	1,32,08.77	58.30	63.22
	2,58,56.51*	2,08,94.31*	100.00	100.00



ii(b) Consumption of Raw Materials	2003-	04	2002-03	
	Quantity MT	Value Rs. in Lacs	Quantity MT	Value Rs. in Lacs
Vinyl Acetate Monomer	13,652	56,97.49	11,243	43,23.24
Miscellaneous		2,01,59.02		1,65,71.07
(None of which individually account for				
more than 10% of total consumption)				
		2,58,56.51*		2,08,94.31*
Notes:				
* Net of Resale of Raw Materials Rs. 36.68 Lacs (Rs. 4.58.16 Lacs))			

2003-04	2002-03
85,08.14	59,36.17
29.73	74.49
9,29.10	6,37.60
9,466.97	66,48.26
1,62.97	1,29.17
1,07.08	41.40
1,88.38	1,35.62
4,58.43	3,06.19
40,72.25	36,76.36
7.93	23.58
7.94	10.94
40,88.12	37,10.88
	85,08.14 29.73 9,29.10 9,466.97 1,62.97 1,07.08 1,88.38 4,58.43 40,72.25 7.93



9. Segment reporting:

INFORMATION ABOUT BUSINESS SEGMENTS

			(Rs. in Lacs
Business Segments	Consumer & Bazaar Products	Industrial Products	Tota
REVENUE			
External sales	5,55,89.16	1,99,88.14	7,55,77.3
	(47,780.65)	(18,432.89)	(66,213.54
Inter Segment Revenue	5.61	20,90.57	20,96.1
	(8.05)	(1,495.43)	(1,503.48
Total Revenue	5,55,94.77	2,20,78.71	7,76,73.4
	(47,788.70)	(19,928.32)	(67,717.02
RESULTS			
Segment Results	1,17,05.15	18,44.21	1,35,49.3
	(1,11,54.57)	(16,52.50)	(1,28,07.07
Unallocated Corporate Expenses			49,12.1
			(39,29.10
Unallocated Corporate Income			6,05.5
			(4,18.15
Operating Profit			92,42.7
			(92,96.12
Interest expenses			1,84.6
•			(3,01.90
Interest / Dividend Income			99.3
			(22.28
Income Tax (Provision for Taxation and Deferred taxation)			30,17.6
,			(30,85.74
Net Profit			61,39.7
			(59,30.76
OTHER INFORMATION			
Segment Assets	2,14,43.53	1,14,22.26	3,28,65.7
	(1,79,63.84)	(1,12,24.68)	(2,91,88.52
Unallocated Corporate assets			1,47,32.1
			(1,29,74.87
Total Assets			4,75,97.9
			(4,21,63.39
Segment Liabilities	23,51.72	13,18.95	36,70.6
	(22,06.15)	(12,04.34)	(34,10.49
Unallocated Corporate Liabilities			43,25.6
•			(45,49.75
Total Liabilities			79,96.2
			(79,60.24
Capital Expenditure	20,80.16	3,53.46	24,33.6
1 1	(23,23.01)	(4,18.64)	(27,41.65
Unallocated Corporate Capital Expenditure	(/	())	10,78.2
- r r			(8,73.74
Depreciation	9,52.43	6,88.48	16,40.9
~ - p c	(7,60.90)	(7,78.00)	(15,38.90
	(7,00.30)	(7,76.00)	(13,36.90



INFORMATION ABOUT GEOGRAPHICAL SEGMENTS

GEOGRAPHICAL SEGMENTS	India		Other Countries		Total	
	Current	Previous	Current	Previous	Current	Previous
	Year	Year	Year	Year	Year	Year
Sales Revenue	7,10,67.58	6,21,92.49	45,09.72	40,21.05	7,55,77.30	6,62,13.54
Carrying amount of Segment Assets Additions to Fixed Assets and Intangible Assets	4,64,61.52 35,11.85	4,14,77.98 36,15.39	11,36.46	6,85.41	4,75,97.98 35,11.85	4,21,63.39 36,15.39

10. Deferred Taxation:

Out of the net deferred tax liability of Rs. 30,08.93 lacs as at 31st March, 2004, the major components of deferred tax balances are set out below

	Upto 31.03.2003	During the year 2003-04	Carried as at 31.03.2004
Deferred Tax Liability			
i) Difference between accounting and tax Depreciation (Cumulative)	30,14.93	73.98	30,88.91
	30,14.93	73.98	30,88.91
Deferred Tax Assets			
i) Provision for doubtful debts	11.38	(11.38)	_
ii) Preliminary Expenses Amortisation	4.45	(2.93)	1.52
iii) Leave salary	63.68	10.07	73.75
iv) Others	4.18	0.53	4.71
	83.69	(3.71)	79.98

(Rs. in Lacs)

30,08.93

The above working of deferred tax is based on assessment orders where assessments are complete and on return of income in other cases.

29,31.24

77.69

11. Related Party Disclosures

Net Deferred Tax liability

Related party Disclosures as required by AS-18, "Related Party Disclosures", are given below:

i) Relationships:

a. Vinyl Chemicals (India) Ltd. – Substantial Interest in Voting Power

b. Kalva Marketing Services Ltd. – Significant Influence
c. Parekh Marketing Ltd. – Significant Influence
d. Fevicol Company Ltd. – 100% Subsidiary

ii) Key Management Personnel:

Sarva Shri M.B. Parekh, Managing Director; N.K. Parekh, Jt. Managing Director and A.B. Parekh, Whole Time Director.

iii) Other Directors:

- a. Sarva Shri B.K. Parekh, H.K. Parekh, S.K. Parekh, R.M. Gandhi, N.J. Jhaveri, B.S. Mehta, Ranjan Kapoor and Yash Mahajan.
- b. Sarva Shri Santosh Kumar and S.T. Dave Whole Time Directors.



iv) Transactions with Related Parties during the year ended March 31, 2004 are as follows: Nature of Transactions

12.

13.

	Nature of Transactions		(Rs. in Lacs)
		2003-04	2002-03
1.	Sales and Related Income	3,68,74.78	3,28,30.84
2.	Other Income	1,36.71	1,90.21
3.	Purchases and Other Related Services	35,68.54	53,13.70
4.	Sales Tax Deferment Benefit	73.60	73.60
5.	Remuneration to Directors:		
	- Sitting Fees	1.38	1.00
	- Managing Director/Jt. Managing Director	2,99.34	2,77.66
	- Whole Time Directors	1,13.75	99.52
	- Commission to Non-Executive Directors	14.00	14.00
6.	Purchase of Trade Marks/Goodwill	_	8,82.16
7.	Purchase of Fixed Assets	5,07.06	24.29
8.	Sale of Fixed Assets	0.18	28.47
9.	Interest paid	-	2.74
10). Processing Charges	1,24.70	22.31
11	. Rent, Maintenance and Service charges paid	1,25.12	1,23.81
	2. Reimbursement of expenses made	3.89	8.23
	3. Reimbursement of expenses received	4.37	6.20
	. Advances paid to Fevicol Company Ltd.	64.10	_
15	6. Outstanding Balances:	44.00.00	20.00.11
	DebtorsCreditors	44,32.00 39.20	39,99.11 3,83.83
	- Outstanding Payable (Net of receivable)	4.42	31.96
	outstanding rayable (receivable)	1.12	01.70
	Except item no. 6 above, the rest of the items relate to parties stated in (i) above. No amounts have been written off or written back during the year in respect of debts due from or to Related Parties.		
. Sı	undry debtors include amount due from		
		As at	As at
		31.03.2004	31.03.2003
C	ompany as per Section 370 (1B) of the Companies Act, 1956:		
_	Parekh Marketing Limited	43,98.33	38,18.87
	Vinyl Chemicals (India) Limited	33.67	1,80.23
	Thy Stendens (Many Emilea	20107	1,00.20
6. Ea	arnings Per Share		
0	utstanding Equity Shares (No.)	25240000	25240000
	et Profit after tax (Rs. in Lacs)	61,39.77	59,30.76
	arnings Per Share (Rs.)	24.33	23.50



14. Additional information pursuant to the provisions of Part IV of Schedule VI to the Companies Act, 1956:

BALANCE SHEET ABSTRACT AND COMPANY'S GENERAL BUSINESS PROFILE

			2003-04	2002-03		
I.	Registration Details					
	Registration No.		14336	14336		
	State Code		11	11		
	Balance Sheet Date		31.3.2004	31.3.2003		
			(Rs. in Lacs)	(Rs. in Lacs)		
II.	Capital Raised during the year					
	Public Issue		Nil	Nil		
	Rights Issue		Nil	Nil		
	Bonus Issue		Nil	Nil		
	Private Placement / On Amalgamation		Nil	Nil		
III.	Position of Mobilisation and Deployment of Funds					
	Total Liabilities		3,96,01.70	3,42,03.15		
	Total Assets		3,96,01.70	3,42,03.15		
	Sources of Funds					
	Paid-up Capital		25,24.00	25,24.00		
	Reserves and Surplus		2,84,45.73	2,45,83.87		
	Secured Loans		19,63.50	15,07.31		
	Unsecured Loans		36,59.54	26,56.73		
	Deferred Tax Liability (Net)		30,08.93	29,31.24		
	Application of Funds					
	Net Fixed Assets		2,16,86.18	2,01,06.55		
	Investments		14,99.59	14,79.09		
	Net Current Assets		1,63,18.73	1,26,17.51		
IV.	Performance of Company					
	Turnover		7,55,77.30	6,62,13.54		
	Less: Excise duty		1,01,94.67	87,83.82		
	Net Turnover		6,53,82.63	5,74,29.72		
	Other Income		8,96.76	5,69.65		
	Total Expenditure		5,71,21.93	4,89,82.87		
	Profit Before Tax		91,57.46	90,16.50		
	Profit After Tax		61,39.77	59,30.76		
	Earnings per Share in Rs.		24.33	23.50		
	Dividend rate %		80.00	75.00		
V.	Generic Names of three Principal Prod		r monetary terms)			
	Item Code No. (ITC Code)	Product Description				
	3506	ADHESIVES				
	3905 + 3906	SYNTHETIC RESINS				
	3204	ORGANIC PIGMENTS AND P	REPARATIONS BASED ON OR	GANIC PIGMENTS		

15. Figures in bracket indicate previous year's figures.

16. Previous year's figures have been regrouped/rearranged wherever necessary.

Signatures to Schedules 1 to 12

FOR AND ON BEHALF OF THE BOARD

B.K. PAREKH
Chairman
S.K. PAREKH
Vice Chairman

MumbaiP.C. PATELM.B. PAREKHDate: 22nd May, 2004Sr. Vice President & SecretaryManaging Director



CASH FLOW STATEMENT FOR THE YEAR ENDED 31 $^{\rm ST}$ MARCH, 2004

(Rs. in Lacs)

		2003-04		2002-03
A] CASH FLOW FROM OPERATING ACTIVITIES				
Net Profit before taxation		91,57.46		90,16.50
Adjustments for Depreciation	25,50.22		22,53.01	
Additional Provision for Diminution in value of Investments	1.20		18.89	
Interest paid	1,84.65		3,01.90	
Dividend received	(24.64)		(10.67)	
Interest received	(74.69)		(11.61)	
Amortisation of VRS compensation	24.30		_	
(Profit)/Loss on Sale of Assets	15.20		30.61	
(Profit)/Loss on Sale of Investments	(6.70)		(5.69)	
Provision for Diminution in value of Investments written back	(10.91)		· ,	
Bad debts w/off and provision for doubtful debts	37.79		62.38	
		26,96.42		26,38.82
Operating Profit before Working Capital changes		1,18,53.88		1,16,55.32
Working Capital changes		,,,,,,,,,,,,,,,,,,,,,,,,,,,,,,,,,,,,,,,		,,
Inventories	(18,76.02)		(6,69.87)	
Debtors	(15,53.67)		(12,81.45)	
Loans and Advances, etc.	(1,31.62)		1,26.91	
Current Liabilities	(1,06.31)		(6,19.78)	
		(3,667.62)		(24,44.19
				(=1)11119
Cash generated from operations		81.86.26		92,11.13
Interest received	74.69		11.61	
Interest paid	(1,84.65)		(3,02.97)	
VRS compensation paid	(1,21.50)		_	
Income Tax paid (Net)	(31,19.92)		(31,98.73)	
		(33,51.38)		(34,90.09)
Net Cash flow from Operating activities		48,34.88		57,21.04
CASH FLOW FROM INVESTING ACTIVITIES				
Purchase of Fixed Assets	(41,60.11)		(39,13.52)	
Sale of Fixed Assets	15.06		51.39	
Purchase of Investments	(78,30.86)		(34,57.09)	
Sale of Investments	78,26.77		34,74.29	
Dividend received	24.64		10.67	
Net Cash flow from Investing activities		(41,24.50)		(38,34.26
Carried Forward		7,10.38		18,86.78



				(Rs. in Lacs)
		2003-04		2002-03
Brought Forward		7,10.38		18,86.78
C] CASH FLOW FROM FINANCING ACTIVITIES				
Repayment of long term borrowings	4,35.30		5,59.44	
Short term Borrowings - Commercial Paper	20,00.00		(20,00.00)	
Short term Borrowings - Bank	4,56.19		(1,77.69)	
Dividend paid (Including dividend tax, where applicable)	(21,35.54)		(17,64.77)	
Short term Borrowings - Foreign Currency Loan	(14,32.50)		14,32.50	
Net Cash Flow from Financing activities		(6,76.55)		(19,50.52)
Net Increase in Cash and Cash Equivalents		33.83		(63.74)
Cash and Cash Equivalents as at 01.4.2003	7,10.60		7,74.34	
Cash and Cash Equivalents as at 31.3.2004	7,44.43		7,10.60	
		33.83		(63.74)
The figures in brackets denote payment.				
AS PER OUR REPORT OF EVEN DATE		FOI	R AND ON BEHALF	OF THE BOARD
For HARIBHAKTI & CO.				B.K. PAREKH
Chartered Accountants				Chairman
CHETAN DESAI				S.K. PAREKH
Partner				Vice Chairman
Mumbai	P.C. PATEL			M.B. PAREKH

Sr. Vice President & Secretary

Managing Director

Date: 22nd May, 2004



STATEMENT PURSUANT TO SECTION 212 OF THE COMPANIES ACT, 1956 RELATING TO SUBSIDIARY COMPANIES

1. Name of the Subsidiary : Fevicol Company Ltd.

2. The financial year of the Subsidiary ended on : 31st March, 2004

3. Holding company's Interest : 100%

Equity Share Capital : Rs. 5,00,000

 Net aggregate Profits or Losses for the current financial year since becoming subsidiary, so far as concern the Members of the Holding Company, not dealt with or provided for in the accounts of the Holding Company : Rs. 4,711

 Net aggregate Profits or Losses for the previous financial years since becoming subsidiary, so far as concern the members of the Holding Company, not dealt with or provided for in the accounts of the Holding Company Rs. 9,095

6. Additional information u/s 212(5)

Not Applicable

FOR AND ON BEHALF OF THE BOARD

B.K. Parekh Chairman S.K. Parekh Vice Chairman M.B. Parekh

Managing Director

Mumbai P.C. Patel

Date: 22nd May, 2004 Sr. Vice President & Secretary

39



CORPORATE GOVERNANCE REPORT

In compliance with Clause 49 of the Listing Agreement with Stock Exchanges, the Company submits the following report:

1. Company's Philosophy on Code of Governance

The Company is committed to good Corporate Governance and has complied in all material respects with the requirements specified in the Listing Agreement with the Stock Exchanges.

2. Board of Directors

During the Financial Year 2003-2004, 6 Board Meetings (including one adjourned meeting) were held on 6th May, 2003, 27th May, 2003 (adjourned to 10th June, 2003), 22nd July, 2003, 17th October, 2003 and 23rd January, 2004.

Details of composition of the Board, category, attendance of Directors at Board Meetings and last Annual General Meeting (AGM), number of other Directorships and other Committee Memberships are given below:

Sr. No	Name	Category			position	ther Committee ns held in other ompanies	
			attended		in other Companies*	Memberships	Chairmanships
1	Shri B.K. Parekh (Chairman)	NED(P)	6	Yes	17	3	-
2	Shri S.K. Parekh (Vice Chairman)	NED(P)	6	Yes	7	1	_
3	Shri H.K. Parekh	NED(P)	5	Yes	3	_	_
4	Shri M.B. Parekh (Managing Director)	ED(P)	6	Yes	9	_	_
5	Shri N.K. Parekh (Jt.Managing Director)	ED(P)	6	Yes	7	_	_
6	Shri A.B. Parekh (Wholetime Director)	ED(P)	5	Yes	5	_	_
7	Shri S.T. Dave (Wholetime Director)	ED	6	Yes	_	_	_
8	Shri Santosh Kumar (Wholetime Director)	ED	3	Yes	1	_	_
9	Shri R.M. Gandhi	NED (I)	6	Yes	4	3	3
10	Shri N.J. Jhaveri	NED (I)	5	No	11	5	4
11	Shri Bansi S. Mehta	NED (I)	5	Yes	19	5	4
12	Shri Ranjan Kapur	NED (I)	3	Yes	5	_	_
13	Shri Yash Mahajan	NED (I)	4	Yes	6	6	_

ED – Executive Director, ED (P) – Executive Director, Promoter, NED (P) – Non executive Director, Promoter, NED (I) – Non executive Director, Independent * Including Directorships held in Private Limited Companies.



3. Audit Committee

During the financial year 2003-2004, 5 meetings of the Committee were held on 27^{th} May, 2003, 22^{nd} July, 2003, 17^{th} October, 2003, 23^{rd} January, 2004 and 24^{th} February, 2004.

Details of composition of the Committee and attendance of the members at the meetings are given below:

Sr. No.	Name	Designation	Category	No. of Meetings attended
1	Shri Bansi S. Mehta	Chairman	NED (I)	5
2	Shri N.J. Jhaveri	Member	NED (I)	4
3	Shri B.K. Parekh	Member	NED (P)	5

The Managing Director is a permanent invitee to the meetings. The Company Secretary is the Secretary of the Committee. Chief Financial Officer and Head of Accounts are invited to attend the meetings. Statutory Auditors are invited when required.

The powers and terms of reference of the Committee are as specified in Clause 49 of the Listing Agreement with the Stock Exchanges and Section 292A of the Companies Act, 1956.

4. Remuneration of Directors

Although Remuneration Committee (being a non-mandatory requirement) has not been constituted by the Company, all matters relating to review and approval of compensation payable to the Executive and Non-executive Directors are considered by the Board within the overall limits approved by the Members.

Executive Directors' remuneration details for the financial year 2003-2004 are given below:

Sr. No.	Name	Salary* (Rs)	Commission Payable (Rs)	Perquisites (Rs)	Total (Rs)	Tenure (No of years)
1	Shri M.B. Parekh (Managing Director)	52,70,720	1,07,62,498	32,95,925	1,93,29,143	5
2	Shri N.K. Parekh (Jt.Managing Director)	26,35,360	46,79,347	21,53,028	94,67,735	5
3	Shri A.B. Parekh (Wholetime Director)	22,12,288	32,75,543	21,19,142	76,06,973	5
4	Shri Santosh Kumar (Wholetime Director)	6,79,752	_	5,05,781	11,85,533	2
5	Shri S.T. Dave (Wholetime Director)	6,33,024	_	10,83,581	17,16,605	2

^{*} Includes House Rent Allowance

The above figures are exclusive of Company's contribution to Provident Fund, Superannuation, Gratuity and encashment of leave at the end of tenure as per the rules of the Company.

Notice period for the Executive Directors is as applicable to the senior employees of the Company. No severance fee is payable to the Executive Directors on termination of employment. The Company does not have a scheme of stock options for the Directors or the employees.

The details of sitting fees paid for attending to the Board/Committee meetings and commission due to the Non-executive Directors for the year ended 31st March, 2004 are as under:

Sr. No.	Name	Sitting fees (Rs)	Commission Payable (Rs)	Total (Rs)
1	Shri B.K. Parekh	-	1,75,000	1,75,000
2	Shri S.K. Parekh	_	1,75,000	1,75,000
3	Shri H.K. Parekh	_	1,75,000	1,75,000
4	Shri R.M. Gandhi	35,000	1,75,000	2,10,000
5	Shri N.J. Jhaveri	33,000	1,75,000	2,08,000
6	Shri B.S. Mehta	35,000	1,75,000	2,10,000
7	Shri Ranjan Kapur	15,000	1,75,000	1,90,000
8	Shri Yash Mahajan	20,000	1,75,000	1,95,000



The Company do engage M/s. Bansi S. Mehta & Co., a Chartered Accountants firm in which Shri B.S. Mehta is a partner for legal/tax advice. The services provided by them are purely of professional nature and the fees paid for such services do not result in any material pecuniary benefit to them.

5. Shareholders/Investors Grievance Committee

During the year 12 meetings of the Share Transfer Committee were held and 2 meetings of the Shareholders/Investors Grievance Committee were held on 15th July, 2003 & 11th February, 2004 which were attended by all the members of the Committee.

Details of composition of the Committee is given below:

Sr. No.	Name	Designation	Category
1	Shri R.M. Gandhi	Chairman	NED (I)
2	Shri B.K. Parekh	Member	NED (P)
3	Shri Santosh Kumar	Member	ED

Committee has the power to look into redressal of shareholders/investors complaints such as non-receipt of shares sent for transfer, non-receipt of declared dividends/Annual Reports etc.

The Secretarial Department of the Company, under the supervision of Shri P.C. Patel, Sr. Vice President & Secretary, who is also nominated as the "Compliance Officer" as required by SEBI/Listing Agreement, and M/s. Tata Share Registry Ltd., Registrar & Share Transfer Agents, attend to all Shareholders/Investors Grievances received directly or through SEBI, Stock Exchanges, Department of Company Affairs and Registrar of Companies.

Barring certain cases pending in Courts/Consumer Forums, mainly relating to disputes over the title to shares, in which the Company has been made a party, the Company and M/s. Tata Share Registry Ltd have attended to all the Shareholders/Investors grievances/correspondences generally within a period of 15 days from the date of receipt.

The total number of letters received from the shareholders were 835 of which only 16 were in the nature of complaints. All the letters were replied to as on 31st March, 2004 except 3 letters, which were dealt with by 15th April, 2004. All the complaints were solved to the satisfaction of shareholders. No requests for transfer of shares were pending as on 31st March, 2004. 5 requests for dematerialisation of shares were pending for approval as on 31st March, 2004 which were dealt with by 6th April, 2004.

The Company has framed a Code of Internal Procedures and Conduct for Prevention of Insider Trading on the lines of model code specified by SEBI. Shri P.C. Patel, Sr. Vice President & Secretary is the Compliance Officer for the purpose.

6. General Body Meetings

Details of Location, Date and Time of the Annual General Meetings held during the last three years are given below:

Financial Year	Venue	Date & Time
2002-2003	M.C. Ghia Hall, Bhogilal Hargovindas Building, 18/20, Kaikhushru Dubash Marg, Mumbai 400 001.	5 th August, 2003 at 11.00 a.m.
2001-2002	M.C. Ghia Hall, Bhogilal Hargovindas Building, 18/20, Kaikhushru Dubash Marg, Mumbai 400 001.	6 th September, 2002 at 11.00 a.m.
2000-2001	Padmabhooshan Vasantdada Sabagruha, 12th Floor, Sakhar Bhavan, Nariman Point, Mumbai-400 021.	7 th August, 2001 at 11.00 a.m.

No Special Resolution was put through postal ballot during the last year. At the ensuing Annual General Meeting, there is no resolution proposed to be passed through postal ballot.

7. Disclosures

- There were no materially significant related party transactions which have potential conflict with the interest of the Company at large.
- The Company has complied with all requirements of the Listing Agreements with the Stock Exchanges as well as the regulations and guidelines of SEBI. Consequently, no penalties were imposed or strictures passed against your Company by SEBI, Stock Exchanges or any other statutory authority on any matter relating to capital markets during the last 3 years.

8. Means of Communication

- Half-yearly results are published in newspapers but not sent to each household of Shareholders.
- The quarterly results of the Company are published in the following newspapers: Economic Times (English), Maharashtra Times (Marathi) and displayed on the Company's website www.pidilite.com
- Presentation made to Institutional Investors' or to Analyst: None during the year.
- Management Discussion and Analysis forms a part of this Annual Report.



9. Information relating to Directors

Information relating to Directors seeking reappointment as required under clause 49(VI)(A) of the Listing Agreement is given in the Notice of the Annual General Meeting.

10. Information for Shareholders

Detailed information in this regard is provided in the "Information for Shareholders" section, appearing in the Annual Report.

11. Non- Mandatory Requirement

Chairman of the Board:

Shri B.K. Parekh, Non-executive Chairman, is maintaining an office at the Company, at the Company's expense and also allowed reimbursement of the expenses incurred in performance of his duties.

AUDITORS' CERTIFICATE ON CORPORATE GOVERNANCE

To
The Members of
Pidilite Industries Limited,
Regent Chambers,
Nariman Point, Mumbai 400 021.

We have examined the compliance of conditions of corporate governance by Pidilite Industries Limited, for the year ended 31st March, 2004, as stipulated in clause 49 of the Listing Agreement of the said Company with the stock exchanges.

The compliance of the conditions of corporate governance is the responsibility of the management. Our examination, conducted in the manner described in the 'Guidance Note on Certification of Corporate Governance' issued by the Institute of Chartered Accountants of India, was limited to procedures and implementation thereof adopted by the Company for ensuring the compliance of the conditions of the Corporate Governance. It is neither an audit nor an expression of opinion on the financial statements of the Company.

In our opinion and to the best of our information and according to the explanations given to us, we certify that the Company has complied with the conditions of Corporate Governance as stipulated in Clause 49 of the above mentioned Listing Agreement.

We state that no investor grievance is pending for a period exceeding one month against the Company as per the records maintained by the Company. We further state that such compliance is neither an assurance as to the future viability of the Company nor the efficiency or effectiveness with which the management has conducted the affairs of the Company.

For **Haribhakti & Co.** Chartered Accountants

Place: Mumbai Date: 15th June, 2004 Chetan Desai Partner Membership No. 17000



INFORMATION FOR SHAREHOLDERS

Annual General Meeting:

Day, Date & Time: Tuesday, 3rd August, 2004, 11 a.m.

Venue: Kamalnayan Bajaj Hall, Bajaj Bhavan, Jamnalal Bajaj Marg,

Nariman Point, Mumbai-400 021.

Financial Calendar (Tentative):

Unaudited results for the quarter ending 30^{th} June, 2004: 4^{th} week of July 2004

Unaudited results for the quarter ending 30^{th} September, 2004: 4^{th} week of October 2004

Unaudited results for the quarter ending 31^{st} December, 2004: 4^{th} week of January 2005

Audited results for the year ending 31^{st} March, 2005: 4^{th} week of May/June 2005

Dates of Book Closure:

20th July, 2004 to 3rd August, 2004 (both days inclusive)

Dividend Payment:

Dividend will be paid during the month of August, 2004 subject to the approval of the shareholders at the Annual General Meeting.

Listing of Shares on Stock Exchanges:

The equity shares of the Company are listed on The Stock Exchange, Mumbai (BSE), The National Stock Exchange of India Ltd (NSE) and included in the list of permitted securities in OTC Exchange of India. The Annual Listing fees for the year has been paid to BSE & NSE.

Delisting of Shares:

In terms of consent granted by the shareholders at the AGM held on 5th August, 2003, the equity shares of the company have been de-listed from Ahmedabad Stock Exchange (ASE) and Delhi Stock Exchange Assn Ltd (DSE) on receipt of approval letter dated 9th October, 2003 from ASE and letter dated 14th November, 2003 from DSE.

Stock Codes:

Name of the Stock Exchange	Stock Code
The Stock Exchange, Mumbai	500331
The National Stock Exchange of India Ltd	PIDILITIND

Market Price Data:

Share prices during the year 2003-2004 at **NSE** for one equity share of Rs.10 each were as under:

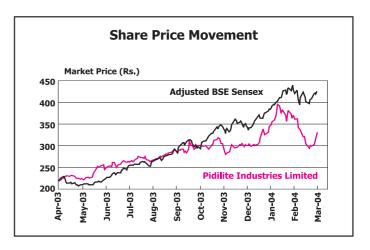
	Share Price (Rs)		
Month	High	Low	
April, 2003	245.00	217.00	
May, 2003	260.00	219.40	
June, 2003	272.40	247.00	
July, 2003	285.00	260.00	
August, 2003	299.80	266.00	
September, 2003	324.00	281.00	
October, 2003	325.50	268.00	
November, 2003	313.85	286.05	
December, 2003	405.00	300.10	
January, 2004	391.40	304.05	
February, 2004	380.00	286.10	
March, 2004	340.00	286.00	

Share prices during the year 2003-2004 at **BSE** for one equity share of Rs.10 each were as under:

	Share I	rice (Rs)	
Month	High	Low	
April, 2003	231.00	210.05	
May, 2003	259.00	220.10	
June, 2003	272.00	250.00	
July, 2003	284.00	258.00	
August, 2003	299.80	268.00	
September, 2003	325.00	280.10	
October, 2003	335.00	268.90	
November, 2003	314.95	282.60	
December, 2003	415.00	296.95	
January, 2004	398.00	304.00	
February, 2004	361.00	285.00	
March, 2004	342.00	281.00	

Stock Performance:

The performance of the Company in comparison to BSE sensex is given in the Chart below:



Registrar & Share Transfer Agent:

M/s. Tata Share Registry Limited Unit: Pidilite Industries Limited Army & Navy Building, 148, Mahatma Gandhi Road, Fort, Mumbai 400 001. Tel: 022 - 56568484

Fax: 022 - 56568494, 56568496 e-mail: csg-unit@tatashare.com website: www.tatashare.com



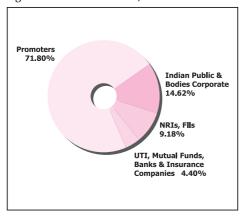
Share Transfer System:

The Company has delegated the authority to approve shares received for transfer in physical form as under:

No of shares	Authorisation given to	
upto 2000	M/s. Tata Share Registry Limited	
upto 10000	Any one of the Sarva Shri B.K. Parekh,	
	S.K. Parekh, M.B. Parekh, Directors or in their	
	absence, the Company Secretary.	
above 10000	Share Transfer Committee comprising of the	
	Directors viz, Sarva Shri B.K. Parekh,	
	S.K. Parekh, N.K. Parekh and R.M. Gandhi.	

Presently the share transfers which are received in physical form are processed and the share certificates duly transferred are returned generally within a period of 15 days from the date of receipt, subject to the documents being valid and complete in all respects.

Shareholding Pattern as on 31st March, 2004:



Dematerialisation of shares & liquidity:

As on 31st March, 2004, 97.1% of total equity shares of the Company were held in dematerialised form with National Securities Depository Ltd. and Central Depository Services (India) Ltd. The Company's equity shares are required to be compulsorily traded in the dematerialised form. The shares are available for dematerialisation under ISIN INE318A01018. Requests for dematerialisation of shares are processed and generally confirmed within 15 days of receipt.

Outstanding GDRs/ADRs/Warrants/Convertible instruments:

The Company has no outstanding GDRs/ADRs/Warrants or any Convertible instruments.

Plant Locations:

Mahad, Panvel and Taloja (Maharashtra), Vapi (Gujarat) and Daman (Union Territory of India).

Address for Correspondence:

Registered Office

Regent Chambers, 7th floor

Jamnalal Bajaj Marg,

208, Nariman Point,

Mumbai 400 021.

Tel No: 022-22822708

Fax No: 022-22043969

Corporate Secretarial/Investors' Assistance Department:

The Company's Secretarial Department headed by Shri P.C. Patel, Sr. Vice President & Secretary, is situated at the Registered Office mentioned above. Shareholders/Investors may contact Shri P.C. Patel or Shri K.S. Krishnan at the Registered Office in Mumbai for any assistance they may need.



CONSOLIDATED FINANCIAL STATEMENTS



PIDILITE INDUSTRIES LIMITED

Auditors' Report

To:

The Board of Directors of

PIDILITE INDUSTRIES LIMITED

Auditors' report to the Board of Directors of **Pidilite Industries Limited** on the consolidated financial statements of Pidilite Industries Limited and its subsidiary:-

We have examined the attached consolidated balance sheet of Pidilite Industries Limited (PIL) and its subsidiary as at 31st March 2004, the consolidated Profit and Loss Account for the year ended on that date, annexed thereto and the consolidated cash flow statement for the year ended as on that date.

These financial statements are the responsibility of the PIL management. Our responsibility is to express an opinion on these financial statements based on our audit. We conducted our audit in accordance with generally accepted auditing standards in India. These standards require that we plan and perform the audit to obtain reasonable assurance as to whether the financial statements are prepared, in all material respects, in accordance with an identified financial reporting framework and are free of material misstatements. An audit includes, examining on a test basis, evidence supporting the amounts and disclosures in the financial statements. An audit also includes assessing the accounting principles used and significant estimates made by Management, as well as evaluating the overall financial statements. We believe that our audit provides a reasonable basis for our opinion.

We did not audit the financial statements of the subsidiary, whose financial statements reflect total assets of Rs. 69.24 lacs as at 31st March, 2004 and total revenues of Rs. 0.12 lacs for the year ended on that date. These financial statements have been audited by other chartered accountants whose report has been furnished to us, and in our opinion, in so far as it relates to the amounts included in respect of the subsidiary, is based solely on the report of the other chartered accountants.

We report that the consolidated financial statements have been prepared by the Company in accordance with the requirements of Accounting Standard (AS) 21, on "Consolidated Financial Statements", issued by the Institute of Chartered Accountants of India and on the basis of the separate audited financial statements of Pidilite Industries Limited and its subsidiary included in the consolidated financial statements.

On the basis of the information and explanations given to us and on the consideration of the separate audit reports on individual audited financial statements of Pidilite Industries Limited and its aforesaid subsidiary, we are of the opinion that:

- a) the Consolidated Balance Sheet gives a true and fair view of the consolidated state of affairs of Pidilite Industries Limited and its subsidiary as at 31st March, 2004 and
- b) the consolidated Profit and Loss Account gives a true and fair view of the consolidated results of operations of Pidilite Industries Limited and its subsidiary for the year ended on that date
- c) in case of consolidated cash flow statement, of the consolidated cash flows of the Company and its subsidiary for the year ended on that date

For HARIBHAKTI & CO.
Chartered Accountants
CHETAN DESAI
Partner
Membership No. 17000

Mumbai

Date: 22nd May, 2004



PIDILITE INDUSTRIES LIMITED

				(Rs. in Lacs
			As at	As a
Sched	ule		31st March, 2004	31st March, 2003
I. SOURCES OF FUNDS				
Shareholders' Funds:				
a. Capital 1		25,24.00		25,24.00
b. Reserves and Surplus 2		2,89,61.41		2,51,44.20
	_		2 14 05 41	2.76.69.20
2. Loan Funds :			3,14,85.41	2,76,68.20
a. Secured Loans 3		19,63.50		15,07.32
b. Unsecured Loans 4		36,59.54		26,56.73
b. Orisecured Edulis	-	30,37.34	56.23.04	41,64.05
3. Deferred Tax Liability (Net)			30,08.93	29,31.24
TOTAL			4,01,17.38	3,47,63.49
II. APPLICATION OF FUNDS				
1. Fixed Assets: 5				
a. Gross Block		3,41,26.26		3,06,90.89
b. Less: Depreciation		1,37,16.49		1,12,12.49
c. Less: Lease Adjustment	_	5.61		4.10
d. Net Block		2,04,04.16		1,94,74.2
e. Capital work in progress	_	14,37.55		7,27.5
			2,18,41.71	2,02,01.79
2. Investments (Net) 6			19,14.82	19,42.65
3. Current Assets, Loans and Advances 7				
a. Inventories		1,04,78.65		86,01.35
b. Sundry Debtors		97,19.53		82,03.65
c. Cash and Bank Balances		7,50.87		7,10.79
d. Other Current Assets		1,89.50		1,63.5
e. Loans and Advances	_	31,18.77		28,96.03
		2,42,57.32		2,05,75.3
Less: Current Liabilities and Provisions 8				
a. Liabilities		54,63.21		55,90.0
b. Provisions	-	25,33.09		23,68.93
N. C	-	79,96.30	4 / 4 / 4 / 4	79,58.9
Net Current Assets			1,62,61.02	1,26,16.42
Miscellaneous Expenditure (To the extent not written off or adjusted)				
VRS compensation - Refer Note 1 (viii) of schedule 1	2		97.20	
Preliminary Expenses	_		2.63	2.60
TOTAL			4.01.17.38	3,47,63.49
•				
Notes forming part of Accounts	12			
AS DED OVER DEPONE OF EVERY DATE		ron :-	ID ON I DELLI	OF #11F DO :
AS PER OUR REPORT OF EVEN DATE		FOR Al	ND ON BEHALF	
For HARIBHAKTI & CO. Chartered Accountants				B.K. PAREKE Chairman
CHETAN DESAI (Partner)				S.K. PAREKI Vice Chairman
()				

CONSOLIDATED PROFIT AND LOSS ACCOUNT FOR THE YEAR ENDED 31 ST MARCH, 2004								
31 WIAKCII, 2004				(Rs. in Lacs)				
	Schedu	le		Previous Year				
DICONE.								
INCOME								
Sales		7,55,77.30		6,62,13.54				
Less: Excise Duty		1,01,94.67		87,83.82				
Net Sales			6,53,82.63	5,74,29.72				
Other Income	9		8,96.88	5,69.76				
EVENIDIEURE			6,62,79.51	5,79,99.48				
EXPENDITURE								
Materials	10	3,44,62.63		2,94,42.27				
Other Expenses	11	2,01,07.85		1,72,88.88				
Depreciation		25,50.22		22,53.01				
			5,71,20.70	4,89,84.16				
Profit Before Taxation			91,58.81	90,15.32				
Provision for Current Taxation			29,40.03	29,50.02				
Deferred Taxation			77.69	1,35.74				
Profit for the Year			61,41.09	59,29.56				
Share of Profit/(Loss) in Associate Company	for the year		(45.97)	(2,37.60)				
Prior year Tax provision written back (Net)			-	(0.02)				
Balance brought forward from previous year			27,41.69	17,86.24				
Share of undistributed profits of Associate C	ompany		-	7,99.05				
for prior years till 31st march 2002.								
Profit available for appropriation			88,36.81	82,77.23				
Proposed Dividend			20,19.20	18,93.00				
Corporate Tax on Dividend			2,58.71	2,42.54				
			22,77.91	21,35.54				
Transfer to General Reserve			34,00.00	34,00.00				
Balance carried to Balance Sheet			31,58.90	27,41.69				
Earnings Per Share: (Refer Note 13 of Sch	edule 12)							
Basic and Diluted (Rs.)			24.33	23.49				
Notes forming part of Accounts	12							
AS PER OUR REPORT OF EVEN DATE		FOR AND	OON BEHALFO	FTHE BOARD				
For HARIBHAKTI & CO. Chartered Accountants				B.K. PAREKH Chairman				
CHETAN DESAI (Partner)				S.K. PAREKH Vice Chairman				
Mumbai Date: 22 nd May, 2004		P.C.PATEL Sr. Vice President & Secret		M.B. PAREKH naging Director				

Schedule Numbers 1 to 12 annexed to and forming part of the Balance Sheet as at 31st March, 2004 and Profit and Loss Account for the year ended 31st March, 2004								
		(Rs. in Lacs)						
	As at	As at						
	31st March,2004	31st March 2003						
SCHEDULE - 1								
SHARE CAPITAL								
Authorised 2,75,00,000 Equity Shares of Rs. 10 each	27,50.00	27,50.00						
25,00,000 Unclassified Shares of Rs. 10 each	2,50.00	2,50.00						
TOTAL	30,00.00	30,00.00						
Issued, Subscribed and Paid up		-						
2,52,39,400 Equity Shares of Rs. 10 each, fully paid-up (Notes 1 and 2)	25,23.94	25,23.94						
Bonus Shares Issue Suspense Account (Note 3)	0.06	0.06						
TOTAL	25,24.00	25,24.00						
NOTES: Out of the above		-						
 7,47,588 Equity Shares of Rs.10 each have been issued for consideration other than cash pursuant to various schemes of amalgamation during earlier years. 								
 2, 2,26,42,034 Equity Shares of Rs.10 each have been allotted as fully paid-up Bonus Shares by way of capitalisation of General Reserve, Share Premium Account and Capital Redemption Reserve. 								
3. Bonus Shares Issue Suspense Account pertains to issue of 600 fully paid-up Bor dispute for title of Shares.	nus Shares pending	settlement of						
SCHEDULE - 2								
RESERVES AND SURPLUS								
Capital Reserve								
Balance as per last Balance Sheet	33.70	33.70						
Cash Subsidy Reserve								
Balance as per last Balance Sheet	74.74	74.74						
Special Reserve								
Balance as per last Balance Sheet	11.89	11.89						
General Reserve								
Balance as per last Balance Sheet 2,22,82.18		1,88,82.18						
Add: Transferred from Profit and Loss Account 34,00.00		34,00.00						
		2 22 22 42						
D. C. LY	2,56,82.18	2,22,82.18						
Profit and Loss Account	31,58.90	27,41.69						
TOTAL	2,89,61.41	2,51,44.20						



(Rs. in Lacs)

31st March,2004

 $31^{st}\,March\,2003$

SCHEDULE -3

SECURED LOANS

Working Capital loans from Banks (including Working Capital Demand Loan) 19,63.50

15,07.32

TOTAL

19,63.50

36,59.54

15,07.32

Working Capital Loans from Banks are secured by hypothecation of stock of Raw Materials, Finished Goods,

Packing Material, Stock in Process and Book Debts. Further, these loans are collaterally secured by way of second charge on the entire plant and machinery of the Company and land and building of the Company's unit at Kondivita, Mumbai.

SCHEDULE - 4

UNSECURED LOANS

Interest free Sales Tax loan from Government of Gujarat 14.49 19.20 16,45.05 12,05.03 Interest free Sales Tax loan from Government of Maharashtra Commercial Paper 20,00.00 Foreign Currency Loan from Banks

TOTAL

14,32.50

26,56.73

Amount due within one year Rs. 20,04.71 Lacs (Rs.14,37.21 Lacs)

SCHEDULE - 5

(Rs. in Lacs) FIXED ASSETS

		GRO	OSS BLOCK			Ι	DEPRECIATION			N	ET BLOCK
PARTICULARS	As at	Additions/	Deduc-	As at	As at	Provided	Deductions/	As at	Lease	As at	As at
	1.4.2003	Adjust-	tions/	31.3.2004	1.4.2003	during	Adjust-	31.3.2004	Adjust-	31.3.2004	31.3.2003
		ments	Adjust-			the year	ments		ment		
			ments						Account		
Goodwill	5,19.00	0.25	-	5,19.25	1,71.29	84.78	-	2,56.07	_	2,63.18	3,47.71
Freehold Land	6,17.48	-	-	6,17.48	-	-	-	-	-	6,17.48	6,17.48
Leasehold Land	2,81.11	95.30	-	3,76.41	14.30	2.59	-	16.89	-	3,59.52	2,66.81
Buildings	48,85,07	7,19.37	-	56,04.44	9,25.46	1,52.81	-	10,78.27	-	45,26.17	39,59.62
Plant and Machinery	1,73,04.90	23,57.08	10.22	1,96,51.76	80,80.00	16,61.52	(2.36)	97,39.16	-	99,12.60	92,24.89
Trademark	47,56.99	0.25	-	47,57.24	11,31.08	4,75.72	_	16,06.80	-	31,50.44	36,25.91
Copyrights	99.52	-	-	99.52	22.34	9.95	-	32.29	-	67.23	77.18
Furniture & Fixtures	11,44.67	1,64.59	1.04	13,08.22	3,81.91	76.66	(0.21)	4,58.36	-	8,49.86	7,62.76
Vehicles	6,84.86	1,63.26	40.37	8,07.75	2,42.87	64.01	(24.16)	2,82.72	-	5,25.03	4,41.99
Capital Expenditure on											
Scientific Research:											
– Buildings	14.84	-	-	14.84	7.02	0.48	-	7.50	_	7.34	7.82
- Plant and Machinery	2,80.62	11.75	-	2,92.37	1,73.49	15.69	-	1,89.18	_	1,03.19	1,07.13
- Furniture and Fixtures	30.65	-	-	30.65	7.92	1.94	-	9.86	_	20.79	22.73
Assets given on Lease											
Plant and Machinery	56.98	-	24.85	32.13	43.94	3.33	(19.49)	27.78	(3.12)	1.23	11.71
Vehicles	14.20	-	-	14.20	10.87	0.74	-	11.61	(2.49)	0.10	0.50
Total	3,06,90.89	35,11.85	76.48	3,41,26.26	1,12,12.49	25,50.22	(46.22)	1,37,16.49	(5.61)	2,04,04.16	1,94,74.24
Previous Year	2,72,94.27	37,10.63	3,14.01	3,06,90.89	91,91.48	22,53.01	(2,32.00)	1,12,12.49	(4.16)		
		<u>[</u>		1	<u> </u>	1	1	Ī		-	
Capital work in progress inclu	ıding çapital advaı	nces								14.37.55	7,27,55

Capital work in progress including capital advances

2,18,41.71 2,02,01.79



		(Rs. in Lacs)	
200	As at	As at	
SCHEDULE - 6	March, 2004	31st March, 2003	c) Cash and Bank E
LONG TERM INVESTMENTS (AT COST)			Cash and cheque
I. In Government Securities (Unquoted)			Remittances in to
6 and 7 Years National Savings Certificates	1.61	1.63	Bank Balances:
(Deposited with Government Departments, Bombay Municipal Corporation, Reliance Energy Ltd.)			With schedul In Current A
II. In Equity Shares (Fully paid)			In Deposit
a) Quoted			Others:
Trade:			In Fixed Deposit
74,51,540 Equity Shares of Rs. 10 each of Vinyl Chemicals (India) Ltd.	11,78.34	11,78.34	[Maximum outst
Add: Adjustment for valuation of investment in Vinyl Chemicals (India) Ltd. (Refer note 14 of Schedule 12)			Rs. 0.30 Lacs (Rs.
Goodwill (net) arising at the time of acquisition of shares	(95.24)	(95.24)	d) Other Current A
Share of undistributed profits / losses in prior years up to 31st March 2003	5,61.45	7,99.05	Interest Accrued
Share of loss for current year	(45.97)	(2,37.60)	Claims Receivab
	15,98.58	16,44.55	
Others:			B) Loans and Adva
 3,594 (4,600) Equity Shares of Rs. 10 each of Hindustan Adhesives Ltd. 14,400 (16,400) Equity Shares of Rs. 10 each of Hindustan Organic Chemicals 	0.87 s Ltd. 7.20	1.13 8.20	(Unsecured, cons Advances recove
4,188 Equity Shares of Rs. 10 each of Indian Petrochemicals Corporation Ltd.		7.74	value to be receiv
2,000 Equity Shares of Rs. 10 each of Jindal Vijaynagar Steel Ltd. (Rs. 5 paid p		0.10	Advance Paymer
 1,21,300 Equity Shares of Rs. 10 each of Pal Peugeot Ltd. 	12.13	12.13	Loans and Adva
 2,22,542 (1,69,942) Equity Shares of Rs. 10 each of Indian Overseas Bank Ltd. 		16.99	Deposits
 61,900 (62,700) Equity Shares of Rs. 10 each of Menon Pistons Ltd. 	43.74	44.30	Balances with Ce
TOTAL - II (a)	16,99.98	17,35.14	
[Market Value Rs. 789.95 Lacs (420.49 Lacs)] b) Unquoted (Fully paid)			SCHEDULE -
40 Equity Shares of Rs. 50 each of Regent Chambers	0.02	0.02	CURRENT LIABIL
Premises Co-op. Society Ltd.			A)Current Liabilitie
 25 Equity Shares of Rs. 10 each of New Usha Nagar 	0.01	0.01	Acceptances
Co-op. Housing Society Ltd.		50.06	Sundry Creditors
 2,00,200 Equity Shares of Rs. 10 each of Enjayes Spices & Chemicals Oil Ltd 	52.86	52.86	Small Scale Indu Others
628 Equity Shares of Rs. 100 each of Jawahar Co-op. Industrial Estate Ltd.	0.62	0.62	Others
2,275 Equity Shares of Rs. 1 each of Himalaya House Company Ltd.	0.02	0.02	Dealers' Deposits
TOTAL - II (b)	53.53	53.53	Investor Education
III. In Units of Mutual Fund (Unquoted)			by the following
400 Units of Rs. 70,000 each of Infinity Venture India Fund (Rs. 65,000 per unit paid up)	2,60.00	2,60.00	Unclaimed Divid Other Liabilities
 (Rs. 65,000 per unit paid-up) Nil (19,748.458) Growth Plan Units of Rs.10 each of Grindlays 	_	2.36	Other Liabilities
S.S.Income Fund.			B) Provisions
TOTAL	2,60.00	2,62.36	For Leave encash
TOTAL: $I + II(a) + II(b) + III$	20,15.12	20,52.66	For Non Perform
Less: Diminution in value of Investments	1,00.30	1,10.01	Dividends:
TOTAL	19,14.82	19,42.65	Proposed Div Corporate Ta
Investments purchased and sold during the year other than shown above:		(Units)	Corporate la
	Purchased	Sold	
Units of Prudential ICICI Mutual Fund Liquid Plan Dividend Option	5528533.474	5528533.474	
<u>.</u>	27889287.758	27889287.758	
	2683649.422	2683649.422	
Units of DSP Merryl Lynch Mutual Fund Liquidity Fund (Dividend Option) 1 Units of Templeton Mutual Fund	13724905.670 55567.663	13724905.670 55567.663	SCHEDULE -
	6305422.001	6305422.001	OTHER INCOME
	5398970.707	5398970.707	Interest received (G
			[Tax deducted at so
SCHEDULE - 7			Dividend received:
CURRENT ASSETS, LOANS AND ADVANCES			Other than long to
A)Current Assets a) Inventories (As valued and certified by the Management)			Export Incentives Profit on sale of Inve
Consumable Stores and Spares, etc. 72.36		75.34	Miscellaneous
Raw Materials 38,85.39		34,22.60	
Goods in Process 3,54.87		3,08.46	
Finished Goods 47,13.35		36,55.76	
Traded Goods 7,33.37		5,01.58	
Packing Materials 7,19.31	1 04 79 65	6,37.61	
b) Sundry Debtors (Unsecured)	1,04,78.65	86,01.35	
Over six months			
Considered good 2,06.87		2,37.71	
Considered doubtful -		31.73	
		79,65.94	H
Others, considered good 95,12.66			11
Others, considered good 95,12.66 97,19.53		82,35.38	
Others, considered good 95,12.66	97,19.53	82,35.38 31.73 82,03.65	

Γ					(Rs. in Lacs)
l				As at	As at
ı				31st March, 2004	31st March, 2003
() Cash and Bank Balances				
ı	Cash and cheques on hand		2,98.32		2,51.00
ı	Remittances in transit		2.11		4.63
ı	Bank Balances:				
ı	With scheduled banks:		1 10 21		4 52 02
ı	In Current Accounts In Deposit		4,49.21 0.93		4,53.93 0.93
ı	Others:		0.93		0.93
ı	In Fixed Deposit with Municipal Co-op. Bank Ltd.		0.30		0.30
ı	[Maximum outstanding during the year		0.00		0.00
ı	Rs. 0.30 Lacs (Rs. 0.30 Lacs)]				
П	(111111)			7,50.87	7,10.79
	I) Other Current Assets			,-	,,,,,,
ı	Interest Accrued on Investments		0.68		0.17
ı	Claims Receivable		1,88.82		1,63.37
ı				1,89.50	1,63.54
I	3) Loans and Advances				
ı	(Unsecured, considered good)				
ı	Advances recoverable in cash or in kind or for				
ı	value to be received		10,12.23		11,43.44
ı	Advance Payment of Taxes (Net of Provisions)		12,60.13		10,80.22
ı	Loans and Advances to Staff		2,74.00		2,99.20
ı	Deposits		2,66.54		2,35.91
ı	Balances with Central Excise Department		3,05.87		1,37.26
ı				31,18.77	28,96.03
١,	CHEDITE	TOTAL		2,42,57.32	2,05,75.36
	SCHEDULE - 8				
П	CURRENT LIABILITIES AND PROVISIONS				
	A)Current Liabilities			1 50 11	1 25 20
П	Acceptances Sundry Creditors (Refer Note: 2 of Schedule 12)			1,70.11	1,35.29
П	Small Scale Industrial Undertakings		0.53		1.18
П	Others		36,70.24		40,39.32
П	Otters		30,70.24	36,70.77	40,40.50
П	Dealers' Deposits			9,85.55	8,67.17
П	Investor Education and Protection Fund shall be cre	dited		3,00.00	0,07.17
П	by the following to the extent required as and when				
П	Unclaimed Dividends			33.09	30.68
ı	Other Liabilities			6,03.69	5,16.37
ı				54,63.21	55,90.01
I	3) Provisions			ŕ	
ı	For Leave encashment			2,55.18	2,27.12
ı	For Non Performing/Substandard assets			-	6.27
П	Dividends:				
П	Proposed Dividend		20,19.20		18,93.00
П	Corporate Tax on Dividend		2,58.71		2,42.54
ı				22,77.91	21,35.54
ı				25,33.09	23,68.93
ı		TOTAL		79,96.30	79,58.94
ı					
					(Rs. in Lacs)
1	CHEDINE				Previous year
	SCHEDULE - 9				
1	OTHER INCOME				
	nterest received (Gross)			74.69	11.61
11	Tax deducted at source Rs. 5.89 Lacs (Rs. 1.79 Lacs)]				
l _I	Other than long term Investments			****	40.05
1.	Other than long term Investments			24.64	10.67
	Export Incentives Profit on sale of Investments (Net)			1,93.75 6.82	1,14.70 5.80
	discellaneous			5,96.98	4,26.98
ľ		TOTAL		8,96.88	5,69.76
				5,70.00	5,02.70
П					
П					
1					

				(Rs. in Lacs)
COLEDINE 10				Previous year
SCHEDULE - 10				
MATERIALS				
a. Raw Materials consumed Opening Stock		34,22.60		29,86.03
Add: Purchases		2,63,54.69		2,17,90.33
Add.1 diglases	-	2,97,77.29		2,47,76.36
Less: Closing Stock		38,85.39		34,22.60
Less. Closing Stock	-	30,03.33	2,58,91.90	2,13,53.76
b. (Increase)/Decrease in Stocks			2,00,51.50	2,10,000
Closing Stock				
Goods in Process		3,54.87		3,08.46
Finished Goods		47,13.35		36,55.76
Thistee Goods	-	50,68.22		39,64.22
Less: Opening Stock		30,00122		0,,01.22
Goods in Process		3,08.46		2,97.94
Finished Goods		36,55.76		34,57.72
	-	39,64.22		37,55.66
		v-, <u>-</u>	(11,04.00)	(2,08.56)
c. Packing Materials consumed			74,71.35	60,28.65
d. Cost of Traded Goods			,	00,2000
Opening Stock		5,01.58		6,14.61
Add: Purchases		24,35.17		21,55.39
	-	29,36.75		27,70.00
Less: Closing Stock		7,33.37		5,01.58
0	-		22,03.38	22,68.42
	TOTAL		3,44,62.63	2,94,42.27
SCHEDULE - 11				
OTHER EXPENSES				
Stores and Spares consumed			3,63.12	2,86.73
Clearing, Forwarding, Octroi Duty etc.			21,94.90	17,55.34
Central Excise Duty			1,83.33	58.75
Power and Fuel			8,12.85	7,81.81
Water Charges			90.86	89.97
Employees' Emoluments :				
[Refer Notes 1(vi), (vii), (viii), 6 and 7 of Schedule 12]				
Salaries, Wages, Bonus, Allowances etc.		44,66.00		36,91.51
Contribution to Provident and Other Funds		4,41.16		3,59.00
Welfare Expenses		6,91.02		6,43.64
1	-		55,98.18	46,94.15
Rent			2,52.63	1,78.61
Rates and Taxes			48.40	38.22
Insurance			2,43.55	1,98.45
Licence fees			4.33	4.98
Repairs				
Buildings		97.14		88.78
Machinery		1,96.11		2,04.39
Others		1,01.65		81.91
	-		3,94.90	3,75.08
Directors' Fees			1.38	1.00
Advertisement and Publicity			36,26.89	32,58.54
Legal and Professional fees			6,86.30	4,29.25
Communication Expenses			3,37.45	3,22.76
Printing and Stationery			1,23.03	1,17.37
Travelling & Conveyance Expenses			15,02.70	11,98.81
Bad Debts / Provision for Doubtful Debts			37.79	94.11
Processing and Packing Charges			17,53.37	14,93.21
Bank Charges			1,86.53	1,80.66
Commission & Brokerage			1,32.56	77.59
Miscellaneous expenses			12,55.90	12,24.24
Scientific Research and Development Expenditure			24.05	16.46
[Refer Note 1(iv) of Schedule 12]				
Remuneration to Auditors				
Audit Fees		10.81		10.09
For Other Services		9.97		7.75
	-		20.78	17.84
Donations			31.02	43.55
Diminution in Value of Investments			1.20	18.89
[Refer Note 1(v) of Schedule 12]				
Loss on Fixed Assets Sold/Discarded (Net)			15.20	30.61
Interest			1,84.65	3,01.90
	TOTAL		2,01,07.85	1,72,88.88
			,,5,100	

SCHEDULE - 12

NOTES ON ACCOUNTS

- . SIGNIFICANT ACCOUNTING POLICIES
- i) System of accounting
- The Company follows accrual system of accounting. Claims which are not of material nature/refunds of insurance, octroi duty, customs duty etc, are accounted for when no significant uncertainties are attached to their eventual receipt.
- ii) Fixed Assets and Depreciation
- a) Tangible assets are stated at cost.
- b) The Company provides depreciation as under
- For assets acquired up to 30.6.1987, on Straight Line Method (SLM) basis, except certain assets for which written down value (WDV) basis is adopted at rates equivalent to the rates specified in Income-Tax Act, 1961.
- For assets acquired after 30.6.1987 & before 31.3.1993, on SLM basis at rates specified in Schedule XIV of the Companies Act, 1956.
- 3) For assets acquired after 31.3.1993, on SLM basis as per new rates prescribed under Schedule XIV vide notification No. GSR 756 (E) dated 16.12.1993 issued by the Department of Company Affairs.
- 4) The Company provides pro-rata depreciation for additions made during the year except for assets less than Rs. 5,000, for which depreciation has been provided at hundred percent.
- 5) The Goodwill acquired by the Company is depreciated over a period of 5 years on SLM ba
- 6) The Trademarks and Copyrights acquired by the Company are depreciated over a period of 10 years on SLM
- iii)Method of Valuation of Inventories:

 Raw and Packing materials are valued at lower of cost or net realisable value where cost is arrived at on weighted average basis. Goods in process, finished goods and traded goods are valued at cost or net realisable value, whichever is lower and consumable stores and spares are valued at cost or net realisable value as estimated by the Management whichever is lower.
- iv) Scientific Research and Development Expenditure
- a) Capital Expenditure is shown separately in Fixed Assets.
- Revenue expenses including depreciation except expenditure specifically shown, are charged to respective heads of accounts.
- v) Investments: Investments are stated at Cost. Diminution of permanent nature in the value of investments (other than long term strategic Investment) is provided for.
- vi)Gratuity:

 Payment for present liability of future payment of Gratuity is being made to approved Gratuity Fund which fully covers the same under cash accumulation policy of the Life Insurance Corporation of India and the same is charged to Profit and Loss Account for the year. vii) Leave Encashment Entitlement:

 Liability in respect of leave encashment entitlement, in accordance with the policies of the Company, is provided for based on valuations by an independent actuary.
- (iii) Deferred Revenue Expenditure:
 Voluntary Retirement Scheme (VRS) compensation is amortised over a period of five years
- ix) Foreign Currency Transactions are recorded at the exchange rates prevailing on the date of the transaction. Foreign currency assets and liabilities are restated at rates ruling at the year end. Exchange differences relating to fixed assets are adjusted in the cost of the asset. Any other exchange differences are dealt with in the Profit & Loss Account.
- x) The Company is entitled to sell sales tax deferment benefits under Maharashtra Energy Development Agency (Windmill Projects) Package Scheme of incentives under the Bombay Sales Tax Act, 1959. Short fall in the realisation of sale of such benefits to third parties are charged fully in the year of sale.
- The names of small scale industries to unitude parties are charged fully in the year of sale.

 The names of small scale industries to whom the Company owes an amount which is outstanding for more than 30 days at the Balance Sheet date are M/s Contech Instruments Limited, and M/s Pravin Engineers. The above information and that given in Schedule 8 "Liabilities" regarding small scale industrial undertakings has been determined to the extent such parties have been identified on the basis of information available with the Company.

		mpany.			
ı				(Rs. in Lacs)	
ı				As at	As at
ı				31st March, 2004	31st March, 2003
3.	Co	ntingent liabilities not provided for:			
ı	i)	Guarantees given by a Bank in favour of Government and o	others	3,74.05	2,49.47
	ii)	Guarantees given by Company		22,12.00	-
	iii)	Partly paid Shares and Units		20.10	1,40.10
	iv)	Disputed liabilities in respect of Income tax, Sales Tax and Excise & Customs (under appeal)	Central	10,98.35	2,75.18
4.		imated amount of contracts, net of advances, remaining be executed on capital account and not provided for		3,34.34	2,64.59
5.	Th	e net amount of exchange differences (credited) / debited to	P& L Account	(43.12)	(14.41)
6.		muneration to Directors: cludes benefits which are debited to respective expenses)			
ı	a.	Remuneration		1,75.15	1,46.39
	b.	Commission		2,01.17	1,98.29
	c.	Provident Fund Contribution		20.03	16.71
	d.	Other Perquisites		30.74	29.79
7.	Co	mputation of Net Profit for Commission Payable to Directors	;		
	in a	accordance with Section 198 of the Companies Act, 1956.			
ı	Pro	ofit as Per Profit and Loss Account before			
ı	Pro	ovision for taxation and commission to directors		93,59.98	92,14.82
	Ad	d: Directors' remuneration	1,75.15		1,46.39
		Contribution to Provident Fund	20.03		16.71
		Other Perquisites	30.74		29.79
				2,25.92	1,92.89
				95,85.90	94,07.71
ı	Les	ss: Profit on sale of investments		9.09	6.16
	Ne	t Profit for the year for the purpose of Directors' Commission	ı	95,76.81	94,01.55
	Co	mmission payable to Directors			
	a)	Managing Director, Joint Managing Director and			
		a Wholetime Director		1,87.17	1,84.29
	b)	Others		14.00	14.00
				2,01.17	1,98.29



	nnies Act, 19	956:							e VI to		
Details of I	-		-		tion and sale ES/STOCKS	_	ods manufac		De to Lead		
(Rs. in Lacs)											
Class of Goods ^A	Licensed Capacity	Installed Capacity	Opening Stock	Opening Stock	Production Meant for	Sales ^B	Sales ^B	Closing Stock	Closing Stock		
Goods	Capacity	Approx.	(Qty.)	(Rs.)	Sale (Qty.)	(Qty.)	(Rs.)	(Qty.)	(Rs.)		
December 16											
Dyestuffs MT	3,624	2,364	1,585	11,23.96	9,611 °	9,702	81,28.95	1,494	13,46.30		
	(3,624)	(2,364)	(141)	(5,41.80)	(9,616)	(8,172)	(71,88.04)	(1,585)			
KL			390 (463)	4,73.40 (7,34.47)	2,133 ^D (1,776)	2,097 (1,845.1)	48,09.18 (44,01.37)	426 (393.96)	5,19.82 (4,83.29)		
Chemicals											
MT	1,02,835 (1,02,835)	76,810 (76,810)	3,191 (3.458)	15,42.22 (16,18.87)	64,988 ^E (53,920)	63,693 (54,186)	4,33,11.55 (3,79,01.76)	4,486 (3,191.42)			
KL	19,260	15,660	799	5,05.66	13,930 ^F	13,571	1,15,73.43	1,158			
	(19,260)	(15,660)	(878)	(5,62.58)	(11,389)	(11,468)	(98,49.34)	(799.46)			
Others Nos	. lacs		22.21	1,08.78	2,92.91	2,85.44	14,09.81 (9,22.62)	29.68	,		
Traded Goo	ods		(-)	(-) 5,59.71	(1,90.75)	(1,68.54)	63,07.70	(22.21)	(1,08.78) 7,33.37		
				(6,14.61)		_	(54,92.25)	_	(5,59.71)		
				43,13.73			7,55,40.62		54,46.72		
Notes:			=	(40,72.33)		=	(6,57,55.38)	=	(43,13.73)		
B Excluding C Includes 7, D Includes 2, E Includes 39 F Includes 82 Figures in	.875 Tonnes 133 KL (1,77 9,173 Tonne	(8,421 Toni 76 KL) prod s (28,225 To 5 KL) produ	nes) produ duced in to onnes) pro uced in the	nced in the he factory of duced in the factory of	factory of th of third party he factory of	iird party. y.					
ii(a) Value	of Imported	and Indian	anous Pau	r Matoriale	concumad a	and norcente	an thoronf				
ii(a) Value (or imported	and indige	enous Kav		consumed a	2002-03	ige thereor 2003	3-04	2002-03		
				Rs. in		Rs. in Lacs		%	%		
Imported				1,07,8		76,85.54		1.70	36.78		
Indigenous	s			2,58,5		2,08,94.31 *		8.30 0.00	100.00		
				2,00,0		2,00,71.01		=	100.00		
ii(b) Consu	mption of R	law Materia	als	0	2003-04		0	2002			
				Quar		Value s. in Lacs	Quan	MT	Value Rs. in Lacs		
Vinyl Acet Miscellane	ate Monome	er		13	,652	56,97.49 2,01,59.02	11,	,243	43,23.24 1,65,71.06		
(None of w	which individual	dually acco	ount for								
niore train	10 / 0 01 10111	r consump	.1011)			2,58,56.51*		-	2,08,94.30*		
Note: * Net o	of Resale of	Raw Mater	ials Rs. 36	.68 Lacs (R	s. 4,58.16 La	cs)		=			
								(Rs. in Lacs)		
						2003-04			2002-03		
iii.C.I.F. Value Raw Mate	-	3				85,08.14			59,36.17		
Capital Go						29.73			74.49		
Others						9,29.10		_	6,37.60		
iv. Expenditu	re in Foreign	n Currency			_	94,66.97		=	66,48.26		
Foreign tra						1,62.97			1,29.17		
Profession	al Fees					1,07.08			41.40		
Others					_	1,88.38 4,58.43		-	1,35.62 3,06.19		
v. Earnings in	_	xchange			_			=			
FOB Value Royalty	of Exports					40,72.25 7.93			36,76.36 23.58		
Others						7.94			10.94		
					_	40,88.12		-	37,10.88		
9. Segment re	eporting:								Rs. in Lacs)		
Business Seg	gments					Consum & Bazaa Produc	ar Pro		Total		
REVENUE											
External sales	s					5,55,89.1		88.14	7,55,77.30		
	. D					(4,77,80.6		90.57	(6,62,13.54) 20,96.18		
Inter Seamon											
Inter Segmen	it Kevenue					5.6 (8.0)		95.43)	(15,03.48)		
Total Revenu							5) (14,9 77 2,20 ,	95.43) 78.71			

Business Segments			Consum & Baza	er Industrial ar Products	(Rs. in Lacs) Total
Segment Results			Produc 1,17,05.	ts	1,35,49.36
Unallocated Corporate Expenses			(1,11,54.5	7) (16,52.50)	(1,28,07.07) 49,56.85
					(41,67.99) 6,05.65
Unallocated Corporate Income					(4,18.26)
Operating Profit					91,98.16 (90,57.34)
Interest expenses					1,84.65 (3,01.90)
Interest / Dividend Income					99.33 (22.28)
Income Tax (Provision for Taxation and I	Deferred taxati	ion)			30,17.72
Net Profit					(30,85.76) 60,95.12
OTHER INFORMATION					(56,91.96)
Segment Assets			2,14,43. (1,79,63.8		3,28,65.79 (2,91,88.52)
Unallocated Corporate assets					1,52,47.89 (1,35,33.91)
Total Assets					4,81,13.68
Segment Liabilities			23,51.	72 13,18.95	(4,27,22.43) 36,70.67
Unallocated Corporate Liabilities			(22,06.1	5) (12,04.34)	(34,10.49) 43,25.63
Total Liabilities					(45,48.45) 79,96.30
			20,80.	16 2.52.46	(79,58.94)
Capital Expenditure			(23,23.0		24,33.62 (27,41.65)
Unallocated Corporate Capital Expendit	ure				10,78.23 (9,68.98)
Depreciation			9,52. (7,60.9		16,40.91 (15,38.90)
INFORMATION ABOUT GEOGRAPHI Geographical Segments		NTS dia	Other Co	ıntries	Total
	Current Year	Previous Year		Previous Cu	rrent Previous Year Year
Sales Revenue Carrying amount of Segment Assets	7,10,67.58	6,21,92.49	45,09.72	40,21.05 7,55,3	77.30 6,62,13.54
	4.69.77.22	4.20.37.02			13.68 4.27.22.43
Additions to Fixed Assets and Intangible Assets	4,69,77.22 35,11.85	4,20,37.02 37,10.63	11,36.46	6,85.41 4,81 ,	13.68 4,27,22.43 11.85 37,10.63
Additions to Fixed Assets and Intangible Assets 10. Deferred Taxation:				6,85.41 4,81 ,	
Intangible Assets	35,11.85	37,10.63	11,36.46	6,85.41 4,81,	11.85 37,10.63 nents of deferred
Intangible Assets 10. Deferred Taxation: Out of the net deferred tax liability of	35,11.85	37,10.63	11,36.46 - March, 2004,	6,85.41 4,81, ; - 35, the major compo	nents of deferred (Rs. in Lacs) Carried as at
Intangible Assets 10. Deferred Taxation: Out of the net deferred tax liability of tax balances are set out below: Deferred Tax Liability	35,11.85 Rs.30,08.93 la	37,10.63	11,36.46 — March, 2004, Upto 31.03.2003	6,85.41 4,81,: - 35,: the major compo During the year 2003-04	11.85 37,10.63 nents of deferred (Rs. in Lacs) Carried as at 31.03.2004
Intangible Assets 10. Deferred Taxation: Out of the net deferred tax liability of tax balances are set out below:	35,11.85 Rs.30,08.93 la	37,10.63	11,36.46 — March, 2004, Upto 31.03.2003 30,14.93	6,85.41 4,81,7 - 35,7 the major compo During the year 2003-04 73.98	11.85 37,10.63 nents of deferred (Rs. in Lacs) Carried as at 31.03.2004 30,88.91
Intangible Assets 10. Deferred Taxation: Out of the net deferred tax liability of tax balances are set out below: Deferred Tax Liability i) Difference between accounting tax Depreciation (Cumulative) Deferred Tax Assets	35,11.85 Rs.30,08.93 la	37,10.63	11,36.46 — March, 2004, 31.03.2003 30,14.93	6,85.41 4,81,7 - 35,7 the major compo During the year 2003-04 73.98 73.98	11.85 37,10.63 nents of deferred (Rs. in Lacs) Carried as at 31.03.2004
Intangible Assets 10. Deferred Taxation: Out of the net deferred tax liability of tax balances are set out below: Deferred Tax Liability i) Difference between accounting tax Depreciation (Cumulative)	35,11.85 Rs.30,08.93 la	37,10.63	11,36.46 — March, 2004, Upto 31.03.2003 30,14.93	6,85.41 4,81,7 - 35,7 the major compo During the year 2003-04 73.98	11.85 37,10.63 nents of deferred (Rs. in Lacs) Carried as at 31.03.2004 30,88.91
Intangible Assets 10. Deferred Taxation: Out of the net deferred tax liability of tax balances are set out below: Deferred Tax Liability i) Difference between accounting tax Depreciation (Cumulative) Deferred Tax Assets i) Provision for doubtful debts ii) Preliminary Expenses Amortissiii) Leave salary	35,11.85 Rs.30,08.93 la	37,10.63	11,36.46 ————————————————————————————————————	6,85.41 4,81,7 - 35,7 the major compo During the year 2003-04 73.98 (11.38) (2.93) 10.07	nents of deferred (Rs. in Lacs) Carried as at 31.03.2004 30,88.91 - 1.52 73.75
Intangible Assets 10. Deferred Taxation: Out of the net deferred tax liability of tax balances are set out below: Deferred Tax Liability i) Difference between accounting tax Depreciation (Cumulative) Deferred Tax Assets i) Provision for doubtful debts ii) Preliminary Expenses Amortiss	35,11.85 Rs.30,08.93 la	37,10.63	11,36.46 — March, 2004, 31.03.2003 30,14.93 30,14.93 11.38 4.45	6,85.41 4,81,7 - 35,7 the major compo During the year 2003-04 73.98 (11.38) (2.93)	nents of deferred (Rs. in Lacs) Carried as at 31.03.2004 30,88.91
Intangible Assets 10. Deferred Taxation: Out of the net deferred tax liability of tax balances are set out below: Deferred Tax Liability i) Difference between accounting tax Depreciation (Cumulative) Deferred Tax Assets i) Provision for doubtful debts ii) Preliminary Expenses Amortissiii) Leave salary	35,11.85 Rs.30,08.93 la	37,10.63	11,36.46 — March, 2004, 31.03.2003 30,14.93 30,14.93 11.38 4.45 63.68 4.18	6,85.41 4,81,7 - 35,7 the major compo During the year 2003-04 73.98 (11.38) (2.93) 10.07 0.53	nents of deferred (Rs. in Lacs) Carried as at 31.03.2004 30,88.91 1.52 73.75 4.71
Intangible Assets 10. Deferred Taxation: Out of the net deferred tax liability of tax balances are set out below: Deferred Tax Liability i) Difference between accounting tax Depreciation (Cumulative) Deferred Tax Assets i) Provision for doubtful debts ii) Preliminary Expenses Amortiss iii) Leave salary iv) Others	35,11.85 Rs.30,08.93 la- and	37,10.63	11,36.46 	6,85.41 4,81,7 - 35,7 the major compo During the year 2003-04 73.98 73.98 (11.38) (2.93) 10.07 0.53 (3.71) 77.69	nents of deferred (Rs. in Lacs) Carried as at 31.03.2004 30,88.91 1.52 73.75 4.71 79.98 30,08.93
Intangible Assets 10. Deferred Taxation: Out of the net deferred tax liability of tax balances are set out below: Deferred Tax Liability i) Difference between accounting tax Depreciation (Cumulative) Deferred Tax Assets i) Provision for doubtful debts ii) Preliminary Expenses Amortisiii) Leave salary iv) Others Net Deferred Tax Liability The above working of deferred tax return of income in other cases. 11. Related Party Disclosures	35,11.85 Rs.30,08.93 la and and	37,10.63 cs as at 31st	11,36.46 — March, 2004, 10,103.2003 30,14.93 30,14.93 11.38 4.45 63.68 4.18 83.69 29,31.24 rders where a	6,85.41 4,81,7 - 35,7 the major compo During the year 2003-04 73.98 73.98 (11.38) (2.93) 10.07 0.53 (3.71) 77.69	11.85 37,10.63 ments of deferred (Rs. in Lacs) Carried as at 31.03,2004 30,88.91 1.52 73.75 4.71 79.98 30,08.93
Intangible Assets 10. Deferred Taxation: Out of the net deferred tax liability of tax balances are set out below: Deferred Tax Liability i) Difference between accounting tax Depreciation (Cumulative) Deferred Tax Assets i) Provision for doubtful debts ii) Preliminary Expenses Amortisiii) Leave salary iv) Others Net Deferred Tax Liability The above working of deferred tax return of income in other cases.	35,11.85 Rs.30,08.93 la and and	37,10.63 cs as at 31st	11,36.46 — March, 2004, 10,103.2003 30,14.93 30,14.93 11.38 4.45 63.68 4.18 83.69 29,31.24 rders where a	6,85.41 4,81,7 - 35,7 the major compo During the year 2003-04 73.98 73.98 (11.38) (2.93) 10.07 0.53 (3.71) 77.69	11.85 37,10.63 ments of deferred (Rs. in Lacs) Carried as at 31.03,2004 30,88.91 1.52 73.75 4.71 79.98 30,08.93
Intangible Assets 10. Deferred Taxation: Out of the net deferred tax liability of tax balances are set out below: Deferred Tax Liability i) Difference between accounting tax Depreciation (Cumulative) Deferred Tax Assets i) Provision for doubtful debts ii) Preliminary Expenses Amortiss iii) Leave salary iv) Others Net Deferred Tax Liability The above working of deferred tax return of income in other cases. 11. Related Party Disclosures Related party Disclosures as requi i) Relationships: a. Vinyl Chemicals (India) Ltd. – S	35,11.85 Rs.30,08.93 la and ation red by AS-18, substantial Inte	37,10.63 cs as at 31st	11,36.46 March, 2004, Upto 31.03.2003 30,14.93 30,14.93 11.38 4.45 63.68 4.18 83.69 29,31.24 rders where a	6,85.41 4,81,7 - 35,7 the major compo During the year 2003-04 73.98 73.98 (11.38) (2.93) 10.07 0.53 (3.71) 77.69	11.85 37,10.63 ments of deferred (Rs. in Lacs) Carried as at 31.03,2004 30,88.91 1.52 73.75 4.71 79.98 30,08.93
Intangible Assets 10. Deferred Taxation: Out of the net deferred tax liability of tax balances are set out below: Deferred Tax Liability i) Difference between accounting tax Depreciation (Cumulative) Deferred Tax Assets i) Provision for doubtful debts ii) Preliminary Expenses Amortisiii) Leave salary iv) Others Net Deferred Tax Liability The above working of deferred tax return of income in other cases. 11. Related Party Disclosures Related party Disclosures as requii i) Relationships:	35,11.85 Rs.30,08.93 la and ation red by AS-18, Substantial Inte- Significant Ir	37,10.63 cs as at 31st	11,36.46 March, 2004, Upto 31.03.2003 30,14.93 30,14.93 11.38 4.45 63.68 4.18 83.69 29,31.24 rders where a	6,85.41 4,81,7 - 35,7 the major compo During the year 2003-04 73.98 73.98 (11.38) (2.93) 10.07 0.53 (3.71) 77.69	11.85 37,10.63 ments of deferred (Rs. in Lacs) Carried as at 31.03,2004 30,88.91 1.52 73.75 4.71 79.98 30,08.93
Intangible Assets 10. Deferred Taxation: Out of the net deferred tax liability of tax balances are set out below: Deferred Tax Liability i) Difference between accounting tax Depreciation (Cumulative) Deferred Tax Assets i) Provision for doubtful debts ii) Preliminary Expenses Amortiss iii) Leave salary iv) Others Net Deferred Tax Liability The above working of deferred tax return of income in other cases. 11. Related Party Disclosures Related party Disclosures as requi i) Relationships: a. Vinyl Chemicals (India) Ltd. – S b. Kalva Marketing Services Ltd. c. Parekh Marketing Ltd. – Signifi ii) Key Management Personnel:	35,11.85 Rs.30,08.93 la and ation red by AS-18, Substantial Int - Significant Ir cant Influence	37,10.63 cs as at 31st	11,36.46 March, 2004, 31.03.2003 30,14.93 30,14.93 11.38 4.45 63.68 4.18 83.69 29,31.24 rders where a	6,85.41 4,81,7 - 35,7 the major compo During the year 2003-04 73.98 73.98 (11.38) (2.93) 10.07 0.53 (3.71) 77.69 sssessments are co	11.85 37,10.63 ments of deferred (Rs. in Lacs) Carried as at 31.03.2004 30,88.91
Intangible Assets 10. Deferred Taxation: Out of the net deferred tax liability of tax balances are set out below: Deferred Tax Liability i) Difference between accounting tax Depreciation (Cumulative) Deferred Tax Assets i) Provision for doubtful debts ii) Preliminary Expenses Amortisiii) Leave salary iv) Others Net Deferred Tax Liability The above working of deferred tax return of income in other cases. 11. Related Party Disclosures Related party Disclosures as requi i) Relationships: a. Vinyl Chemicals (India) Ltd. – S b. Kalva Marketing Services Ltd. – c. Parekh Marketing Ltd. – Signifi	35,11.85 Rs.30,08.93 la and ation red by AS-18, Substantial Int - Significant Ir cant Influence	37,10.63 cs as at 31st	11,36.46 March, 2004, 31.03.2003 30,14.93 30,14.93 11.38 4.45 63.68 4.18 83.69 29,31.24 rders where a	6,85.41 4,81,7 - 35,7 the major compo During the year 2003-04 73.98 73.98 (11.38) (2.93) 10.07 0.53 (3.71) 77.69 sssessments are co	11.85 37,10.63 ments of deferred (Rs. in Lacs) Carried as at 31.03.2004 30,88.91
Intangible Assets 10. Deferred Taxation: Out of the net deferred tax liability of tax balances are set out below: Deferred Tax Liability i) Difference between accounting tax Depreciation (Cumulative) Deferred Tax Assets i) Provision for doubtful debts ii) Preliminary Expenses Amortisiii) Leave salary iv) Others Net Deferred Tax Liability The above working of deferred tax return of income in other cases. 11. Related Party Disclosures Related party Disclosures as requi i) Relationships: a. Vinyl Chemicals (India) Ltd. – S b. Kalva Marketing Services Ltd. – c. Parekh Marketing Ltd. – Signifi ii) Key Management Personnel: Sarva Shri M.B. Parekh, Managing I Director.	35,11.85 Rs.30,08.93 la and ation red by AS-18, Substantial Inth Significant Ir cant Influence	37,10.63 cs as at 31st cs as at 31st — — — — — — — — — — — — —	11,36.46 March, 2004, 31.03.2003 30,14.93 30,14.93 11.38 4.45 63.68 4.18 83.69 29,31.24 rders where a	6,85.41 4,81,7 - 35,7 the major compo During the year 2003-04 73.98 73.98 (11.38) (2.93) 10.07 0.53 (3.71) 77.69 sssessments are co	11.85 37,10.63 ments of deferred (Rs. in Lacs) Carried as at 31.03.2004 30,88.91 1.52 73.75 4.71 79.98 30,08.93 emplete and on ow:



iV) Transactions with Related Parties during the year	ended March 31, 2004 are as follow	s:
Nature of Transactions	Amoun	
	(Rs. in Lacs	
Sales and Related Income	3,68,74.7	, (,
Other Income	1,36.7	
Purchases and Other Related Services	35,68.5	
Sales Tax Deferment Benefit	73.6	
Remuneration to Directors:	73.0	75.00
- Sitting Fees	1.3	8 1.00
9	2,98.0	
Managing Director/Jt. Managing Director	•	
- Whole Time Directors	1,13.4	
- Commission to Non-Executive Directors	14.0	11.00
6. Purchase of Trade Marks/Goodwill		- 8,82.16
7. Purchase of Fixed Assets	5,07.0	
8. Sales of Fixed Assets	0.1	8 28.47
9. Interest paid		- 2.74
10. Processing Charges	1,24.7	0 22.31
11. Rent, Maintenance and Service charges paid	1,25.1	2 1,23.81
12. Reimbursement of expenses made	3.8	9 8.23
13. Reimbursement of expenses received	4.3	7 6.20
14. Outstanding Balances:		
– Debtors	44,32.0	0 39,99.11
- Creditors	39.2	0 3,83.83
- Outstanding Payable (Net of receivable)	4.4	
except item no 6 above, the rest of the items relate to parti		
r written back during the year in respect of debts due fro	m or to Related Parties.	ive been written on
2. Sundry debtors include amount due from:	As a	t As at
	31.03.200	4 31.03.2003
Company as per Section 370 (1B) of the Companies	Act, 1956:	
Parekh Marketing Limited	43,98.3	3 38,18.87
Vinyl Chemicals (India) Limited	33.6	
3. Earnings Per Share		.,
Outstanding Equity Shares (No.)	2524000	0 25240000
Net Profit after tax (Rs. in Lacs)		
	61,41.0	
Earnings Per Share (Rs.)	24.3	
 As required by AS 23 which has come into effect fro Associate Company - Vinyl Chemicals (India) Ltd. is: 	m 01.04.2002, the treatment for Inve	stment in of Pidilite
Industries Ltd. and Fevicol Company Ltd. as under:	.	
. Goodwill, net of Capital Reserve, arising at the time of	acquisitions made in various years is	shown as Goodwil
Goodwill, net of Capital Reserve, arising at the time of in the Fixed Assets Schedule. The following amounts have been adjusted in the Profit in Rs.56.1.45 Lacs being the share of Pidilite Industries (India) Ltd. for all previous years up to 31.03.2003.	and Loss account : Ltd. in Undistributed Profit/Loss of als (India) Ltd. for the current year.	Vinyl Chemicals
Goodwill, net of Capital Reserve, arising at the time of in the Fixed Assets Schedule. The following amounts have been adjusted in the Profit i) Rs.56.145 Lacs being the share of Pidilite Industries (India) Ltd. for all previous years up to 31.03.2003. ii) Rs.45.97 lacs being the share of loss of Vinyl Chemic. Carrying amount of investment in Vinyl Chemicals (Inc (2) above.	and Loss account: Ltd. in Undistributed Profit/Loss of als (India) Ltd. for the current year. lia) Ltd. in Schedule 6 has been adjus	Vinyl Chemicals sted for items (1) an
Goodwill, net of Capital Reserve, arising at the time of in the Fixed Assets Schedule. The following amounts have been adjusted in the Profit i) Rs.5,61.45 Lacs being the share of Pidilite Industries (India) Ltd. for all previous years up to 31.03.2003. ii) Rs.45.97 lacs being the share of loss of Vinyl Chemical Carrying amount of investment in Vinyl Chemicals (Inc (2) above. Additional information pursuant to the provisions o 1956:	and Loss account: Ltd. in Undistributed Profit/Loss of als (India) Ltd. for the current year. lia) Ltd. in Schedule 6 has been adjus	Vinyl Chemicals sted for items (1) an
Goodwill, net of Capital Reserve, arising at the time of in the Fixed Assets Schedule. The following amounts have been adjusted in the Profit in Rs.5.61.45 Lacs being the share of Pidilite Industries (India) Ltd. for all previous years up to 31.03.2003. Rs.45.97 lacs being the share of loss of Vinyl Chemic Carrying amount of investment in Vinyl Chemicals (Inc (2) above. Additional information pursuant to the provisions of the interval of the provisions of	and Loss account: Ltd. in Undistributed Profit/Loss of als (India) Ltd. for the current year. lia) Ltd. in Schedule 6 has been adjus f Part IV of Schedule VI to the Com PANY'S GENERAL BUSINE	Vinyl Chemicals sted for items (1) an panies Act, SS PROFILE
Goodwill, net of Capital Reserve, arising at the time of in the Fixed Assets Schedule. The following amounts have been adjusted in the Profit i) Rs.5,61.45 Lacs being the share of Pidilite Industries (India) Ltd. for all previous years up to 31.03.2003. ii) Rs.45.97 lacs being the share of loss of Vinyl Chemic Carrying amount of investment in Vinyl Chemicals (Inc (2) above. Additional information pursuant to the provisions of 1956: BALANCE SHEET ABSTRACT AND COMING.	and Loss account: Ltd. in Undistributed Profit/Loss of als (India) Ltd. for the current year. lia) Ltd. in Schedule 6 has been adjus f Part IV of Schedule VI to the Com PANY'S GENERAL BUSINE 2003-04	Vinyl Chemicals sted for items (1) an panies Act, ESS PROFILE 2002-03
Goodwill, net of Capital Reserve, arising at the time of in the Fixed Assets Schedule. The following amounts have been adjusted in the Profit i) Rs.5,61.45 Lacs being the share of Pidilite Industries (India) Ltd. for all previous years up to 31.03.2003. ii) Rs.45.97 lacs being the share of loss of Vinyl Chemical Carrying amount of investment in Vinyl Chemicals (Inc (2) above. Additional information pursuant to the provisions o 1956:	and Loss account: Ltd. in Undistributed Profit/Loss of als (India) Ltd. for the current year. lia) Ltd. in Schedule 6 has been adjus f Part IV of Schedule VI to the Com PANY'S GENERAL BUSINE	Vinyl Chemicals sted for items (1) ar panies Act, SS PROFILE
Goodwill, net of Capital Reserve, arising at the time of in the Fixed Assets Schedule. The following amounts have been adjusted in the Profit i) Rs.5,61.45 Lacs being the share of Pidilite Industries (India) Ltd. for all previous years up to 31.03.2003. ii) Rs.45.97 lacs being the share of loss of Vinyl Chemic Carrying amount of investment in Vinyl Chemicals (Inc (2) above. Additional information pursuant to the provisions of 1956: BALANCE SHEET ABSTRACT AND COMING.	and Loss account: Ltd. in Undistributed Profit/Loss of als (India) Ltd. for the current year. lia) Ltd. in Schedule 6 has been adjus f Part IV of Schedule VI to the Com PANY'S GENERAL BUSINE 2003-04	Vinyl Chemicals sted for items (1) ar panies Act, ESS PROFILE 2002-03
Goodwill, net of Capital Reserve, arising at the time of in the Fixed Assets Schedule. The following amounts have been adjusted in the Profit i) Rs.5,61.45 Lacs being the share of Pidlitle Industries (India) Ltd. for all previous years up to 31.03.2003. ii) Rs.45.97 lacs being the share of loss of Vinyl Chemic Carrying amount of investment in Vinyl Chemicals (Inc (2) above. 5. Additional information pursuant to the provisions of 1956: BALANCE SHEET ABSTRACT AND COMIC. Registration Details	and Loss account: Ltd. in Undistributed Profit/Loss of als (India) Ltd. for the current year. lia) Ltd. in Schedule 6 has been adjus f Part IV of Schedule VI to the Com PANY'S GENERAL BUSINE 2003-04 14336	vinyl Chemicals sted for items (1) ar panies Act, SSS PROFILE 2002-03 14336
Goodwill, net of Capital Reserve, arising at the time of in the Fixed Assets Schedule. The following amounts have been adjusted in the Profit i) Rs.5,61.45 Lacs being the share of Pidlitle Industries (India) Ltd. for all previous years up to 31.03.2003. ii) Rs.45.97 lacs being the share of loss of Vinyl Chemic. Carrying amount of investment in Vinyl Chemicals (Inc (2) above. 5. Additional information pursuant to the provisions or 1956: BALANCE SHEET ABSTRACT AND COMIC. Registration Details State Code	and Loss account: Ltd. in Undistributed Profit/Loss of als (India) Ltd. for the current year. lia) Ltd. in Schedule 6 has been adjus f Part IV of Schedule VI to the Com PANY'S GENERAL BUSINE 2003-04 14336 11	Vinyl Chemicals steed for items (1) ar panies Act, ESS PROFILE 2002-03 14336
Goodwill, net of Capital Reserve, arising at the time of in the Fixed Assets Schedule. The following amounts have been adjusted in the Profit i) Rs.5,61.45 Lacs being the share of Pidlitle Industries (India) Ltd. for all previous years up to 31.03.2003. ii) Rs.45.97 lacs being the share of loss of Vinyl Chemic. Carrying amount of investment in Vinyl Chemicals (Inc (2) above. 5. Additional information pursuant to the provisions or 1956: BALANCE SHEET ABSTRACT AND COMIC. Registration Details State Code	and Loss account: Ltd. in Undistributed Profit/Loss of als (India) Ltd. for the current year. lia) Ltd. in Schedule 6 has been adjus f Part IV of Schedule VI to the Com PANY'S GENERAL BUSINE 2003-04 14336 11 31.3.2004	Vinyl Chemicals sted for items (1) ar panies Act, SSS PROFILE 2002-03 14336 11 31.3.2003
. Goodwill, net of Capital Reserve, arising at the time of in the Fixed Assets Schedule. . The following amounts have been adjusted in the Profit i) Rs.5,61.45 Lacs being the share of Pidilite Industries (India) Ltd. for all previous years up to 31.03.2003. ii) Rs.45.97 lacs being the share of loss of Vinyl Chemical Carrying amount of investment in Vinyl Chemicals (Inc (2) above. 5. Additional information pursuant to the provisions of 1956: BALANCE SHEET ABSTRACT AND COMIC. Registration Details State Code Balance Sheet Date	and Loss account: Ltd. in Undistributed Profit/Loss of als (India) Ltd. for the current year. lia) Ltd. in Schedule 6 has been adjus f Part IV of Schedule VI to the Com PANY'S GENERAL BUSINE 2003-04 14336 11 31.3.2004	Vinyl Chemicals sted for items (1) ar panies Act, 2SS PROFILE 2002-03 14336 13.3.2003 (Rs. in Lacs)
. Goodwill, net of Capital Reserve, arising at the time of a in the Fixed Assets Schedule. The following amounts have been adjusted in the Profit i) Rs.5.61.45 Lacs being the share of Pidilite Industries (India) Ltd. for all previous years up to 31.03.2003. ii) Rs.45.97 lacs being the share of loss of Vinyl Chemic. Carrying amount of investment in Vinyl Chemicals (Inc. 2) above. 5. Additional information pursuant to the provisions or 1956: BALANCE SHEET ABSTRACT AND COM: Registration Details State Code Balance Sheet Date 1. Capital Raised during the year	and Loss account: Ltd. in Undistributed Profit/Loss of als (India) Ltd. for the current year. lia) Ltd. in Schedule 6 has been adjus f Part IV of Schedule VI to the Com PANY'S GENERAL BUSINE 2003-04 14336 11 31.3.2004 (Rs. in Lacs)	Vinyl Chemicals sted for items (1) ar panies Act, 2SS PROFILE 2002-03 14336 11 31.3.2003 (Rs. in Lacs)
Goodwill, net of Capital Reserve, arising at the time of in the Fixed Assets Schedule. The following amounts have been adjusted in the Profit in Re.5.61.45 Lacs being the share of Pidilite Industries (India) Ltd. for all previous years up to 31.03.2003. ii) Rs.45.97 lacs being the share of loss of Vinyl Chemic Carrying amount of investment in Vinyl Chemicals (Inc (2) above. 5. Additional information pursuant to the provisions or 1956: BALANCE SHEET ABSTRACT AND COMIC Registration Details State Code Balance Sheet Date 6. Capital Raised during the year Public Issue	and Loss account: Ltd. in Undistributed Profit/Loss of als (India) Ltd. for the current year. lia) Ltd. in Schedule 6 has been adjus f Part IV of Schedule VI to the Com PANY'S GENERAL BUSINE 2003-04 14336 11 31.3.2004 (Rs. in Lacs)	vinyl Chemicals sted for items (1) ar panies Act, SS PROFILE 2002-03 14336 11 31.3.2003 (Rs. in Lacs)
. Goodwill, net of Capital Reserve, arising at the time of a in the Fixed Assets Schedule. The following amounts have been adjusted in the Profit i) Rs.5,61.45 Lacs being the share of Pidilite Industries (India) Ltd. for all previous years up to 31.03.2003. ii) Rs.45.97 lacs being the share of loss of Vinyl Chemic Carrying amount of investment in Vinyl Chemicals (Inc (2) above. 5. Additional information pursuant to the provisions or 1956: SALANCE SHEET ABSTRACT AND COMI. Registration Details State Code Balance Sheet Date 1. Capital Raised during the year Public Issue Rights Issue Bonus Issue	and Loss account: Ltd. in Undistributed Profit/Loss of als (India) Ltd. for the current year. lia) Ltd. in Schedule 6 has been adjus f Part IV of Schedule VI to the Com PANY'S GENERAL BUSINE 2003-04 14336 11 31.3.2004 (Rs. in Lacs) Nil Nil	vinyl Chemicals sted for items (1) ar panies Act, ESS PROFILE 2002-03 14336 11 31.3.2003 (Rs. in Lacs) Nill Nill
. Goodwill, net of Capital Reserve, arising at the time of a in the Fixed Assets Schedule. The following amounts have been adjusted in the Profit i) Rs.5.61.45 Lacs being the share of Pidilite Industries (India) Ltd. for all previous years up to 31.03.2003. ii) Rs.45.97 lacs being the share of loss of Vinyl Chemic. Carrying amount of investment in Vinyl Chemicals (Inc (2) above. SAdditional information pursuant to the provisions of 1956: BALANCE SHEET ABSTRACT AND COMIC. Registration Details State Code Balance Sheet Date 1. Capital Raised during the year Public Issue Rights Issue Bonus Issue Private Placement / On Amalgamation	and Loss account: Ltd. in Undistributed Profit/Loss of als (India) Ltd. for the current year. lia) Ltd. in Schedule 6 has been adjus f Part IV of Schedule VI to the Com PANY'S GENERAL BUSINE 2003-04 14336 11 31.3.2004 (Rs. in Lacs) Nil Nil Nil	vinyl Chemicals sted for items (1) ar panies Act, ESS PROFILE 2002-03 14336 11 31.3.2003 (Rs. in Lacs) Nill Nill
Goodwill, net of Capital Reserve, arising at the time of a in the Fixed Assets Schedule. The following amounts have been adjusted in the Profit i) Rs.5,61.45 Lacs being the share of Pidilite Industries (India) Ltd. for all previous years up to 31.03.2003. ii) Rs.45.97 lacs being the share of loss of Vinyl Chemic Carrying amount of investment in Vinyl Chemicals (Inc (2) above. 5. Additional information pursuant to the provisions or 1956: BALANCE SHEET ABSTRACT AND COME Registration Details State Code Balance Sheet Date 1. Capital Raised during the year Public Issue Rights Issue Bonus Issue Private Placement / On Amalgamation 11. Position of Mobilisation and Deployment of Funds	and Loss account: Ltd. in Undistributed Profit/Loss of als (India) Ltd. for the current year. Ltd. in Schedule 6 has been adjust of Part IV of Schedule VI to the Company'S GENERAL BUSINE 2003-04 14336 11 31.3.2004 (Rs. in Lacs) Nil Nil Nil Nil	Vinyl Chemicals sted for items (1) ar panies Act, 2SS PROFILE 2002-03 14336 (Rs. in Lacs) Nil Nil Nil
. Goodwill, net of Capital Reserve, arising at the time of a in the Fixed Assets Schedule. The following amounts have been adjusted in the Profit i) Rs.56.1.45 Lacs being the share of Pidilite Industries (India) Ltd. for all previous years up to 31.03.2003. ii) Rs.45.97 lacs being the share of loss of Vinyl Chemic Carrying amount of investment in Vinyl Chemicals (Inc (2) above. S. Additional information pursuant to the provisions or 1956: BALANCE SHEET ABSTRACT AND COMIC Registration Details State Code Balance Sheet Date I. Capital Raised during the year Public Issue Rights Issue Bonus Issue Private Placement / On Amalgamation II. Position of Mobilisation and Deployment of Funds Total Liabilities	and Loss account: Ltd. in Undistributed Profit/Loss of als (India) Ltd. for the current year. lia) Ltd. in Schedule 6 has been adjus of Part IV of Schedule VI to the ComPANY'S GENERAL BUSINE 2003-04 14336 11 31.3.2004 (Rs. in Lacs) Nil Nil Nil Nil Nil 4,01,17.38	Vinyl Chemicals sted for items (1) ar panies Act, 2SS PROFILE 2002-03 14336 11 31.3.2003 (Rs. in Lacs) Nill Nill Nill Nill 3,47,63,49
Goodwill, net of Capital Reserve, arising at the time of a in the Fixed Assets Schedule. The following amounts have been adjusted in the Profit ip Rs.561.45 Lacs being the share of Pidilite Industries (India) Ltd. for all previous years up to 31.03.2003. ii) Rs.45.97 lacs being the share of loss of Vinyl Chemic Carrying amount of investment in Vinyl Chemicals (Inc (2) above. 5. Additional information pursuant to the provisions or 1956: BALANCE SHEET ABSTRACT AND COMIC Registration Details State Code Balance Sheet Date 6. Capital Raised during the year Public Issue Rights Issue Bonus Issue Bonus Issue Private Placement / On Amalgamation II. Position of Mobilisation and Deployment of Funds Total Liabilities Total Assets	and Loss account: Ltd. in Undistributed Profit/Loss of als (India) Ltd. for the current year. Ltd. in Schedule 6 has been adjust of Part IV of Schedule VI to the Company'S GENERAL BUSINE 2003-04 14336 11 31.3.2004 (Rs. in Lacs) Nil Nil Nil Nil	Vinyl Chemicals sted for items (1) ar panies Act, 2SS PROFILE 2002-03 14336 11 31.3.2003 (Rs. in Lacs) Nill Nill Nill Nill 3,47,63,49
. Goodwill, net of Capital Reserve, arising at the time of a in the Fixed Assets Schedule. The following amounts have been adjusted in the Profit i) Rs.5,61.45 Lacs being the share of Pidilite Industries (India) Ltd. for all previous years up to 31.03.2003. ii) Rs.45.97 lacs being the share of loss of Vinyl Chemic Carrying amount of investment in Vinyl Chemicals (Inc (2) above. SALANCE SHEET ABSTRACT AND COMICAL STREET AND COMICAL STREET ASSTRACT AND COMICAL STREET ASSTRA	and Loss account: Ltd. in Undistributed Profit/Loss of als (India) Ltd. for the current year. lia) Ltd. in Schedule 6 has been adjus f Part IV of Schedule VI to the Com PANY'S GENERAL BUSINE 2003-04 14336 11 31.3.2004 (Rs. in Lacs) Nil Nil Nil Nil Nil 4,01,17.38 4,01,17.38	vinyl Chemicals sted for items (1) ar panies Act, 2SS PROFILE 2002-03 14336 11 31.3.2003 (Rs. in Lacs) Niil Niil 3,47,63,49 3,47,63,49
. Goodwill, net of Capital Reserve, arising at the time of a in the Fixed Assets Schedule. The following amounts have been adjusted in the Profit i) Rs.5,61.45 Lacs being the share of Pidilite Industries (India) Ltd. for all previous years up to 31.03.2003. ii) Rs.45.97 lacs being the share of loss of Vinyl Chemic Carrying amount of investment in Vinyl Chemicals (Inc (2) above. SAdditional information pursuant to the provisions of 1956: BALANCE SHEET ABSTRACT AND COMICA Registration Details State Code Balance Sheet Date 1. Capital Raised during the year Public Issue Rights Issue Bonus Issue Private Placement / On Amalgamation 11. Position of Mobilisation and Deployment of Funds Total Liabilities Total Assets Sources of Funds Paid-up Capital	and Loss account: Ltd. in Undistributed Profit/Loss of als (India) Ltd. for the current year. Ltd. in Schedule 6 has been adjus f Part IV of Schedule VI to the Com PANY'S GENERAL BUSINE 2003-04 14336 11 31.3.2004 (Rs. in Lacs) Nil Nil Nil Nil Nil 4,01,17.38 4,01,17.38	Vinyl Chemicals sted for items (1) ar panies Act, 2SS PROFILE 2002-03 11336 11 31.3.2003 (Rs. in Lacs) Niil Niil 3.47,63.49 25,24.00
. Goodwill, net of Capital Reserve, arising at the time of a in the Fixed Assets Schedule. The following amounts have been adjusted in the Profit i) Rs.5.61.45 Lacs being the share of Pidilite Industries (India) Ltd. for all previous years up to 31.03.2003. ii) Rs.45.97 lacs being the share of loss of Vinyl Chemic. Carrying amount of investment in Vinyl Chemicals (Inc (2) above. Salance Sheet Date Tabstract and Common Provisions or 1956: Registration Details State Code Balance Sheet Date Capital Raised during the year Public Issue Rights Issue Bonus Issue Private Placement / On Amalgamation II. Position of Mobilisation and Deployment of Funds Total Liabilities Total Assets Sources of Funds Paid-up Capital Reserves and Surplus	and Loss account: Ltd. in Undistributed Profit/Loss of als (India) Ltd. for the current year. Ltd. in Schedule 6 has been adjus f Part IV of Schedule VI to the Com PANY'S GENERAL BUSINE 2003-04 14336 11 31.3.2004 (Rs. in Lacs) Nil Nil Nil Nil Nil 4,01,17.38 4,01,17.38 25,24.00 2,89,61.41	Vinyl Chemicals sted for items (1) ar panies Act, 2SS PROFILE 2002-03 14336 (Rs. in Lacs) Nil Nil Nil 3,47,63,49 3,47,63,49 25,24.00 2,51,44.20
. Goodwill, net of Capital Reserve, arising at the time of a in the Fixed Assets Schedule. The following amounts have been adjusted in the Profit i) Rs.5.61.45 Lacs being the share of Pidilite Industries (India) Ltd. for all previous years up to 31.03.2003. ii) Rs.45.97 lacs being the share of loss of Vinyl Chemic. Carrying amount of investment in Vinyl Chemicals (Inc (2) above. 5. Additional information pursuant to the provisions or 1956: 8. ALANCE SHEET ABSTRACT AND COM. Registration Details State Code Balance Sheet Date 1. Capital Raised during the year Public Issue Rights Issue Bonus Issue Private Placement / On Amalgamation 11. Position of Mobilisation and Deployment of Funds Total Liabilities Total Assets Sources of Funds Paid-up Capital Reserves and Surplus Secured Loans	and Loss account: Ltd. in Undistributed Profit/Loss of als (India) Ltd. for the current year. lia) Ltd. in Schedule 6 has been adjus of Part IV of Schedule VI to the ComPANY'S GENERAL BUSINE 2003-04 14336 11 31.3.2004 (Rs. in Lacs) Nil Nil Nil Nil Nil Nil 1,17.38 4,01,17.38 25,24.00 2,89,61.41 19,63.50	Vinyl Chemicals sted for items (1) ar panies Act, 2SS PROFILE 2002-03 14336 1131.3.2003 (Rs. in Lacs) Niil Niil 3.47,63.49 3.47,63.49 25,24.00 2,51,44.20 15,07.32
. Goodwill, net of Capital Reserve, arising at the time of a in the Fixed Assets Schedule. The following amounts have been adjusted in the Profit i) Rs.56.1.45 Lacs being the share of Pidilite Industries (India) Ltd. for all previous years up to 31.03.2003. ii) Rs.45.97 lacs being the share of loss of Vinyl Chemic Carrying amount of investment in Vinyl Chemicals (Inc (2) above. S. Additional information pursuant to the provisions or 1956: BALANCE SHEET ABSTRACT AND COMIC Registration Details State Code Balance Sheet Date I. Capital Raised during the year Public Issue Bonus Issue Bornus Issue Private Placement / On Amalgamation II. Position of Mobilisation and Deployment of Funds Total Liabilities Total Assets Sources of Funds Paid-up Capital Reserves and Surplus Secured Loans Unsecured Loans	and Loss account: Ltd. in Undistributed Profit/Loss of als (India) Ltd. for the current year. lia) Ltd. in Schedule 6 has been adjus if Part IV of Schedule VI to the Com PANY'S GENERAL BUSINE 2003-04 14336 11 31.3.2004 (Rs. in Lacs) Nil Nil Nil Nil Nil Nil 1 4,01,17.38 4,01,17.38 4,01,17.38 25,24.00 2,89,61.41 19,63.50 36,59.54	Vinyl Chemicals sted for items (1) ar panies Act, 2002-03 14336 11 31.3.2003 (Rs. in Lacs) Niil Niil 3.47,63.49 3.47,63.49 2.52,4.00 2.51,44.20 15,07.32 26,56.73
. Goodwill, net of Capital Reserve, arising at the time of a in the Fixed Assets Schedule. The following amounts have been adjusted in the Profit i) Rs.5.61.45 Lacs being the share of Pidilite Industries (India) Ltd. for all previous years up to 31.03.2003. ii) Rs.45.97 lacs being the share of loss of Vinyl Chemic. Carrying amount of investment in Vinyl Chemicals (Inc (2) above. 5. Additional information pursuant to the provisions or 1956: 8. ALANCE SHEET ABSTRACT AND COM. Registration Details State Code Balance Sheet Date 1. Capital Raised during the year Public Issue Rights Issue Bonus Issue Private Placement / On Amalgamation 11. Position of Mobilisation and Deployment of Funds Total Liabilities Total Assets Sources of Funds Paid-up Capital Reserves and Surplus Secured Loans	and Loss account: Ltd. in Undistributed Profit/Loss of als (India) Ltd. for the current year. lia) Ltd. in Schedule 6 has been adjus of Part IV of Schedule VI to the ComPANY'S GENERAL BUSINE 2003-04 14336 11 31.3.2004 (Rs. in Lacs) Nil Nil Nil Nil Nil Nil 1,17.38 4,01,17.38 25,24.00 2,89,61.41 19,63.50	Vinyl Chemicals sted for items (1) ar panies Act, 2002-03 14336 11 31.3.2003 (Rs. in Lacs) Niil Niil 3.47,63.49 3.47,63.49 2.52,4.00 2.51,44.20 15,07.32 26,56.73
Goodwill, net of Capital Reserve, arising at the time of a in the Fixed Assets Schedule. The following amounts have been adjusted in the Profit ip Rs.56.1.45 Lacs being the share of Pridilite Industries (India) Ltd. for all previous years up to 31.03.2003. ii) Rs.45.97 lacs being the share of loss of Vinyl Chemic Carrying amount of investment in Vinyl Chemicals (Inc (2) above. 5. Additional information pursuant to the provisions or 1956: BALANCE SHEET ABSTRACT AND COMIC Registration Details State Code Balance Sheet Date 1. Capital Raised during the year Public Issue Rights Issue Bonus Issue Private Placement / On Amalgamation 11. Position of Mobilisation and Deployment of Funds Total Liabilities Total Assets Sources of Funds Paid-up Capital Reserves and Surplus Secured Loans Unsecured Loans	and Loss account: Ltd. in Undistributed Profit/Loss of als (India) Ltd. for the current year. lia) Ltd. in Schedule 6 has been adjus if Part IV of Schedule VI to the Com PANY'S GENERAL BUSINE 2003-04 14336 11 31.3.2004 (Rs. in Lacs) Nil Nil Nil Nil Nil Nil 1 4,01,17.38 4,01,17.38 4,01,17.38 25,24.00 2,89,61.41 19,63.50 36,59.54	Vinyl Chemicals sted for items (1) ar panies Act, 2002-03 14336 (Rs. in Lacs) Nii Nii 3,47,63,49 3,47,63,49 2,52,4,00 2,51,44,20 15,07,32 26,56,73
. Goodwill, net of Capital Reserve, arising at the time of a in the Fixed Assets Schedule. The following amounts have been adjusted in the Profit i) Rs.561.45 Lacs being the share of Pidilite Industries (India) Ltd. for all previous years up to 31.03.2003. ii) Rs.45.97 lacs being the share of loss of Vinyl Chemicals (Inc. Carrying amount of investment in Vinyl Chemicals (Inc. Carrying amount of Insertion of State Code Balance SHEET ABSTRACT AND COMICAL (Inc. Capital Raised during the year Public Issue Rights Issue Bonus Issue Private Placement / On Amalgamation (I. Position of Mobilisation and Deployment of Funds Total Liabilities Total Assets Sources of Funds Paid-up Capital Reserves and Surplus Secured Loans Unsecured Loans Deferred Tax Liability (Net)	and Loss account: Ltd. in Undistributed Profit/Loss of als (India) Ltd. for the current year. lia) Ltd. in Schedule 6 has been adjus if Part IV of Schedule VI to the Com PANY'S GENERAL BUSINE 2003-04 14336 11 31.3.2004 (Rs. in Lacs) Nil Nil Nil Nil Nil Nil 1 4,01,17.38 4,01,17.38 4,01,17.38 25,24.00 2,89,61.41 19,63.50 36,59.54	Vinyl Chemicals sted for items (1) ar panies Act, 2SS PROFILE 2002-03 14336 11 31.3.2003 (Rs. in Lacs) Niil Niil 3.47,63.49 25,24.00 2,51,44.20 15,07.32 26,56.73 29,31.24
. Goodwill, net of Capital Reserve, arising at the time of a in the Fixed Assets Schedule. The following amounts have been adjusted in the Profit in Res.561.45 Lacs being the share of Pidilite Industries (India) Ltd. for all previous years up to 31.03.2003. ii) Rs.45.97 lacs being the share of loss of Vinyl Chemic Carrying amount of investment in Vinyl Chemicals (Inc (2) above. S. Additional information pursuant to the provisions of 1956: S. ALANCE SHEET ABSTRACT AND COMIC Registration Details State Code Balance Sheet Date S. Capital Raised during the year Public Issue Rights Issue Bonus Issue Private Placement / On Amalgamation II. Position of Mobilisation and Deployment of Funds Total Liabilities Total Assets Sources of Funds Paid-up Capital Reserves and Surplus Secured Loans Unsecured Loans Deferred Tax Liability (Net) Application of Funds	and Loss account: Ltd. in Undistributed Profit/Loss of als (India) Ltd. for the current year. Ltd. in Schedule 6 has been adjus f Part IV of Schedule VI to the Com PANY'S GENERAL BUSINE 2003-04 14336 11 31.3.2004 (Rs. in Lacs) Nil Nil Nil Nil Nil 1,17.38 4,01,17.38 4,01,17.38 25,24.00 2,89,61.41 19,63.50 36,59.54 30,08.93	Vinyl Chemicals sted for items (1) ar panies Act, 2SS PROFILE 2002-03 143-68 (Rs. in Lacs) Nill Nill 3,47,63,49 3,47,63,49 25,24,00 2,51,44,20 15,07,32 26,56,73 29,31,24 2,02,01,79
Goodwill, net of Capital Reserve, arising at the time of a in the Fixed Assets Schedule. The following amounts have been adjusted in the Profit in Res.56.1.45 Lacs being the share of Pidilite Industries (India) Ltd. for all previous years up to 31.03.2003. ii) Rs.45.97 lacs being the share of loss of Vinyl Chemic Carrying amount of investment in Vinyl Chemicals (Inc (2) above. SALANCE SHEET ABSTRACT AND COMICA Registration Details State Code Balance Sheet Date Capital Raised during the year Public Issue Bonus Issue Private Placement / On Amalgamation II. Position of Mobilisation and Deployment of Funds Total Liabilities Total Assets Sources of Funds Paid-up Capital Reserves and Surplus Secured Loans Unsecured Loans Deferred Tax Liability (Net) Application of Funds Net Fixed Assets	and Loss account: Ltd. in Undistributed Profit/Loss of als (India) Ltd. for the current year. Ltd. in Schedule 6 has been adjust of Part IV of Schedule VI to the Company'S GENERAL BUSINE 2003-04 14336 11 31.3.2004 (Rs. in Lacs) Nil Nil Nil Nil Nil 11 4,01,17.38 4,01,17.38 4,01,17.38 25,24.00 2,89,61.41 19,63.50 36,59.54 30,08.93 2,18,41.71	Vinyl Chemicals sted for items (1) ar panies Act, 2002-03 14336 (Rs. in Lacs) Nii Nii 3.47,63.49 3.47,63.49 25,24.00 2,51,44.20 15,07.32 26,56.73 29,31.24 2,02,01.79 19,42.65
. Goodwill, net of Capital Reserve, arising at the time of a in the Fixed Assets Schedule. The following amounts have been adjusted in the Profit ip Rs.5.61.45 Lacs being the share of Pidilite Industries (India) Ltd. for all previous years up to 31.03.2003. ii) Rs.45.97 lacs being the share of loss of Vinyl Chemic Carrying amount of investment in Vinyl Chemicals (Inc (2) above. 5. Additional information pursuant to the provisions or 1956: 5. Additional information pursuant to the provisions or 1956: 6. Additional information pursuant to the provisions or 1956: 6. Capital Raised during the year Public Issue Rights Issue Bonus Issue Private Placement / On Amalgamation (II. Position of Mobilisation and Deployment of Funds Total Liabilities Total Assets Sources of Funds Paid-up Capital Reserves and Surplus Secured Loans Unsecured Loans Deferred Tax Liability (Net) Application of Funds Net Fixed Assets Investments Net Current Assets Net Current Assets	and Loss account: Ltd. in Undistributed Profit/Loss of als (India) Ltd. for the current year. Ltd. in Schedule 6 has been adjust of Part IV of Schedule VI to the Company'S GENERAL BUSINE 2003-04 14336 11 31.3.2004 (Rs. in Lacs) Nil Nil Nil Nil Nil 11 4,01,17.38 4,01,17.38 4,01,17.38 25,24.00 2,89,61.41 19,63.50 36,59.54 30,08.93 2,18,41.71 19,14.82	Vinyl Chemicals sted for items (1) ar panies Act, 2002-03 14336 (Rs. in Lacs) Nii Nii 3.47,63.49 3.47,63.49 25,24.00 2,51,44.20 15,07.32 26,56.73 29,31.24 2,02,01.79 19,42.65
. Goodwill, net of Capital Reserve, arising at the time of a in the Fixed Assets Schedule. The following amounts have been adjusted in the Profit in Res.5,61.45 Lacs being the share of Pidilite Industries (India) Ltd. for all previous years up to 31.03.2003. ii) Rs.45.97 lacs being the share of loss of Vinyl Chemic Carrying amount of investment in Vinyl Chemicals (Inc (2) above. S. Additional information pursuant to the provisions on 1956: SALANCE SHEET ABSTRACT AND COMI. Registration Details State Code Balance Sheet Date I. Capital Raised during the year Public Issue Rights Issue Bonus Issue Private Placement / On Amalgamation II. Position of Mobilisation and Deployment of Funds Total Liabilities Total Assets Sources of Funds Paid-up Capital Reserves and Surplus Secured Loans Unsecured Loans Deferred Tax Liability (Net) Application of Funds Net Fixed Assets Investments Net Current Assets V. Performance of Company	and Loss account: Ltd. in Undistributed Profit/Loss of als (India) Ltd. for the current year. Itia) Ltd. in Schedule 6 has been adjus of Part IV of Schedule VI to the Company'S GENERAL BUSINE 2003-04 14336 11 31.3.2004 (Rs. in Lacs) Nil Nil Nil Nil Nil 14,01,17.38 4,01,17.38 4,01,17.38 25,24.00 2,89,61.41 19,63.50 36,59.54 30,08.93 2,18,41.71 19,14.82 1,62,61.02	Vinyl Chemicals sted for items (1) ar panies Act, 2002-03 14336 11 31.3.2003 (Rs. in Lacs) Nii Nii 3.47,63.49 3.47,63.49 25,24.00 2,51,44.20 15,07.32 26,56.73 29,31.24 2,02,01.79 19,42.65 1,26,16.42
. Goodwill, net of Capital Reserve, arising at the time of a in the Fixed Assets Schedule. The following amounts have been adjusted in the Profit in Res.56.1.45 Lacs being the share of Pidilite Industries (India) Ltd. for all previous years up to 31.03.2003. ii) Rs.45.97 lacs being the share of loss of Vinyl Chemic Carrying amount of investment in Vinyl Chemicals (Inc (2) above. Salance Sheet Date Industries of Pidilite Industries (Inc (2) above. Registration Details State Code Balance Sheet Date I. Capital Raised during the year Public Issue Bonus Issue Private Placement / On Amalgamation II. Position of Mobilisation and Deployment of Funds Total Liabilities Total Assets Sources of Funds Paid-up Capital Reserves and Surplus Secured Loans Deferred Tax Liability (Net) Application of Funds Net Fixed Assets Investments Net Current Assets V. Performance of Company Turnover	and Loss account: Ltd. in Undistributed Profit/Loss of als (India) Ltd. for the current year. Ltd. in Schedule 6 has been adjus f Part IV of Schedule VI to the Com PANY'S GENERAL BUSINE 2003-04 14336 11 31.3.2004 (Rs. in Lacs) Nil Nil Nil Nil 11 4,01,17.38 4,01,17.38 25,24.00 2,89,61.41 19,63.50 36,59.54 30,08.93 2,18,41.71 19,14.82 1,62,61.02 7,55,77.30	Vinyl Chemicals sted for items (1) ar panies Act, 2SS PROFILE 2002-03 14336 11 31.3.2003 (Rs. in Lacs) Niil Niil 3.47,63.49 25,24.00 2,51,44.20 15,07.32 26,56.73 29,31.24 2,02,01.79 19,42.65 1,26,16.42 6,62,13.54
Goodwill, net of Capital Reserve, arising at the time of in the Fixed Assets Schedule. The following amounts have been adjusted in the Profit in Rs.5,61.45 Lacs being the share of Pidlite Industries (India) Ltd. for all previous years up to 31.03.2003. ii) Rs.45.97 lacs being the share of loss of Vinyl Chemicals (India) Ltd. for all previous years up to 31.03.2003. ii) Rs.45.97 lacs being the share of loss of Vinyl Chemicals (India) Ltd. for all previous years up to 31.03.2003. ii) Rs.45.97 lacs being the share of loss of Vinyl Chemicals (India) Ltd. for all previous years up to 31.03.2003. ii) Rs. Additional information pursuant to the provisions of 1956: BALANCE SHEET ABSTRACT AND COMICAL STATE OF A SHEET AND COMICAL STATE	and Loss account: Ltd. in Undistributed Profit/Loss of als (India) Ltd. for the current year. Lia) Ltd. in Schedule 6 has been adjust of Part IV of Schedule VI to the ComPANY'S GENERAL BUSINE 2003-04 14336 11 31.3.2004 (Rs. in Lacs) Nil Nil Nil Nil 14,01,17.38 4,01,17.38 4,01,17.38 25,24.00 2,89,61.41 19,63.50 36,59.54 30,08.93 2,18,41.71 19,14.82 1,62,61.02 7,55,77.30 1,01,94.67	Vinyl Chemicals sted for items (1) ar panies Act, 2SS PROFILE 2002-03 14336 (Rs. in Lacs) Niil Niil 3,47,63.49 3,47,63.49 25,24.00 2,51,44.20 15,07.32 26,56,73 29,31.24 2,02,01.79 19,42.65 1,26,16.42 6,62,13.54 87,83.82
. Goodwill, net of Capital Reserve, arising at the time of a in the Fixed Assets Schedule. The following amounts have been adjusted in the Profit i) Rs.5.61.45 Lacs being the share of Pidilite Industries (India) Ltd. for all previous years up to 31.03.2003. ii) Rs.45.97 lacs being the share of loss of Vinyl Chemic. Carrying amount of investment in Vinyl Chemicals (Inc (2) above. S. Additional information pursuant to the provisions or 1956: BALANCE SHEET ABSTRACT AND COM! Registration Details State Code Balance Sheet Date 1. Capital Raised during the year Public Issue Rights Issue Bonus Issue Private Placement / On Amalgamation 11. Position of Mobilisation and Deployment of Funds Total Liabilities Total Assets Sources of Funds Paid-up Capital Reserves and Surplus Secured Loans Deferred Tax Liability (Net) Application of Funds Net Fixed Assets Investments Net Current Assets V. Performance of Company Turnover Less: Excise duty Net Turnover	and Loss account: Ltd. in Undistributed Profit/Loss of als (India) Ltd. for the current year. Lia) Ltd. in Schedule 6 has been adjust of Part IV of Schedule VI to the Company'S GENERAL BUSINE 2003-04 14336 11 31.3.2004 (Rs. in Lacs) Nil Nil Nil Nil Nil 11 4,01,17.38 4,01,17.38 4,01,17.38 25,24.00 2,89,61.41 19,63.50 36,59.54 30,08.93 2,18,41.71 19,14.82 1,62,61.02 7,55,77.30 1,01,94.67 6,53,82.63	Vinyl Chemicals sted for items (1) ar panies Act, 2002-03 14336 131.3.2003 (Rs. in Lacs) Nill Nill 3.47,63.49 25,24.00 2,51,44.20 15,07.32 26,56.73 29,31.24 2,02,01.79 19,42.65 1,26,16.42 6,62,13.54 87,83.82 5,74,29.72
Goodwill, net of Capital Reserve, arising at the time of in the Fixed Assets Schedule. The following amounts have been adjusted in the Profit i) Rs.5,61.45 Lacs being the share of Pidilite Industries (India) Ltd. for all previous years up to 31.03.2003. ii) Rs.45.97 lacs being the share of loss of Vinyl Chemicals (India) Ltd. for all previous years up to 31.03.2003. ii) Rs.45.97 lacs being the share of loss of Vinyl Chemicals (Ind. Carrying amount of investment in Vinyl Chemicals (Ind. 2) above. Additional information pursuant to the provisions on 1956: SALANCE SHEET ABSTRACT AND COMICA SHEET AND COMICA SHEET ABSTRACT AND COMICA SHEET AND COMI	and Loss account: Ltd. in Undistributed Profit/Loss of als (India) Ltd. for the current year. lia) Ltd. in Schedule 6 has been adjus of Part IV of Schedule VI to the Company'S GENERAL BUSINE 2003-04 14336 11 31.3.2004 (Rs. in Lacs) Nil Nil Nil Nil Nil 11 4,01,17.38 4,01,17.38 4,01,17.38 25,24.00 2,89,61.41 19,63.50 36,59.54 30,08.93 2,18,41.71 19,14.82 1,62,61.02 7,55,77.30 1,01,94.67 6,53,82.63 8,96.88	Vinyl Chemicals sted for items (1) ar panies Act, 2002-03 14336 113.3.2003 (Rs. in Lacs) Nill Nill 3.47,63.49 25,24.00 2,51,44.20 15,07.32 26,56.73 29,31.24 2,02,01.79 19,42.65 1,26,16.42 6,62,13.54 87,83.82 5,74,29.72 5,69.76
Goodwill, net of Capital Reserve, arising at the time of in the Fixed Assets Schedule. The following amounts have been adjusted in the Profit i) Rs.5.61.45 Lacs being the share of Pidilite Industries (India) Ltd. for all previous years up to 31.03.2003. ii) Rs.45.97 lacs being the share of loss of Vinyl Chemic Carrying amount of investment in Vinyl Chemicals (Inc (2) above. Sadditional information pursuant to the provisions or 1956: SALANCE SHEET ABSTRACT AND COMICA COMI	and Loss account: Ltd. in Undistributed Profit/Loss of als (India) Ltd. for the current year. lia) Ltd. in Schedule 6 has been adjus of Part IV of Schedule VI to the Company'S GENERAL BUSINE 2003-04 14336 11 31.3.2004 (Rs. in Lacs) Nil Nil Nil Nil Nil 11 4,01,17.38 4,01,17.38 4,01,17.38 25,24.00 2,89,61.41 19,63.50 36,59.54 30,08.93 2,18,41.71 19,14.82 1,62,61.02 7,55,77.30 1,01,94.67 6,53,82.63 8,96.88 5,71,20.70	Vinyl Chemicals sted for items (1) ar panies Act, 2002-03 14336 11 31.3.2003 (Rs. in Lacs) Nill Nill Nill 3,47,63,49 25,24,00 2,51,44,20 15,07,32 26,56,73 29,31,24 2,02,01.79 19,42,65 1,26,16,42 6,62,13,54 87,83,82 5,74,29,72 5,69,76 4,89,84,16
Goodwill, net of Capital Reserve, arising at the time of in the Fixed Assets Schedule. The following amounts have been adjusted in the Profit in Rs.5,61.45 Lacs being the share of Pidilite Industries (India) Ltd. for all previous years up to 31.03.2003. ii) Rs.45.97 lacs being the share of loss of Vinyl Chemic Carrying amount of investment in Vinyl Chemicals (Inc (2) above. Additional information pursuant to the provisions of 1956: BALANCE SHEET ABSTRACT AND COMICA Registration Details State Code Balance Sheet Date I. Capital Raised during the year Public Issue Rights Issue Bonus Issue Private Placement / On Amalgamation II. Position of Mobilisation and Deployment of Funds Total Liabilities Total Assets Sources of Funds Paid-up Capital Reserves and Surplus Secured Loans Unsecured Loans Deferred Tax Liability (Net) Application of Funds Net Fixed Assets Investments Net Current Assets V. Performance of Company Turnover Less: Excise duty Net Turnover Other Income Total Expenditure Profit Before Tax	and Loss account: Ltd. in Undistributed Profit/Loss of als (India) Ltd. for the current year. Ltd. in Schedule 6 has been adjust of Part IV of Schedule VI to the Company'S GENERAL BUSINE 2003-04 14336 11 31.3.2004 (Rs. in Lacs) Nil Nil Nil Nil Nil 11 4,01,17.38 4,01,17.38 25,24.00 2,89,61.41 19,63.50 36,59.54 30,08.93 2,18,41.71 19,14.82 1,62,61.02 7,55,77.30 1,01,94.67 6,53,82.63 8,96.88 5,71,20.70 91,58.81	Vinyl Chemicals sted for items (1) ar panies Act, 2SS PROFILE 2002-03 14336 11 31.3.2003 (Rs. in Lacs) Niil Niil 3.47,63.49 25,24.00 2,51,44.20 15,07.32 26,56.73 29,31.24 2,02,01.79 19,42.65 1,26,16.42 6,62,13.54 87,83.82 5,74,29.72 5,69.76 4,89,84.16 90,15.32
Goodwill, net of Capital Reserve, arising at the time of in the Fixed Assets Schedule. The following amounts have been adjusted in the Profit i) Rs.5.61.45 Lacs being the share of Pidilite Industries (India) Ltd. for all previous years up to 31.03.2003. ii) Rs.45.97 lacs being the share of loss of Vinyl Chemic Carrying amount of investment in Vinyl Chemicals (Inc (2) above. Sadditional information pursuant to the provisions or 1956: SALANCE SHEET ABSTRACT AND COMICA COMI	and Loss account: Ltd. in Undistributed Profit/Loss of als (India) Ltd. for the current year. lia) Ltd. in Schedule 6 has been adjus of Part IV of Schedule VI to the Company'S GENERAL BUSINE 2003-04 14336 11 31.3.2004 (Rs. in Lacs) Nil Nil Nil Nil Nil 11 4,01,17.38 4,01,17.38 4,01,17.38 25,24.00 2,89,61.41 19,63.50 36,59.54 30,08.93 2,18,41.71 19,14.82 1,62,61.02 7,55,77.30 1,01,94.67 6,53,82.63 8,96.88 5,71,20.70	Vinyl Chemicals ited for items (1) ar panies Act, SSS PROFILE 2002-03 11336 11 31.3.2003 (Rs. in Lacs) Niil Niil 3.47,63.49 3.47,63.49 25,24.400 2,51,44.20 15,07.32 26,56.73 29,31.24 2,02,01.79 19,42.65 1,26,16.42 6,62,13.54 87,83.82 5,74,29.72 5,69,76 4,89,84.16
. Goodwill, net of Capital Reserve, arising at the time of a in the Fixed Assets Schedule. The following amounts have been adjusted in the Profit in Res.56.1.45 Lacs being the share of Pidilite Industries (India) Ltd. for all previous years up to 31.03.2003. ii) Rs.45.97 lacs being the share of loss of Vinyl Chemic Carrying amount of investment in Vinyl Chemicals (Inc (2) above. Salance Sheet Date Industries of Pidilite Industries (Inc (2) above. Registration Details State Code Balance Sheet Date I. Capital Raised during the year Public Issue Rights Issue Bonus Issue Private Placement / On Amalgamation II. Position of Mobilisation and Deployment of Funds Total Liabilities Total Assets Sources of Funds Paid-up Capital Reserves and Surplus Secured Loans Unsecured Loans Unsecured Loans Deferred Tax Liability (Net) Application of Funds Net Fixed Assets Investments Net Current Assets V. Performance of Company Turnover Less: Excise duty Net Turnover Chem Tax Liabioner Total Expenditure Profit Before Tax	and Loss account: Ltd. in Undistributed Profit/Loss of als (India) Ltd. for the current year. Ltd. in Schedule 6 has been adjust of Part IV of Schedule VI to the Company'S GENERAL BUSINE 2003-04 14336 11 31.3.2004 (Rs. in Lacs) Nil Nil Nil Nil Nil 11 4,01,17.38 4,01,17.38 25,24.00 2,89,61.41 19,63.50 36,59.54 30,08.93 2,18,41.71 19,14.82 1,62,61.02 7,55,77.30 1,01,94.67 6,53,82.63 8,96.88 5,71,20.70 91,58.81	Vinyl Chemicals sted for items (1) ar panies Act, 2SS PROFILE 2002-03 14336 11 31.3.2003 (Rs. in Lacs) Niil Niil 3.47,63.49 25,24.00 2,51,44.20 15,07.32 26,56.73 29,31.24 2,02,01.79 19,42.65 1,26,16.42 6,62,13.54 87,83.82 5,74,29.72 5,69.76 4,89,84.16 90,15.32

V. Generic Names of three Princ Item Code No. (ITC Code)	ipal Products / Se Product Descrip		Lompany (as per mo	netary term	5)
3506	ADHESIVES				
3905 + 3906	SYNTHETIC RE	SINS			
3204	ORGANIC PIGM PIGMENTS	IENTS AND P	REPARATIONS BASI	ED ON ORG.	ANIC
16. Figures in bracket indicate pre		os.			
17. Previous year's figures have be	, ,		rever necessary.		
,	0 1	res to Schedul	,		
	_		FOR AND ON	N BEHALF C	F THE BOARD
					B.K. PAREKH Chairman
					S.K. PAREKH
					Vice Chairman
		P.C. PAT Sr. Vice P	EL President & Secretary		M.B. PAREKH naging Director
			,		0 0
CASH FLOW STATEM	ENT FOR TH	E YEAR I	ENDED 31 ST M	ARCH, 2	2004
					(Rs. in Lacs)
A)CACH ELOW EDOM ODED AT	INC ACTIVITIES		2003-04		2002-03
A)CASH FLOW FROM OPERAT. Net Profit before taxation	ING ACTIVITIES		91,58.81		90,15.32
Adjustments for Depreciation		25,50.22	91,38.81	22,53.01	90,13.32
Adjustments for Diminution in	value of Investme			18.89	
Interest paid		1,84.65		3,01.90	
Dividend received		(24.64)		(10.67)	
Interest received		(74.69)		(11.61)	
Amortisation of VRS compensa	tion	24.30		-	
(Profit) /Loss on Sale of Assets		15.20		30.61	
(Profit) / Loss on Sale of Investr		(6.82)		(5.81)	
Provision for Diminution in val- Investments written back	ue of	(10.91)		-	
Bad debts w/off and provision	for doubtful debts	37.79		62.38	
			26,96.30		26,38.70
Operating Profit before Workin	g Capital changes		1,18,55.11		1,16,54.02
Working Capital changes					
Inventories		(18,77.30)		(6,68.60)	
Debtors		(15,53.67)		(12,81.44) 1,27.04	
Loans and Advances, etc. Current Liabilitiess		(68.79) (1,05.01)		(6,19.77)	
Current Liabilitiess		(1,03.01)	(36,04.77)	(0,19.77)	(24,42.77)
Cash generated from operation	s		82,50.34		92,11.25
Interest received		74.69	.,.	11.61	,
Interest paid		(1,84.65)		(3,02.97)	
VRS compensation paid		(1,21.50)		-	
Income Tax paid (Net)		(31,19.94)		(31,98.73)	
			(33,51.40)		(34,90.09)
Net Cash flow from Operating			48,98.94		57,21.16
B) CASH FLOW FROM INVESTI	ING ACTIVITIES	(40.00.00)		(20.42.50)	
Purchase of Fixed Assets Sale of Fixed Assets		(42,20.39) 15.06		(39,13.50) 51.39	
Purchase of Investments		(78,28.38)		(34,59.33)	
Sale of Investments		78,26.77		34,74.29	
Dividend received		24.64		10.67	
Net Cash flow from Investing a	ctivities		(41,82.30)		(38,36.48)
			7,16.64		18,84.68
C)CASH FLOW FROM FINANCE					
Repayment of long term borrov	_	4,35.30		5,59.44	
Short term Borrowings - Comm	ercial Paper	20,00.00		(20,00.00)	
Short term Borrowings - Bank Dividend paid (Incl Dividend T	"av	4,56.18		(1,77.68)	
where applicable)	.dx	(21,35.54)		(17,64.77)	
Short Term Borrowing - Foreign	Currency Loan	(14,32.50)		14,32.50	
Net Cash Flow from Financing	activities		(6,76.56)		(19,50.51)
Net Increase in Cash and Cash	-		40.08		(65.83)
Cash and Cash Equivalents as		7,10.79		7,76.62	
Cash and Cash Equivalents as	at 31.3.2004	7,50.87	40.00	7,10.79	(6E 92)
			40.08		(65.83)
AS PER OUR REPORT OF EVEN	DATE		FOR AND ON	BEHALF O	F THE BOARD
For HARIBHAKTI & CO. Chartered Accountants					B.K. PAREKH Chairman
CHETAN DESAI					S.K. PAREKH
Partner					Vice Chairman
Mumbai Date: 22 nd May, 2004		P.C. PAT Sr. Vice F	EL President & Secretary		M.B. PAREKH naging Director
		OI. VICCI	a occiently	ivid	



FEVICOL COMPANY LIMITED 24TH ANNUAL REPORT



FEVICOL COMPANY LIMITED

DIRECTORS: BK PAREKH Chairman D.A. KOTHARI & CO. AUDITORS:

> S.K. PAREKH N.K. PAREKH M.B. PAREKH

SECRETARY: P.C. PATEL REGISTERED OFFICE: 7th floor, Regent Chambers

> Jamnalal Bajaj Marg, 208, Nariman Point Mumbai-400 021

Directors' Report

To:

The Shareholders:

Your Directors present their Twenty Fourth Annual Report together with Audited Statements of Accounts for the year ended 31st March, 2004.

Financial Results:	Rs.
Profit Before Tax	7,323
Less: Provision for Taxation	2,627
Profit for the Year	4,696
Add: Excess Provision of Income Tax for earlier Year	15
Add: Profit brought forward from Previous Year	9,095
Balance carried to Balance Sheet	13,806

Dividend :

With a view to conserve the resources of the Company, your Directors do not recommend any dividend for the year.

New Units:

During the year, Company had initiated steps to set up new units in Himachal Pradesh for manufacture of Adhesives and Binders, which are now being implemented by M/s. Pidilite Industries Ltd., the holding company

Director's Responsibility Statement:

- i) that in the preparation of the annual accounts, the applicable accounting standards have been followed;
- ii) that the Directors have selected such accounting policies and applied them consistently and made judgements and estimates that are reasonable and prudent so as to give a true and fair view of the state of affairs of the Company at the end of the financial year ended 31" March, 2004 and of the profit of the Company for that year;
- iii) that the Directors have taken proper and sufficient care for the maintenance of adequate accounting records in accordance with the provisions of the Companies Act, 1956 for safeguarding the assets of the Company and for preventing and detecting fraud and other irregularities;
- iv) that the Directors have prepared the annual accounts on a going concern basis.

Particulars of Employees:

There is no employee in respect of whom information u/s 217 (2A) of the Companies Act, 1956 is required to be given.

Directors:

In accordance with the Articles of Association of the Company, Shri N.K. Parekh, a Director of the Company retires by rotation and being eligible offers himself for re-appointment.

Messrs. D. A. Kothari & Co., Chartered Accountants, Mumbai are due for retirement at the forthcoming Annual General Meeting. You are requested to appoint Auditors from conclusion of this Annual General Meeting till the conclusion of the next Annual General Meeting and to fix their remuneration.

FOR AND ON BEHALF OF THE BOARD

B.K. PAREKH

Chairman

Mumbai

Date: 18th May, 2004

Auditors' Report

To:

The Shareholders

of FEVICOL COMPANY LIMITED

We have audited the attached Balance Sheet of FEVICOL COMPANY LIMITED as at 31st March, 2004 and the Profit & Loss Account of the Company for the year ended on that date, annexed thereto. These financial statements are the responsibility of the Company's management. Our responsibility is to express an opinion on these financial statements based on our audit.

We conducted our audit in accordance with auditing standards generally accepted in India. Those standards require that we plan and perform the audit to obtain reasonable assurance about whether the financial statements are free of material misstatement. An audit includes examining, on a test basis, evidence supporting the amounts and disclosures in the financial statements. An audit also includes assessing the accounting principles used and significant estimates made by management, as well as evaluating the overall financial statement presentation. We believe that our audit provides a reasonable basis for our opinion.

We further report as follows:

- We have obtained all the information and explanations, which to the best of our knowledge and belief, were necessary for the purposes of our audit.
- In our opinion, proper Books of Accounts as required by law, have been kept by the company so far as appears from our examination of the books.
- The Balance Sheet and Profit and Loss Account dealt with by this report are in agreement with the Books of

- In our opinion, Profit and Loss Account and Balance Sheet comply with the Accounting Standards referred to in subsection (3C) of Section 211 of the Companies Act, 1956.
- As per the information and explanations given to us, none of the directors of the company is disqualified from being appointed as a director under clause (g) of sub-section (1) of Section 274 of the Companies Act, 1956.
- In our opinion and to the best of our information and according to the explanations given to us, the said accounts, subject to the notes thereon give the information required by the Companies Act, 1956 in the manner so required and give a true and fair view.
 - In the case of the Balance Sheet, of the state of affairs of the Company as at 31st March, 2004 AND
- In the case of the Profit & Loss Account, of the Profit for the year ended on that date.
- As required by the Companies (Auditor's Report) Order 2003, issued by the Central Government of India in terms of sub-section (4A) of section 227 of the Companies Act, 1956 we further give below a statement on the matters specified in paragraphs 4 and 5 of the said Order.
- The Company has no fixed assets and hence maintaining particulars of such assets and physical verification of the same does not arise.
- Company has taken interest free loan from it's holding company. Maximum amount involved during the year was Rs. 242.00 Lacs and the year ended balance is Rs. 64.10 Lacs. The Company has not given any
- In our opinion other terms and conditions on which loan has been taken are not *prima facie*, prejudicial to interest of the company.
- There is no stipulation about repayment of the principal amount to holding company.
- There is no overdue amount of loan taken from Holding Company.
- In our opinion and according to the information given to us, the Company has not accepted any deposit from the public.
- 4. The Company has no formal internal audit system
- The company is regular in depositing with appropriate authorities undisputed statutory dues Income-tax and other material statutory dues applicable to it.
 - According to the information and explanations given to us, no undisputed amounts are payable in respect of income tax as at 31° March, 2004 for a period of more than six months from the date they became payable and other material statutory dues applicable to it.
- According to the information and explanation given to us, there are no dues of income tax, which have not been deposited on account of any dispute.
- The Company does not have accumulated losses as at the end of the year. The company has not incurred cash losses during the financial year covered by our audit, or in the immediately preceding financial year.
- In our opinion and according to the information and explanations given to us, the company has not defaulted in repayment of dues to banks.
- The company has not granted loans and advances on the basis of security by way of pledge of shares, debentures and other securities.
- In our opinion, the company is not a chit fund or a nidhi/mutual benefit fund/society. Therefore, the Provisions of clause 4(xiii) of the Companies (Auditor's Report) Order, 2003 are not applicable to the Company.
- 10. In our opinion, the Company is not dealing in or trading in shares, securities, debentures and other investments.

 Accordingly the provisions of clause 4(xiv) of the Companies (Auditor's Report) Order, 2003 are not applicable to the company.
- 11. In our opinion and according to the information and explanations given to us,, the company has not given guarantees for loans taken by others from bank or financial institutions.
- 12. The company has not raised any term loans.
- 13. According to the information and explanations given to us and on an overall examination of the balance sheet of the company, we report that the no funds raised on short-term basis have been used for long term investment and vice versa.
- 14. The company has not made preferential allotment of shares to parties and companies covered in the register maintained under section 301 of the Act and therefore the question of the price at which shares have been issued being prejudicial to the interest of the company does not arise.
- 15. The company has not issued debentures and therefore the question of creation of security in respect of debentures does not arise.
- 16. The Company has not raised monies by public issues during the year and therefore the question of disclosure and verification of end use of such monies does not arise.
- 17. According to the information and explanations given to us, no fraud on or by the company has been noticed or reported during the course of our audit.
- 18. In our opinion and according to the information and explanation given to us the following clauses of the said order are not applicable to the company.
- 1. Physical verification and valuation of stocks. (clauses ii)
- Internal control procedure for the purchase of stores, raw materials, plant and machinery, equipment and other assets. (clause iv) 2.
- Purchases and sales transactions aggregating to Rs. 500000 in value or more for each party as mentioned u/s 301. (clause v)
- 4. Maintenance of cost records under section 209(1)(d) of the Companies Act, 1956. (clause viii)

FOR D.A. KOTHARI & CO.

Chartered Accountants D.A. KOTHARI

Mumbai

Date: 18th May, 2004

Membership No. 6301



FEVICOL COMPANY LIMITED

10,00,000 Unclassified Shares of Rs.10 each Issued, Subscribed and Paid up 50,000 Equity Shares of Rs.10 each fully Paid up (Pidilite Industries Limited, the holding company holds all shares in its name/through nominees) RESERVES AND SURPLUS Profit and Loss Account UNSECURED LOANS Interest Free Loan From Holding Company TOTAL ASSETS CAPITAL WORK IN PROGRESS	60,10,739 17,785	5,00,00,000 5,00,000 13,806 64,10,000 69,23,806	4,00,00,0 1,00,00,0 5,00,00,0 5,00,00,0 9,0
SHARE CAPITAL: Authorised: 40,00,000 Equity Shares of Rs.10 each 4,01,00,000 Unclassified Shares of Rs.10 each 1,000,000 Unclassified Shares of Rs.10 each 1,000,000 Equity Shares of Rs.10 each fully Paid up 50,000 Equity Shares of Rs.10 each fully Paid up (Pidilite Industries Limited, the holding company holds all shares in its name/through nominees) RESERVES AND SURPLUS Profit and Loss Account UNSECURED LOANS Interest Free Loan From Holding Company TOTAL ASSETS CAPITAL WORK IN PROGRESS Advance towards Purchase of Land Preoperative Expenses INVESTMENT Nil (19,748.458) Growth Plan Units of Rs. 10 each of Grindlays S.S. Income Fund (Net Asset Value Rs.Nil (Previous Year Rs.2,37,461.38)) CURRENT ASSETS, LOANS & ADVANCES	60,10,739	5,00,000 13,806 64,10,000 69,23,806	5,00,00,0 5,00,00,0 9,0
Authorised: 40,00,000 Equity Shares of Rs.10 each 41,000,000 Unclassified Shares of Rs.10 each 11,000,000 Unclassified Shares of Rs.10 each 12,000 Equity Shares of Rs.10 each 13,000 Equity Shares of Rs.10 each fully Paid up 14,000 Equity Shares of Rs.10 each fully Paid up 15,000 Equity Shares of Rs.10 each fully Paid up 16,000 Equity Shares of Rs.10 each fully Paid up 16,000 Equity Shares of Rs.10 each fully Paid up 17,000 Equity Shares of Rs.10 each fully Paid up 18,000 Equity Shares of Rs.10 each of Grindlays S.S. Income Fund 18,000 Equity Shares of Rs.10 each of Grindlays S.S. Income Fund 18,000 Equity Shares of Rs.10 each of Grindlays S.S. Income Fund 18,000 Equity Shares of Rs.10 each of Grindlays S.S. Income Fund 18,000 Equity Shares of Rs.10 each of Grindlays S.S. Income Fund 18,000 Equity Shares of Rs.10 each of Grindlays S.S. Income Fund 18,000 Equity Shares of Rs.10 each of Grindlays S.S. Income Fund 18,000 Equity Shares of Rs.10 each of Grindlays S.S. Income Fund 18,000 Equity Shares of Rs.10 each of Grindlays S.S. Income Fund 18,000 Equity Shares of Rs.10 each of Grindlays S.S. Income Fund 18,000 Equity Shares of Rs.10 each of Grindlays S.S. Income Fund 18,000 Equity Shares of Rs.10 each of Grindlays S.S. Income Fund 18,000 Equity Shares of Rs.10 each of Grindlays S.S. Income Fund 18,000 Equity Shares of Rs.10 each of Grindlays S.S. Income Fund 18,000 Equity Shares of Rs.10 each of Grindlays S.S. Income Fund 18,000 Equity Shares of Rs.10 each of Equity Shares of Equity Shares of Rs.10 each of Equity Shares of Equit	60,10,739	5,00,000 13,806 64,10,000 69,23,806	5,00,00,0 5,00,00,0 9,0
40,00,000 Equity Shares of Rs.10 each 4,00,000 Unclassified Shares of Rs.10 each 1,00,000 Unclassified Shares of Rs.10 each 1,00,000 Unclassified Shares of Rs.10 each 1,00,000 Equity Shares of Rs.10 each fully Paid up (Pidilite Industries Limited, the holding company holds all shares in its name/through nominees) RESERVES AND SURPLUS Profit and Loss Account UNSECURED LOANS Interest Free Loan From Holding Company TOTAL ASSETS CAPITAL WORK IN PROGRESS Advance towards Purchase of Land Preoperative Expenses INVESTMENT Nil (19,748.458) Growth Plan Units of Rs. 10 each of Grindlays S.S. Income Fund (Net Asset Value Rs.Nil (Previous Year Rs.2,37,461.38)) CURRENT ASSETS, LOANS & ADVANCES	60,10,739	5,00,000 13,806 64,10,000 69,23,806	5,00,00,0 5,00,00,0 9,0
Issued, Subscribed and Paid up 50,000 Equity Shares of Rs.10 each fully Paid up (Pidilite Industries Limited, the holding company holds all shares in its name/through nominees) RESERVES AND SURPLUS Profit and Loss Account UNSECURED LOANS Interest Free Loan From Holding Company TOTAL ASSETS CAPITAL WORK IN PROGRESS Advance towards Purchase of Land Preoperative Expenses INVESTMENT Nil (19,748.458) Growth Plan Units of Rs. 10 each of Grindlays S.S. Income Fund (Net Asset Value Rs.Nil (Previous Year Rs.2,37,461.38)) CURRENT ASSETS, LOANS & ADVANCES	60,10,739	5,00,000 13,806 64,10,000 69,23,806	5,00,00,0 5,00,00,0 9,0
Issued, Subscribed and Paid up 50,000 Equity Shares of Rs.10 each fully Paid up (Pidilite Industries Limited, the holding company holds all shares in its name/through nominees) RESERVES AND SURPLUS Profit and Loss Account UNSECURED LOANS Interest Free Loan From Holding Company TOTAL ASSETS CAPITAL WORK IN PROGRESS Advance towards Purchase of Land Preoperative Expenses INVESTMENT Nil (19,748.458) Growth Plan Units of Rs. 10 each of Grindlays S.S. Income Fund (Net Asset Value Rs.Nil (Previous Year Rs.2,37,461.38)) CURRENT ASSETS, LOANS & ADVANCES	60,10,739	5,00,000 13,806 64,10,000 69,23,806	5,00,00,0 5,00,0
50,000 Equity Shares of Rs.10 each fully Paid up (Pidlite Industries Limited, the holding company holds all shares in its name/through nominees) RESERVES AND SURPLUS Profit and Loss Account UNSECURED LOANS Interest Free Loan From Holding Company TOTAL ASSETS CAPITAL WORK IN PROGRESS Advance towards Purchase of Land Preoperative Expenses INVESTMENT Nil (19,748.458) Growth Plan Units of Rs. 10 each of Grindlays S.S. Income Fund (Net Asset Value Rs.Nil (Previous Year Rs.2,37,461.38)) CURRENT ASSETS, LOANS & ADVANCES		5,00,000 13,806 64,10,000 69,23,806	5,00,0 9,0
50,000 Equity Shares of Rs.10 each fully Paid up (Pidilite Industries Limited, the holding company holds all shares in its name/through nominees) RESERVES AND SURPLUS Profit and Loss Account UNSECURED LOANS Interest Free Loan From Holding Company TOTAL ASSETS CAPITAL WORK IN PROGRESS Advance towards Purchase of Land Preoperative Expenses INVESTMENT Nil (19,748.458) Growth Plan Units of Rs. 10 each of Grindlays S.S. Income Fund [Net Asset Value Rs.Nil (Previous Year Rs.2,37,461.38)) CURRENT ASSETS, LOANS & ADVANCES		13,806 64,10,000 69,23,806	9,0
(Pidilite Industries Limited, the holding company holds all shares in its name/through nominees) RESERVES AND SURPLUS Profit and Loss Account UNSECURED LOANS Interest Free Loan From Holding Company TOTAL ASSETS CAPITAL WORK IN PROGRESS Advance towards Purchase of Land Preoperative Expenses INVESTMENT Nil (19,748.458) Growth Plan Units of Rs. 10 each of Grindlays S.S. Income Fund (Net Asset Value Rs.Nil (Previous Year Rs.2,37,461.38)) CURRENT ASSETS, LOANS & ADVANCES		13,806 64,10,000 69,23,806	9,0
RESERVES AND SURPLUS Profit and Loss Account UNSECURED LOANS Interest Free Loan From Holding Company TOTAL ASSETS CAPITAL WORK IN PROGRESS Advance towards Purchase of Land Preoperative Expenses INVESTMENT Nil (19,748.458) Growth Plan Units of Rs. 10 each of Grindlays S.S. Income Fund [Net Asset Value Rs.Nil (Previous Year Rs.2,37,461.38)] CURRENT ASSETS, LOANS & ADVANCES		64,10,000 69,23,806	
Profit and Loss Account UNSECURED LOANS Interest Free Loan From Holding Company TOTAL ASSETS CAPITAL WORK IN PROGRESS Advance towards Purchase of Land Preoperative Expenses INVESTMENT Nil (19,748.458) Growth Plan Units of Rs. 10 each of Grindlays S.S. Income Fund (Net Asset Value Rs.Nil (Previous Year Rs.2,37,461.38)) CURRENT ASSETS, LOANS & ADVANCES		64,10,000 69,23,806	
UNSECURED LOANS Interest Free Loan From Holding Company TOTAL ASSETS CAPITAL WORK IN PROGRESS Advance towards Purchase of Land Preoperative Expenses INVESTMENT Nil (19,748.458) Growth Plan Units of Rs. 10 each of Grindlays S.S. Income Fund [Net Asset Value Rs.Nil (Previous Year Rs.2,37,461.38)] CURRENT ASSETS, LOANS & ADVANCES		64,10,000 69,23,806	
Interest Free Loan From Holding Company TOTAL ASSETS CAPITAL WORK IN PROGRESS Advance towards Purchase of Land Preoperative Expenses INVESTMENT Nil (19,748.458) Growth Plan Units of Rs. 10 each of Grindlays S.S. Income Fund [Net Asset Value Rs.Nil (Previous Year Rs.2,37,461.38)] CURRENT ASSETS, LOANS & ADVANCES		69,23,806	5,09,0
TOTAL ASSETS CAPITAL WORK IN PROGRESS Advance towards Purchase of Land Preoperative Expenses INVESTMENT Nil (19,748.458) Growth Plan Units of Rs. 10 each of Grindlays S.S. Income Fund [Net Asset Value Rs.Nil (Previous Year Rs.2,37,461.38)] CURRENT ASSETS, LOANS & ADVANCES		69,23,806	5,09,0
A S S E T S CAPITAL WORK IN PROGRESS Advance towards Purchase of Land Preoperative Expenses INVESTMENT Nil (19,748.458) Growth Plan Units of Rs. 10 each of Grindlays S.S. Income Fund [Net Asset Value Rs.Nil (Previous Year Rs.2,37,461.38)] CURRENT ASSETS, LOANS & ADVANCES			5,09,0
CAPITAL WORK IN PROGRESS Advance towards Purchase of Land Preoperative Expenses INVESTMENT Nil (19,748.458) Growth Plan Units of Rs. 10 each of Grindlays S.S. Income Fund [Net Asset Value Rs.Nil (Previous Year Rs.2,37,461.38)] CURRENT ASSETS, LOANS & ADVANCES		60,28,524	
CAPITAL WORK IN PROGRESS Advance towards Purchase of Land Preoperative Expenses INVESTMENT Nil (19,748.458) Growth Plan Units of Rs. 10 each of Grindlays S.S. Income Fund [Net Asset Value Rs.Nil (Previous Year Rs.2,37,461.38)] CURRENT ASSETS, LOANS & ADVANCES		60,28,524	
Advance towards Purchase of Land Preoperative Expenses INVESTMENT Nil (19,748.458) Growth Plan Units of Rs. 10 each of Grindlays S.S. Income Fund [Net Asset Value Rs.Nil (Previous Year Rs.2,37,461.38)] CURRENT ASSETS, LOANS & ADVANCES		60,28,524	
Preoperative Expenses INVESTMENT Nil (19,748.458) Growth Plan Units of Rs. 10 each of Grindlays S.S. Income Fund [Net Asset Value Rs.Nil (Previous Year Rs.2,37,461.38)] CURRENT ASSETS, LOANS & ADVANCES		60,28,524	
INVESTMENT Nil (19,748.458) Growth Plan Units of Rs. 10 each of Grindlays S.S. Income Fund [Net Asset Value Rs.Nil (Previous Year Rs.2,37,461.38)] CURRENT ASSETS, LOANS & ADVANCES	17,785	60,28,524	
Nil (19,748.458) Growth Plan Units of Rs. 10 each of Grindlays S.S. Income Fund (Net Asset Value Rs.Nil (Previous Year Rs.2,37,461.38)) CURRENT ASSETS, LOANS & ADVANCES		60,28,524	
Nil (19,748.458) Growth Plan Units of Rs. 10 each of Grindlays S.S. Income Fund (Net Asset Value Rs.Nil (Previous Year Rs.2,37,461.38)) CURRENT ASSETS, LOANS & ADVANCES		_	
Grindlays S.S. Income Fund [Net Asset Value Rs.Nil (Previous Year Rs.2,37,461.38)] CURRENT ASSETS, LOANS & ADVANCES			2,36,0
{Net Asset Value Rs.Nil (Previous Year Rs.2,37,461.38)} CURRENT ASSETS, LOANS & ADVANCES			4,00,0
CURRENT ASSETS, LOANS & ADVANCES			
Cash and Bank Balances :			
Cash on hand	7,526		5
Balance in Current Account with a Scheduled Bank	6,36,293		10,4
-		6,43,819	11,0
B] LOANS AND ADVANCES (Unsecured, considered good)			
Advance payment of taxes	_		1,3
		6,43,819	12,3
Less: CURRENT LIABILITIES & PROVISIONS			
Current Liabilities:			
Other Liabilities	9,360		5
Provision for Taxation	2,627		2,1
		11,987	2,7
NET CURRENT ASSETS		6,31,832	9,6
MISCELLANEOUS EXPENDITURE (to the extent not written off or adjusted)		2 62 450	2.63.6
(to the extent not written off or adjusted)		2,63,450	2,63,4
TOTAL		69,23,806	5,09,0
Notes forming part of Accounts : Schedule 1			
AS PER OUR REPORT OF EVEN DATE	FOR AN	ID ON BEHALF (OF THE BOAI
For D.A. KOTHARI & CO.			B.K. PAREN Chairm
Chartered Accountants D.A. KOTHARI P.C.PATEL			S.K. PARE
Proprietor Secretary			Direc
Mumbai Date: 18th May, 2004			

PROFIT AND LOSS ACCOUNT FOR THE YEAR ENDED 31 ST MARCH,2004				
			CURRENT YEAR	PREVIOUS YEAR
			(Rupees)	(Rupees)
INCOME				
Profit on Sale of Investment			12,266	11,210
EXPENSES				
Profession Tax		2,550		2,600
Remuneration to Auditors:				
Audit Fees		540		575
Bank Charges		-		50
General Expenses		1,000		2,093
Printing & Stationery		853		-
Provision for Taxation		2,627		2,180
			7,570	7,498
Net Profit For the Year			4,696	3,712
Add/(Less): Excess / (Short) Provision of Income Tax for earlier year			15	(1,607)
Net Profit For the Year			4,711	2,105
Add: Profit brought forward from previous year			9,095	6,990
Balance carried to Balance Sheet			13,806	9,095
Notes forming part of Accounts : Schedule 1				
AS PER OUR REPORT OF EVEN DATE		FOR AN	ID ON BEHALF (OF THE BOARD
For D.A. KOTHARI & CO. Chartered Accountants				B.K. PAREKH Chairman
D.A. KOTHARI Proprietor	P.C. PATEL Secretary			S.K. PAREKH Director
Mumbai Date: 18th May, 2004				

Date: 10 Way, 2004					
SCHEDULE - 1					
NOTES ON PROFIT & LOSS ACCOUNT AND BALANCE SHEET AS AT 31 ST MARCH, 2004					
The Company follows the accrual system of accounting.					
There is no additional information pursuant to Part II of Schedule VI of the Companies Act, 1956.					
Additional information pursuant to the provisions of Par	rt IV of Schedule VI to the	Companies Act, 1956.			
Balance Sheet Abstract and Company's General Business	s Profile				
I. Registration Details :	2003-04	2002-03			
Registration No.	21508	21508			
Balance Sheet Date	31.03.2004	31.03.2003			
State Code	11	11			
II. Capital Raised during the year:	(Rs. in 000)	(Rs. in 000)			
Public Issue	Nil	Nil			
Right Issue	Nil	Nil			
Bonus Issue	Nil	Nil			
Private Placement	Nil	Nil			
III.Position of Mobilisation and Deploymen	t of Funds :				
Total Liabilities	6,924	509			
Total Assets	6,924	509			
Sources of Funds :					
Paid up Capital	500	500			
Reserves & Surplus	14	9			
Unsecured Loans	6,410	Nil			
Application of Funds :	-,				
Net Fixed Assets	6,029	Nil			
Investments	0	236			
Net Current Assets	632	10			
Misc.Expenses	263	263			
Accumulated Losses	Nil	Nil			
IV.Performance of Company :	1411	1411			
Turnover/Income	12	11			
Total Expenditure	5	5			
Profit before Tax	7	6			
Profit after Tax	5	4			
Earnings per share in Rs.	0.09	0.04			
Dividend Rate %	Nil	Nil			
V. Generic Names of Services of Company		INII			
(As per Monetary Terms)	•				
Item Code No. (ITC Code)	Not Applicable	Not Applicable			
	Not Applicable	Not Applicable			
Services rendered by Company	Investment Activity	Investment Activity			
The figures in the Profit & Loss Account and the Balance Sheet have been rounded off to the nearest rupee.					
AS PER OUR REPORT OF EVEN DATE	FOR AND ON BEHALF OF THE BOARD				
For D.A. KOTHARI & CO. Chartered Accountants		B.K. PAREKH Chairman			
D.A. KOTHARI Proprietor	P.C. PATEL Secretary	S.K. PAREKH Director			
Mumbai Date: 18 th May, 2004					